

P. O. BOX 2344-00900 KIAMBU

TENDER ADDENDUM

TENDER PUBLISHED ON 24th MAY 2024

The County Government of Kiambu, through the Department of Health Services invites eligible bidders to submit Sealed Bids for the proposed construction works during the Financial Year 2023/2024. However, the tender closing date has been extended to 7th June 2024 due to changes in the tender document, interested bidders are requested to download and bid using the revised standard tender documents.

S/N o	TENDER NUMBER	TENDER DESCRIPTION (TENDER NAME)	ELIGIBILITY	SECURITY	PRE-TENDER SITE VISIT. INTERESTED BIDDERS SHALL MEET AT THE RESPECTIVE SITES AS FOLLOWS.
		PROPOSED COMPLETION WORKS AT BIBIRIONI LEVEL IV HOSPITAL BLOCK	CITIZEN CONTRACT ORS	500,000	30 th MAY 2024 10.00-11.00 am
2	024	PROPOSES RENOVATION WORKS AND PERIMETER WALL AT KIHARA LEVEL IV HOSPITAL (PHASE 11)	CITIZEN CONTRACT ORS	200,000	31st MAY 2024 10.00-11.00 am

Tender conditions are contained in the standard tender document. The tender document shall be downloaded free of charge www.tenders.go.ke or www.kiambu.go.ke. Complete tender documents original and copy shall be Submitted Manually and deposited at a tender Box located outside Governor's boardroom at Kiambu Headquarters – Kiambu Town.

Tender closing date has been extended from 4th to 7th June 2024 at 10.00 am. Tenders will be opened immediately thereafter in the presence of bidders or their representatives who may choose to attend.

DR. PATRICK N. NYAGA CHIEF OFFICER- HEALTH SERVICES

TENDER DOCUMENTS FOR PROCUREMENT OF WORKS (BUILDING AND ASSOCIATED CIVIL ENGINEERING WORKS)

THE COUNTY GOVERNMENT OF KIAMBU

DEPARTMENT OF HEALTH SERVICES

P.O BOX 2344-00900 KIAMBU, KENYA

EMAIL; www@kiambu.go.ke

TENDER NAME; PROPOSED COMPLETION WORKS AT BIBIRIONI LEVEL IV HOSPITAL BLOCK.

TENDER NUMBER NO: CGK/CHS/T/62/2023/2024

CITIZEN CONTRACTOR

PUBLISHED ON- 24^{th} MAY 2024 CLOSING DATE- 4^{TH} JUNE 2024 AT 10.00 AM

INVITATION TO TENDER

PROCURING ENTITY: COUNTY GOVERNMENT OF KIAMBU, DEPARTMENT OF HEALTH SERVIC.

- 1. The County Government of Kiambu, Department of Health Services invites sealed tenders for the **PROPOSED COMPLETION WORKS AT BIBIRIONI LEVEL IV HOSPITAL BLOCK.**
- 2. Tendering will be conducted under open competitive method (National/International) [Select one] using a standardized tender document. Tendering is open to **Citizen Contractors.**

Incase this tender is subject to Multiple contracts/lots, insert "Tenderers will be allowed to tender for one or more Lots". Not applicable.

- 3. Qualified and interested tenderers may obtain further information and inspect the Tender Documents during office hours 9.00am to 5.00pm at the address given below.
- 4. A complete set of tender documents may be purchased or obtained by interested tenders upon payment of a non- refundable fees of (<u>Amount in Kenya shillings</u>) in cash or Banker's Cheque and payable to the address given below. Tender documents may be obtained electronically from the Website(s)<u>www.kiambu.go.ke</u> and supplier portal <u>www.tenders.go.ke</u>. Tender documents obtained electronically will be free of charge.

 Tender documents may be viewed and downloaded for free from the website <u>www.tenders.go.ke</u>Tenderers who download the tender document must forward their particulars immediately to (<u>tenders@kiambu.go.ke</u> to facilitate any further clarification or addendum
- 5. Tenders shall be quoted be in Kenya Shillings and shall include all taxes. Tenders shall remain valid for 91 days from the date of opening of tenders.
- 6. All Tenders must be accompanied by a "Tender-Securing Declaration, of [KSHS 500,000
- 7. The Tenderer shall chronologically serialize all pages of the tender documents submitted.
- 8. Completed tenders must be delivered to the address below on or before 4th June 2024 at 10.00 am. Electronic Tenders will not be permitted.
- 9. Tenders will be opened immediately after the deadline date and time specified above or any dead line date and times pecified later. Tenders will be publicly opened in the presence of the Tenderers' designated representatives who choose to attend at the address below.
- 10. Late tenders will be rejected.
- 11. The addresses referred to above are

A. Address for obtaining further information and for purchasing tender documents

Name of Procuring Entity: County Government of Kiambu

Physical Address: Supply Chain Management Office at Red Nova Offices Block B, 2nd Floor, Room B-03

Postal Address: P. O. Box 2344-00900 Kiambu **Contact Person**al. Director, Supply Chain Management.

Email: ddscm@kiambu.go.ke or tenders@kiambu.go.ke

B.	Address	for	Submission	of Tenders.

- 1) County Government of Kiambu
- 2) P.o Box 2344-877000 Kiambu
- 3) GOVERNOR'S RECEIPTION, KIAMBU HEADQUARTER- KIAMBU TOWN

C. Address for Opening of Tenders.

- 1) County Government of Kiambu, Department of Health Services
- 2) GOVERNOR'S RECEIPTION, KIAMBU HEADQUARTER- KIAMBU TOWN

Name Department of Health Services
(Official of the Procuring Entity issuing the invitation)
Designation Director, Supply chain Management_
2 to gravion 2 notices, supply than name general
Signature
Data



SECTION I - INSTRUCTIONS TO TENDERERS

A GENERAL PROVISIONS

1.0 Scope of tender

1.1 The Procuring Entity as defined in the Appendix to Conditions of Contract invites tenders for Works Contract as described in the tender documents. The name, identification, and number of lots (contracts) of this Tender Document are specified in the TDS.

1.2 Throughout this tendering document:

- a) The term "inwriting" means communicated in written form (e.g. by mail, e-mail, fax, including if specified in the TDS, distributed or received through the electronic-procurement system used by the Procuring Entity) with proof of receipt;
- b) if the context so requires, "singular" means "plural" and vice versa;
- c) "Day" means calendar day, unless otherwise specified as "Business Day". A Business Day is any day that is an official working day of the Procuring Entity. It excludes official public holidays.

20 Fraud and corruption

- 21 The Procuring Entity requires compliance with the provisions of the Public Procurement and Asset Disposal Act, 2015, Section 62 "Declaration not to engage in corruption". The tender submitted by a person shall include a declaration that the person shall not engage in any corrupt or fraudulent practice and a declaration that the person or his or her sub-contractors are not debarred from participating in public procurement proceedings.
- The Procuring Entity requires compliance with the provisions of the Competition Act 2010, regarding <u>collusive</u> <u>practices</u> in contracting. Any tenderer found to have engaged in collusive conduct shall be disqualified and criminal and/or civil sanctions may be imposed. To this effect, Tenders shall be required to complete and sign the "Certificate of Independent Tender Determination" annexed to the Form of Tender.
- Tenderers shall permit and shall cause their agents (whether declared or not), subcontractors, sub-consultants, service providers, suppliers, and their personnel, to permit the Procuring Entity to inspect all accounts, records and other documents relating to any initial selection process, pre-qualification process, tender submission, proposal submission, and contract performance (in the case of award), and to have them audited by auditors appointed by the Procuring Entity.
- 24 Unfair Competitive Advantage Fairness and transparency in the tender process require that the firms or their Affiliates competing for a specific assignment do not derive a competitive advantage from having provided consulting services related to this tender. To that end, the Procuring Entity shall indicate in the Data Sheet and make available to all the firms together with this tender document all in formation that would in that respect give such firm any unfair competitive advantage over competing firms.

3.0 Eligible tenderers

- A Tenderer may be a firm that is a private entity, a state-owned enterprise or institution subject to ITT 3.8, or an individual or any combination of such entities in the form of a joint venture (JV) under an existing agree mentor with the intent to enter in to such an agreement supported by a letter of intent. In the case of a joint venture, all members shall be jointly and severally liable for the execution of the entire Contract in accordance with the Contract terms. The JV shall nominate a Representative who shall have the authority to conduct all business for and on behalf of any and all the members of the JV during the tendering process and, in the event the JV is awarded the Contract, during contract execution. Members of a joint venture may not also make an individual tender, be a subcontractor in a separate tender or be part of another joint venture for the purposes of the same Tender. The maximum number of JV members shall be specified in the **TDS**.
- 32 Public Officers of the Procuring Entity, their Spouses, Child, Parent, Brothers or Sister. Child, Parent, Brother or Sister of a Spouse, their business associates or agents and firms/organizations in which they have a substantial or controlling interest shall not be eligible to tender or be awarded a contract. Public Officers are also not allowed to participate in any procurement proceedings.
- 33 A Tenderer shall not have a conflict of interest. Any tenderer found to have a conflict of interest shall be disqualified. A tenderer may be considered to have a conflict of interest for the purpose of this tendering process, if the tenderer:

- a) Directly or indirectly controls, is controlled by or is under common control with an other tenderer;
- b) Receives or has received any director indirect subsidy from another tenderer;
- c) Has the same legal representative as an other tenderer;
- d) Has a relationship with an other tenderer, directly or through common third parties, that puts it in a position to influence the tender of an other tenderer, or influence the decisions of the Procuring Entity regarding this tendering process;
- e) Any of its affiliates participated as a consultant in the preparation of the design or technical specifications of the goods or works that are the subject of the tender;
- f) Any of its affiliates has been hired (or is proposed to be hired) by the Procuring Entity as a consultant for Contract implementation;
- g) Would be providing goods, works, or non-consulting services resulting from or directly related to consulting services for the preparation or implementation of the contract specified in this Tender Document:
- h) Has a close business or personal relationship with senior management or professional staff of the Procuring Entity who has the ability to influence the bidding process and:
 - i) Are directly or indirectly involved in the preparation of the Tender document or specifications of the Contract, and/or the Tender evaluation process of such contract; or
 - ii) May be involved in the implementation or supervision of such Contract unless the conflicts temming from such relationship has been resolved in a manner acceptable to the Procuring Entity throughout the tendering process and execution of the Contract.
- 34 A tenderer shall not be involved in corrupt, coercive, obstructive or fraudulent practice. A tenderer that is proven to have been involved in any of these practices shall be automatically disqualified
- A Tenderer (either individually or as a JV member) shall not participate in more than one Tender, except for permitted alternative tenders. This includes participation as a subcontractor in other Tenders. Such participation shall result in the disqualification of all Tenders in which the firm is involved. Members of a joint venture may not also make an individual tender, be a sub-contractor in a separate tender or be part of another joint venture for the purposes of the same Tender. A firm that is not a tenderer or a JV member may participate as a subcontractor in more than one tender.
- A Tenderer may have the nationality of any country, subject to the restrictions pursuant to ITT3.9. ATenderer shall be deemed to have the nationality of a country if the Tenderer is constituted, incorporated or registered in and operates in conformity with the provisions of the laws of that country, as evidenced by its articles of incorporation (or equivalent documents of constitution or association) and its registration documents, as the case may be. This criterion also shall apply to the determination of the nationality of proposed sub-contractors or sub-consultants for any part of the Contract including related Services.
- 3.7 A Tenderer that has been debarred from participating in public procurement shall be ineligible to tender or be awarded a contract. The list of debarred firms and individuals is available from the website of PPRA www.ppra.go.ke.
- A Tenderer that is a state-owned enterprise or a public institution in Kenya may be eligible to tender and be awarded Contract(s) only if it is determined by the Procuring Entity to meet the following conditions, i.e. if it is:
 - i) A legal public entity of Government and/or public administration,
 - ii) financially autonomous and not receiving any significant subsidies or budget support from any public entity or Government, and;
 - (iii) operating under commercial law and vested with legal rights and liabilities similar to any commercial enterprisetoenableitcompetewithfirmsintheprivatesectoronanequalbasis.
- **39** Firms and individuals shall be ineligible if their countries of origin are:
 - (a) As a matter of law or official regulations, Kenya prohibits commercial relations with that country;
 - (b) byanactofcompliancewith a decision of the United Nations Security Council taken under Chapter VII of the Charterof the United Nations, Kenya prohibits any import of goods or contracting of works or services from that country, or any payments to any country, person, or entity in that country.

A tenderer shall provide such documentary evidence of eligibility satisfactory to the Procuring Entity, as the Procuring Entity shall reasonably request.

- **3.10** Foreign tenderers are required to source at least forty (40%) percent of their contract inputs (in supplies, local sub-contracts and labor) from citizen suppliers and contractors. To this end, a foreign tenderer shall provide in its tender documentary evidence that this requirement is met. Foreign tenderers not meeting this criterion will be automatically disqualified. Information required to enable the Procuring Entity determine if this condition is met shall be provided for this purpose in "SECTIONI II EVALUATION AND QUALIFICATION CRITERIA, Item 9".
- 3.11 Pursuant to the eligibility requirements of ITT 3.10, a tender is considered a foreign tenderer, If it is registered in Kenya and has less than 51 percent ownership by nationals of Kenya and if it does not subcontract to foreign firms or individuals more than 10 percent of the contract price, excluding provisional sums. JVs are considered as foreign tenderers if the individual member firms registered in Kenya have less 51 percent ownership by nationals of Kenya. The JV shall not subcontract to foreign firms more than 10 percent of the contract price, excluding provisional sums.
- 3.12 The National Construction Authority Act of Kenya requires that all local and foreign contractors be registered with the National Construction Authority and be issued with a Registration Certificate before they can undertake any construction works in Kenya. Registration shall not be a condition for tender, but it shall be a condition of contract award and signature. A selected tenderer shall be given opportunity to register before such award and signature of contract. Application for registration with National Construction Authority may be accessed from the website www.nca.go.ke.
- 3.13 The Competition Act of Kenya requires that firms wishing to tender as Joint Venture undertakings which may prevent, distort or lessen competition in provision of services are prohibited unless they are exempt in accordance with the provisions of Section 25 of the Competition Act, 2010. JVs will be required to seek for exemption from the Competition Authority. Exemption shall not be a condition for tender, but it shall be a condition of contract award and signature. A JV tenderer shall be given opportunity to seek such exemption as a condition of award and signature of contract. Application for exemption from the Competition Authority of Kenya may be accessed from the website www.cak.go.ke.
- 4.14 A kenyan tenderer shall be eligible to tender if it provides evidence of having fulfilled his/her tax obligations by producing valid tax compliance certificate or tax exemption certificate issued by the Kenya Revenue Authority.

40 Eligible goods, equipment, and services

- Goods, equipment and services to be supplied under the Contract may have their origin in any country that is not ineligible under ITT 3.9. At the Procuring Entity's request, Tenderers may be required to provide evidence of the origin of Goods, equipment and services.
- 42 Any goods, works and production processes with characteristics that have been declared by the relevant national environmental protection agency or by other competent authority as harmful to human beings and to the environment shall not be eligible for procurement.

5.0 Tenderer's responsibilities

- 5.1 The tenderer shall bear all costs associated with the preparation and submission of his/her tender, and the Procuring Entity will in no case be responsible or liable for those costs.
- 52 The tenderer, at the tenderer's own responsibility and risk, is encouraged to visit and examine and inspect the Site of the Works and its surroundings and obtain all information that may be necessary for preparing the tender and entering into a contract for construction of the Works. The costs of visiting the Site shall beat the tenderer's own expense.
- 53 The Tenderer and any of its personnel or agents will be granted permission by the Procuring Entity to enter upon its premises and lands for the purpose of such visit. The Tenderer shall indemnify the Procuring Entity again stall liability arising from death or personal injury, loss of or damage to property, and any other losses and expenses incurred as a result of the examination and inspection.

54 The tenderer shall provide in the Form of Tender and Qualification Information, a preliminary description of the proposed work method and schedule, including charts, as necessary or required.

B. <u>CONTENTS OF TENDER DOCUMENTS</u>

60 Sections of Tender Document

The tender document consists of Parts 1, 2, and 3, which includes all the sections specified below, and which should be read in conjunction with any Addenda issued in accordance with ITT 10.

PART 1: Tendering Procedures

Section I – Instructions to Tenderers Section II – Tender Data Sheet (TDS) Section III- Evaluation and Qualification Criteria Section IV – Tendering Forms

PART 2: Works' Requirements

Section V - Bills of Quantities Section VI - Specifications Section VII - Drawings

PART 3: Conditions of Contract and Contract Forms

Section VIII - General Conditions (GCC)

Section IX - Special Conditions of Contract

Section X- Contract Forms

- The Invitation to Tender Notice issued by the Procuring Entity is not part of the Contract documents. Unless obtained directly from the Procuring Entity, the Procuring Entity is not responsible for the completeness of the Tender document, responses to requests for clarification, the minutes of a pre-arranged site visit and those of the pre-Tender meeting (if any), or Addenda to the Tender document in accordance with ITT 10. Incase of any contradiction, documents obtained directly from the Procuring Entity shall prevail.
- 63 The Tenderer is expected to examine all instructions, forms, terms, and specifications in the Tender Document and to furnish with its Tender all information and documentation as is required by the Tender document.

7.0 Clarification of Tender Document, Site Visit, Pre-tender Meeting

- A Tenderer requiring any clarification of the Tender Document shall contact the Procuring Entity in writing at the Procuring Entity's address specified in the **TDS** or raise its enquiries during the pre-Tender meeting if provided for in accordance with ITT 7.2. The Procuring Entity will respond in writing to any request for clarification, provided that such request is received no later than the period specified in the **TDS** prior to the deadline for submission of tenders. The Procuring Entity shall forward copies of its response to all tenderers who have acquired the Tender documents in accordance with ITT 7.4, including a description of the inquiry but without identifying its source. If so specified in the **TDS**, the Procuring Entity shall also promptly publish its response at the web page identified in the **TDS**. Should the clarification result in changes to the essential elements of the Tender Documents, the Procuring Entity shall amend the Tender Documents following the procedure under ITT 8 and ITT 22.2.
- The Tenderer, at the Tenderer's own responsibility and risk, is encouraged to visit and examine and inspect the site(s) of the required contracts and obtain all information that may be necessary for preparing a tender. The costs of visiting the Site shall be at the Tenderer's own expense. The Procuring Entity shall specify in the **TDS** if a pre-arranged Site visit and or a pre-tender meeting will be held, when and where. The Tenderer's designated representative is invited to attend a pre-arranged site visit and a pre-tender meeting, as the case may be. The purpose of the site visit and the pre-tender meeting will be to clarify issues and to answer questions on any matter that may be raised at that stage.
- 73 The Tenderer is requested to submit any questions in writing, to reach the Procuring Entity not later than the period specified in the **TDS** before the meeting.
- 7.4 Minutes of a pre-arranged site visit and those of the pre-tender meeting, if applicable, including the text of the questions asked by Tenderers and the responses given, together with any responses prepared after the meeting.

will be transmitted promptly to all Tenderers who have acquired the Tender Documents. Minutes shall not identify the source of the questions asked.

The Procuring Entity shall also promptly publish anonymized (*no names*) Minutes of the pre-arranged site visit and those of the pre-tender meeting at the web page identified in the **TDS**. Any modification to the Tender Documents that may become necessary as a result of the pre-arranged site visit and those of the pre-tender meeting shall be made by the Procuring Entity exclusively through the issue of an Addendum pursuant to ITT 8 and not through the minutes of the pre-Tender meeting. Non-attendance at the pre-arranged site visit and the pre-tender meeting will not be a cause for disqualification of a Tenderer.

80 Amendment of Tender Documents

- At any time prior to the deadline for submission of Tenders, the Procuring Entity may amend the Tender Documents by issuing addenda.
- Any addendum issued shall be part of the Tender Documents and shall be communicated in writing to all who have obtained the Tender Documents from the Procuring Entity. The Procuring Entity shall also promptly publish the addendum on the Procuring Entity's website in accordance with ITT 7.5.
- To give Tenderers reasonable time in which to take an addendum into account in preparing their Tenders, the Procuring Entity should extend the dead line for the submission of Tenders, pursuant to ITT 22.2.

C. PREPARATION OF TENDERS

9. Cost of Tendering

The Tenderer shall bear all costs associated with the preparation and submission of its Tender, and the Procuring Entity shall not be responsible or liable for those costs, regardless of the conduct or outcome of the tendering process.

10.0 Language of Tender

The Tender, as well as all correspondence and documents relating to the tender exchanged by the tenderer and the Procuring Entity, shall be written in the English Language. Supporting documents and printed literature that are part of the Tender may be in another language provided they are accompanied by an accurate and notarized translation of the relevant passages into the English Language, in which case, for purposes of interpretation of the Tender, such translation shall govern.

11.0 Documents Comprising the Tender

- **11.1** The Tender shall comprise the following:
 - a) Form of Tender prepared in accordance with ITT 12;
 - b) Schedules including priced Bill of Quantities, completed in accordance with ITT 12 and ITT 14;
 - c) Tender Security or Tender-Securing Declaration, in accordance with ITT 19.1;
 - d) Alternative Tender, if permissible, in accordance with ITT 13;
 - e) *Authorization*: written confirmation authorizing the signatory of the Tender to commit the Tenderer, in accordancewithITT20.3;
 - f) *Qualifications:* documentary evidence in accordance with ITT 17 establishing the Tenderer's qualifications to per form the Contract if its Tender is accepted;
 - g) Conformity: a technical proposal in accordance with ITT 16;
 - h) Any other document required in the **TDS**.
- In addition to the requirements under ITT 11.1, Tenders submitted by a JV shall include a copy of the Joint Venture Agreement entered into by all members. Alternatively, a letter of intent to execute a Joint Venture Agreement in the event of a successful Tender shall be signed by all members and submitted with the Tender, together with a copy of the proposed JV Agreement. Change of membership and conditions of the JV prior to contract signature will render the tenderliable for disqualification.

12.0 Form of Tender and Schedules

- 12.1 The Form of Tender and Schedules, including the Bill of Quantities, shall be prepared using the relevant forms furnished in Section IV, Tendering Forms. The forms must be completed with out any alterations to the text, and no substitutes shall be accepted except as provided under ITT 20.3. All blank spaces shall be filled in with the information requested. The Tenderer shall chronologically serialize all pages of the tender documents submitted.
- 12.2 The Tenderer shall furnish in the Form of Tender information on commissions and gratuities, if any, paid or to be paid to agents or any other party relating to this Tender.

13. Alternative Tenders

- 13.1 Unless otherwise specified in the TDS, alternative Tenders shall not be considered.
- When alternative times for completion are explicitly invited, a statement to that effect will be included in the **TDS**, and the method of evaluating different alternative times for completion will be described in Section III, Evaluation and Qualification Criteria.
- 133 Except as provided under ITT 13.4 below, Tenderers wishing to offer technical alternatives to the requirements of the Tender Documents must first price the Procuring Entity's design as described in the Tender Documents and shall further provide all information necessary for a complete evaluation of the alternative by the Procuring Entity, including drawings, design calculations, technical specifications, breakdown of prices, and proposed construction methodology and other relevant details. Only the technical alternatives, if any, of the Tenderer with the Winning Tender conforming to the basic technical requirements shall be considered by the Procuring Entity.
- When specified in the **TDS**, Tenderers are permitted to submit alternative technical solutions for specified parts of the Works, and such parts will be identified in the **TDS**, as will the method for their evaluating, and described in Section VII, Works' Requirements.

14.0 Tender Prices and Discounts

- 14.1 The prices and discounts (including any price reduction) quoted by the Tenderer in the Form of Tender and in the Billof Quantities shall conform to the requirements specified below.
- The Tenderer shall fill in rates and prices for all items of the Works described in the Bill of Quantities. Items against which no rate or price is entered by the Tenderer shall be deemed covered by the rates for other items in the Bill of Quantities and will not be paid for separately by the Procuring Entity. An item not listed in the priced Bill of Quantities shall be assumed to be not included in the Tender, and provided that the Tender is determined substantially responsive notwithstanding this omission, the average price of the item quoted by substantially responsive Tenderers will be added to the Tender price and the equivalent total cost of the Tender so determined will be used for price comparison.
- The price to be quoted in the Form of Tender, in accordance with ITT 12.1, shall be the total price of the Tender, including any discounts offered.
- 144 The Tenderer shall quote any discounts and the methodology for their application in the Form of Tender, in accordance with ITT 12.1.
- It will be specified in the **TDS** if the rates and prices quoted by the Tenderer are or are not subject to adjustment during the performance of the Contract in accordance with the provisions of the Conditions of Contract, except incases where the contract is subject to fluctuations and adjustments, not fixed price. In such a case, the Tenderer shall furnish the indices and weightings for the price adjustment formulae in the Schedule of Adjustment Data and the Procuring Entity may require the Tenderer to justify its proposed indices and weightings.
- Where tenders are being invited for individual lots (contracts) or for any combination of lots (packages), tenderers wishing to offer discounts for the award of more than one Contract shall specify in their Tender the price reductions applicable to each package, or alternatively, to individual Contracts within the package. Discounts shall be submitted in accordance with ITT 14.4, provided the Tenders for all lots (contracts) are opened at the sametime.

All duties, taxes, and other levies payable by the Contractor under the Contract, or for any other cause, as of the date 30 days prior to the deadline for submission of Tenders, shall be included in the rates and prices and the total Tender Price submitted by the Tenderer.

15.0 Currencies of Tender and Payment

- 15.1 The currency(ies) of the Tender and the currency(ies) of payments shall be the same.
- 152 Tenderers shall quote entirely in Kenya Shillings. The unit rates and the prices shall be quoted by the Tenderer in the Bill of Quantities, entirely in Kenya shillings.
 - a) A Tenderer expecting to incur expenditures in other currencies for inputs to the Works supplied from outside Kenya (referred to as "the foreign currency requirements") shall (if so allowed in the TDS) indicate in the Appendix to Tender the percentage(s) of the Tender Price (excluding Provisional Sums), needed by the Tenderer for the payment of such foreign currency requirements, limited to no more than two foreign currencies.
 - b) The rates of exchange to be used by the Tenderer in arriving at the local currency equivalent and the percentage(s) mentioned in (a) above shall be specified by the Tenderer in the Appendix to Tender and shall be based on the exchange rate provided by the Central Bank of Kenya on the date 30 days prior to the actual date of tender opening. Such exchange rate shall apply for all foreign payments under the Contract.
- 153 Tenderers may be required by the Procuring Entity to justify, to the Procuring Entity's satisfaction, their local and foreign currency requirements, and to substantiate that the amounts included in the unit rates and prices and shown in the Schedule of Adjustment Data in the Appendix to Tender are reasonable, in which case a detailed break down of the foreign currency requirements shall be provided by Tenderers.

16.0 Documents Comprising the Technical Proposal

The Tenderer shall furnish a technical proposal including a statement of work methods, equipment, personnel, schedule and any other information as stipulated in Section IV, Tender Forms, insufficient detail to demonstrate the adequacy of the Tenderer's proposal to meet the work's requirements and the completion time.

17.0 Documents Establishing the Eligibility and Qualifications of the Tenderer

- 17.1 Tenderers shall complete the Form of Tender, included in Section IV, Tender Forms, to establish Tenderer's eligibility in accordance with ITT 4.
- In accordance with Section III, Evaluation and Qualification Criteria, to establish its qualifications to perform the Contract the Tenderer shall provide the information requested in the corresponding information sheets included in Section IV, Tender Forms.
- 173 If a marg in of preference applies as specified in accordance with ITT 33.1, nation al tenderers, individually or in joint ventures, applying for eligibility for national preference shall supply all information required to satisfy the criteria for eligibility specified in accordance with ITT 33.1.
- 17.4 Tenderers shall be asked to provide, as part of the data for qualification, such information, including details of ownership, as shall be required to determine whether, according to the classification established by the Procuring Entity, a particular contractor or group of contractors qualifies for a margin of preference. Further the information will enable the Procuring Entity identify any actual or potential conflict of interest in relation to the procurement and/or contract management processes, or a possibility of collusion between tenderers, and thereby help to prevent any corrupt influence in relation to the procurement process or contract management.
- The purpose of the information described **in ITT 17.4** above overrides any claims to confidentiality which a tenderer may have. There can be no circumstances in which it would be justified for a tenderer to keep information relating to its ownership and control confidential where it is tendering to undertake public sector work and receive public sector funds. Thus, confidentiality will not be accepted by the Procuring Entity as a justification for a Tenderer's failure to disclose, or failure to provide required information on its ownership and control.
- 17.6 The Tenderer shall provide further documentary proof, information or authorizations that the Procuring Entity may request in relation to owner ship and control which in formation on any changes to the information which was provided by the tenderer under ITT 6.4. The obligations to require this information shall continue for the duration of the procurement process and contract performance and after completion of the contract, if any change to the information previously provided may reveal a conflict of interest in relation to the award or management of the contract.
- 17.7 All information provided by the tenderer pursuant to these requirements must be complete, current and accurate

as at the date of provision to the Procuring Entity. In submitting the information required pursuant to these requirements, the Tenderer shall warrant that the information submitted is complete, current and accurate as at the date of submission to the Procuring Entity.

- 178 If a tenderer fails to submit the information required by these requirements, its tender will be rejected. Similarly, ifthe Procuring Entity is unable, after taking reasonable steps, to verify to a reasonable degree the information submitted by a tenderer pursuant to these requirements, then the tender will be rejected.
- 179 If information submitted by a tenderer pursuant to these requirements, or obtained by the Procuring Entity (whether through its own enquiries, through notification by the public or otherwise), shows any conflict of interest which could materially and improperly benefit the tenderer in relation to the procurement or contract management process, then:
 - i) If the procurement process is still ongoing, the tenderer will bed is qualified from the procurement process,
 - ii) if the contract has been awarded to that tenderer, the contract award will be set as idepending the outcome of (iii),
 - iii) the tenderer will be referred to the relevant law enforcement authorities for investigation of whether the tenderer or any other person shave committed any criminal offence.
- 17.10 If a tenderer submits information pursuant to these requirements that is in complete, in accurate or out-of-date, or attempts to obstruct the verification process, then the consequences ITT 17.8 will ensue unless the tenderer can show to the reasonable satisfaction of the Procuring Entity that any such act was not material, or was due to genuine error which was not attributable to the intentional act, negligence or recklessness of the tender.

18.0 Period of Validity of Tenders

- 18.1. Tenders shall remain valid for the Tender Validity period specified in the **TDS**. The Tender Validity period starts from the date fixed for the Tender submission deadline (as prescribed by the Procuring Entity in accordance with ITT 22). At ender valid for a shorter period shall be rejected by the Procuring Entity as non-responsive.
- 18.2 In exceptional circumstances, prior to the expiration of the Tender validity period, the Procuring Entity may requestTendererstoextendtheperiodofvalidityoftheirTenders. Therequestandtheresponsesshallbemadein writing. If a Tender Security is requested in accordance with ITT 19, it shall also be extended for thirty (30) days beyond the deadline of the extended validity period. A Tenderer may refuse the request without forfeiting its Tendersecurity. ATenderergranting the requests hall not be required or permitted to modify its Tender.

19.0 Tender Security

- 19.1 The Tenderer shall furnish as part of its Tender, either a Tender-Securing Declaration or a Tender Security as specified in the **TDS**, in original form and, in the case of a Tender Security, in the amount and currency **specified** in the **TDS**. A Tender-Securing Declaration shall use the form included in Section IV, Tender Forms.
- 192 If a Tender Security is specified pursuant to ITT 19.1, the Tender Security shall be a demand guarantee in any of the following forms at the Tenderer's option:
 - I) cash:
 - ii) a bank guarantee;
 - iii) a guarantee by an insurance company registered and licensed by the Insurance Regulatory Authority listed by the Authority;
 - (iv) a guarantee issued by a financial institution approved and licensed by the Central Bank of Kenya, from a reputable source, and an eligible country.
- 193 If an unconditional bank guarantee is issued by a bank located outside Kenya, the issuing bank shall have a correspondent bank located in Kenya to make it enforceable. The Tender Security shall be valid for thirty (30) days beyond the original validity period of the Tender, or beyond any period of extension if requested under ITT 18.2.
- 194 If a Tender Security or Tender-Securing Declaration is specified pursuant to ITT 19.1, any Tender not accompanied by a substantially responsive Tender Security or Tender-Securing Declaration shall be rejected by the Procuring Entity as non-responsive.
- If a Tender Security is specified pursuant to ITT 19.1, the Tender Security of unsuccessful Tenderers shall be returned as promptly as possible upon the successful Tenderer's signing the Contract and furnishing the Performance Security and any other documents required in the TDS. The Procuring Entity shall also promptly

- return the tender security to the tenderers where the procurement proceedings are terminated, all tenders were determined non-responsive or a bidder declines to extend tender validity period.
- The Tender Security of the successful Tenderer shall be returned as promptly as possible once the successful Tenderer has signed the Contract and furnished the required Performance Security, and any other documents required in the TDS.
- 19.7 The Tender Security may be forfeited or the Tender-Securing Declaration executed:
 - a) if a Tenderer withdraws its Tender during the period of Tender validity specified by the Tenderer on the Form of Tender, or any extension there to provided by the Tenderer; or
 - b) if the successful Tenderer fails to:
 - i) signthe Contract in accordance with ITT47; or
 - ii) furnish a Performance Security and if required in the TDS, and any other documents required in the TDS.
- Where tender securing declaration is executed, the Procuring Entity shall recommend to the PPRA to debars the Tenderer from participating in public procurement as provided in the law.
- The Tender Security or the Tender-Securing Declaration of a JV shall be in the name of the JV that submits the Tender. If the JV has not been legally constituted into a legally enforceable JV at the time of tendering, the Tender Security or the Tender-Securing Declaration shall be in the names of all future members as named in the letter of intent referred to in ITT 4.1 and ITT 11.2.
- **19.10** A tenderer shall not issue a tender security to guarantee itself.

20.0 Format and Signing of Tender

- The Tenderer shall prepare one original of the documents comprising the Tender as described in ITT 11 and clearly mark it "ORIGINAL." Alternative Tenders, if permitted in accordance with ITT 13, shall be clearly marked "ALTERNATIVE." In addition, the Tenderer shall submit copies of the Tender, in the number specified in the **TDS** and clearly mark them "COPY." In the event of any discrepancy between the origin a landthe copies, the original shall prevail.
- 202 Tenderers shall mark as "CONFIDENTIAL" all information in their Tenders which is confidential to their business. This may include proprietary information, trade secrets, or commercial or financially sensitive information.
- 203 The original and all copies of the Tender shall be typed or written in indelible ink and shall be signed by a person duly authorized to sign on behalf of the Tenderer. This authorization shall consist of a written confirmation as specified in the TDS and shall be attached to the Tender. The name and position held by each person signing the authorization must be typed or printed below the signature. All pages of the Tender where entries or amendments have been made shall be signed or initialed by the person signing the Tender.
- Incase the Tenderer is a JV, the Tender shall be signed by an authorized representative of the JV on behalf of the JV, and so as to be legally binding on all the members as evidenced by a power of attorney signed by their legally authorized representatives.
- 205 Any inter-lineation, erasures, or overwriting shall be valid only if they are signed or initialed by the person signing the Tender.

D. SUBMISSION AND OPENING OF TENDERS

21.0 Sealingand Marking of Tenders

- The Tenderer shall deliver the Tender in a single sealed envelope, or in a single sealed package, or in a single sealed container bearing the name and Reference number of the Tender, addressed to the Procuring Entity and a warning not to open before the time and date for Tender opening date. Within the single envelope, package or container, the Tenderer shall place the following separate, sealed envelopes:
 - a) in an envelope or package or container marked "ORIGINAL", all documents comprising the Tender, as described in ITT 11; and
 - b) in a nenvelope or package or container marked "COPIES", all required copies of the Tender; and
 - c) if alternative Tenders are permitted in accordance with ITT 13, and if relevant:

- i) in an envelope or package or container marked "ORIGINAL -ALTERNATIVE TENDER", the alternative Tender; and
- ii) in the envelope or package or container marked "COPIES- ALTERNATIVE TENDER", all required copies of the alternative Tender.

The inner envelopes or packages or containers shall:

- a) bear the name and address of the Procuring Entity,
- b) bear the name and address of the Tenderer; and
- c) bear the name and Reference number of the Tender.
- If an envelope or package or container is not sealed and marked as required, the *Procuring Entity* will assume no responsibility for the misplacement or premature opening of the Tender. Tenders misplaced or opened prematurely will not be accepted.

22.0 Deadline for Submission of Tenders

- Tenders must be received by the Procuring Entity at the address specified in the **TDS** and no later than the date and timeals ospecified in the **TDS**. When so specified in the **TDS**, tenderers shall have the option of submitting their Tenders electronically. Tenderers submitting Tenders electronically shall follow the electronic Tender submission procedures specified in the **TDS**.
- The Procuring Entity may, at its discretion, extend the deadline for the submission of Tenders by amending the TenderDocumentsinaccordance with ITT 8, in which case all rights and obligations of the Procuring Entity and Tenderers previously subject to the deadline shall there after be subject to the deadline as extended.

23.0 Late Tenders

The Procuring Entity shall not consider any Tender that arrives after the deadline for submission of tenders, in accordance with ITT 22. Any Tender received by the Procuring Entity after the deadline for submission of Tenders shall be declared late, rejected, and returned unopened to the Tenderer.

240 Withdrawal, Substitution, and Modification of Tenders

- A Tenderer may withdraw, substitute, or modify its Tenderafterith as been submitted by sending a written notice, duly signed by an authorized representative, and shall include a copy of the authorization in accordance with ITT 20.3, (except that withdrawal notices do not require copies). The corresponding substitution or modification of the Tender must accompany the respective written notice. All notices must be:
 - a) prepared and submitted in accordance with ITT 20 and ITT 21 (except that withdrawals notices do not require copies), and in addition, the respective envelopes shall be clearly marked "WITHDRAWAL," "SUBSTITUTION," "MODIFICATION;" and
 - b) received by the Procuring Entity prior to the deadline prescribed for submission of Tenders, in accordance with ITT 22.
- 242 Tenders requested to be withdrawn in accordance with ITT 24.1 shall be returned unopened to the Tenderers.
- No Tender may be withdrawn, substituted, or modified in the interval between the deadline for submission of Tenders and the expiration of the period of Tender validity specified by the Tenderer on the Form of Tender or any extension thereof.

25. Tender Opening

- Except in the cases specified in ITT 23 and ITT 24.2, the Procuring Entity shall publicly open and read out all Tenders received by the deadline, at the date, time and place specified **in the TDS**, in the presence of Tenderers' designated representatives who chooses to attend. Any specific electronic Tender opening procedures required if electronic Tendering is permitted in accordance with ITT 22.1, shall be as specified in the **TDS**.
- First, envelopes marked "WITHDRAWAL" shall be opened and read out and the envelopes with the corresponding Tender shall not be opened but returned to the Tenderer. No Tender withdrawal shall be permitted unless the corresponding withdrawal notice contains a valid authorization to request the withdrawal and is read out at Tender opening.
- Next, envelopes marked "SUBSTITUTION" shall be opened and read out and exchanged with the corresponding Tender being substituted, and the substituted Tender shall not be opened, but returned to the

Tenderer. No Tender substitution shall be permitted unless the corresponding substitution notice contains a valid authorization to request the substitution and is read out at Tender opening.

- Next, envelopes marked "MODIFICATION" shall be opened and read out with the corresponding Tender. No Tender modification shall be permitted unless the corresponding modification notice contains a valid authorizationtorequestthemodificationandisreadoutatTenderopening.
- Next, all remaining envelopes shall be opened one at a time, reading out: the name of the Tenderer and whether there is a modification; the total Tender Price, per lot (contract) if applicable, including any discounts and alternative Tenders; the presence or absence of a Tender Security or Tender-Securing Declaration, if required; and any other details as the Procuring Entity may consider appropriate.
- Only Tenders, alternative Tenders and discounts that are opened and read out at Tender opening shall be considered further for evaluation. The Form of Tender and pages of the Bill of Quantities (to be decided on by the tender opening committee) are to be initialed by the members of the tender opening committee attending the opening.
- 25.7 At the Tender Opening, the Procuring Entitys hall neither discuss the merits of any Tender nor reject any Tender (except for late Tenders, in accordance with ITT 23.1).
- 258 The Procuring Entity shall prepare minutes of the Tender Opening that shall include, as a minimum:
 - a) the name of the Tenderer and whether there is a withdrawal, substitution, or modification;
 - b) the Tender Price, per lot (contract) if applicable, including any discounts;
 - c) any alternative Tenders;
 - d) the presence or absence of a Tender Security, if new as required;
 - e) number of pages of each tender document submitted.
- The Tenderers' representatives who are present shall be requested to sign the minutes. The omission of a Tenderer's signature on the minutes shall not invalidate the contents and effect of the minutes. A copy of the tender opening register shall be distributed to all Tenderers.

E. EVALUATION AND COMPARISON OF TENDERS

26. Confidentiality

- Information relating to the evaluation of Tenders and recommendation of contract award shall not be disclosed to Tenderersorany other persons not officially concerned with the Tender process until information on Intention to Award the Contract is transmitted to all Tenderers in accordance with ITT 43.
- 262 Any effort by a Tenderer to influence the Procuring Entity in the evaluation of the Tenders or Contract award decisions may result in the rejection of its tender.
- Not withstanding ITT 26.2, from the time of tender opening to the time of contract award, if a tenderer wishes to contact the Procuring Entity on any matter related to the tendering process, it shall do so in writing.

27.0 Clarification of Tenders

- To assist in the examination, evaluation, and comparison of the tenders, and qualification of the tenderers, the Procuring Entity may, at its discretion, ask any tenderer for a clarification of its tender, given a reasonable time for aresponse. Any clarification submitted by a tenderer that is not in response to a request by the Procuring Entity shallnot be considered. The Procuring Entity's request for clarification and the response shall be in writing. No change, including any voluntary increase or decrease, in the prices or substance of the tender shall be sought, offered, or permitted, except to confirm the correction of arithmetic errors discovered by the Procuring Entity in the evaluation of the tenders, in accordance with ITT 31.
- If a tenderer does not provide clarifications of its tender by the date and time set in the Procuring Entity's request for clarification, its Tender may be rejected.

28.0 Deviations, Reservations, and Omissions

- 28.1 During the evaluation of tenders, the following definitions apply:
 - a) "Deviation" is a departure from the requirements specified in the tender document;
 - b) "Reservation" is the setting of limiting conditions or withholding from complete acceptance of the

- requirements specified in the tender document; and
- c) "Omission" is the failure to submit part or all of the information or documentation required in the Tender document.

29.0 Determination of Responsiveness

- 29.1 The Procuring Entity's determination of a Tender's responsiveness is to be based on the contents of the tender itself, as defined in ITT 11.
- A substantially responsive Tender is one that meets the requirements of the Tender document without material deviation, reservation, or omission. A material deviation, reservation, or omission is one that, if accepted, would:
 - a) Affect in any substantial way the scope, quality, or performance of the Works specified in the Contract;
 - b) limit in any substantial way, inconsistent with the tender document, the Procuring Entity's rights or the tenderer's obligations under the proposed contract;
 - c) if rectified, would unfairly affect the competitive position of other tenderers presenting substantially responsivetenders.
- 29.3 The Procuring Entity shall examine the technical aspects of the tender submitted in accordance with ITT 16, to confirm that all requirements of Section VII, Works' Requirements have been met without any material deviation, reservation or omission.
- 29.4 If a tender is not substantially responsive to the requirements of the tender document, it shall be rejected by the Procuring Entity and may not subsequently be made responsive by correction of the material deviation, reservation, or omission.

30.0 Non-material Non-conformities

- **30.1** Provided that a tender is substantially responsive, the Procuring Entity may waive any non-conformities in the tender.
- 30.2 Provided that a Tender is substantially responsive, the Procuring Entity may request that the tenderer submit the necessary information or documentation, within a reasonable period of time, to rectify non-material non-conformities in the tender related to documentation requirements. Requesting information or documentation on such non-conformities shall not be related to any aspect of the price of the tender. Failure of the tenderer to comply with the request may result in the rejection of its tender.
- 30.3 Provided that a tender is substantially responsive, the Procuring Entity shall rectify quantifiable non-material non-conformities related to the Tender Price. To this effect, the Tender Price shall be adjusted, for comparison purposes only, to reflect the price of a missing or non-conforming item or component in the manner specified in the TDS.

31.0 Arithmetical Errors

- 31.1 The tender sum as submitted and read out during the tender opening shall be absolute and final and shall not be the subject of correction, adjustment or amendment in any way by any person or entity.
- 31.2 Provided that the Tender is substantially responsive, the Procuring Entity shall handle errors on the following basis:
 - a) Any error detected if considered a major deviation that affects the substance of the tender, shall lead to disqualification of the tender as non-responsive.
 - b) Any errors in the submitted tender arising from a miscalculation of unit price, quantity, subtotal and total bidpriceshallbe considered as a major deviation that affects the substance of the tender and shall lead to disqualification of the tender as non-responsive. and
 - c) if there is a discrepancy between words and figures, the amount in words shall prevail
- 313 Tenderers shall be notified of any error detected in their bid during the notification of award.

32.0 Conversion to Single Currency

For evaluation and comparison purposes, the currency(ies) of the Tender shall be converted in to a single currency asspecified in the **TDS**.

33.0 Margin of Preference and Reservations

- 33.1 A margin of preference may be allowed only when the contract is open to international competitive tendering where foreign contractors are expected to participate in the tendering process and where the contract exceeds the value/threshold specified in the Regulations.
- 332 A margin of preference shall not be allowed unless it is specified so in the TDS.
- 333 Contracts procured on basis of international competitive tendering shall not be subject to reservations exclusive to specific groups as provided in ITT 33.4.
- 334 Where it is intended to reserve a contract to as pecific group of businesses (these groups are Small and Medium Enterprises, PWD Enterprises, PWD Enterprises and Enterprises of persons living with disability, as the case may be), and who are appropriately registered as such by the authority to be specified in the TDS, a procuring entity shall ensure that the invitation to tender specifically indicates that only businesses or firms belonging to the specified group are eligible to tender. No tender shall be reserved to more than one group. If not so stated in the Invitation to Tender and in the Tender documents, the invitation to tender will be open to all interested tenderers.

34.0 Nominated Subcontractors

- 34.1 Unless otherwise stated in the **TDS**, the Procuring Entity does not intend to execute any specific elements of the Works by subcontractors selected/nominated by the Procuring Entity. Incase the ProcuringEntity nominates a subcontractor, the subcontract agreement shall be signed by the Subcontractor and the Procuring Entity. The main contract shall specify the working arrangements between the main contractor and the nominated subcontractor.
- 34.2 Tenderers may propose sub-contracting up to the percentage of total value of contracts or the volume of works as specified in the **TDS**. Subcontractors proposed by the Tenderer shall be fully qualified for their parts of the Works.
- 343 Domestic subcontractor's qualifications shall not be used by the Tenderer to qualify for the Works unless their specialized parts of the Works were previously designated so by the Procuring Entity in the **TDS** a scan be met by subcontractors referred to hereafter as 'Specialized Subcontractors', in which case, the qualifications of the Specialized Subcontractorsproposed by the Tenderer may be added to the qualifications of the Tenderer.

35. Evaluation of Tenders

- 35.1 The Procuring Entity shall use the criteria and methodologies listed in this ITT and Section III, Evaluation and Qualification Criteria No other evaluation criteria or methodologies shall be permitted. By applying the criteria and methodologies the Procuring Entity shall determine the Lowest Evaluated Tender in accordance with ITT 40.
- 352 To evaluate a Tender, the Procuring Entity shall consider the following:
 - a) priceadjustment in accordance with ITT 31.1 (iii); excluding provisional sums and contingencies, if any, but including Daywork items, where priced competitively;
 - b) price adjustment due to discounts offered in accordance with ITT 14.4;
 - c) converting the amount resulting from applying (a) and (b) above, if relevant, to a single currency in accordance with ITT 32;
 - d) price a djustment due to quantifiable non material non-conformities in accordance with ITT 30.3; and
 - e) any additional evaluation factors specified in the **TDS** and Section III, Evaluation and Qualification Criteria.
- 353 The estimated effect of the price adjustment provisions of the Conditions of Contract, applied over the period of execution of the Contract, shall not be considered in Tender evaluation.
- Where the tender involves multiple lots or contracts, the tenderer will be allowed to tender for one or more lots (contracts). Each lot or contract will be evaluated in accordance with ITT 35.2. The methodology to determine the lowest evaluated tenderer or tenderers base done lot (contract) or based on a combination of lots (contracts), will be specified in Section III, Evaluation and Qualification Criteria. In the case of multiple lots or contracts, tenderer will be will be required to prepare the Eligibility and Qualification Criteria Form for each Lot.

36.0 Comparison of tenders

The Procuring Entity shall compare the evaluated costs of all substantially responsive Tenders established in accordance with ITT 35.2 to determine the Tender that has the lowest evaluated cost.

37.0 Abnormally low tenders and abnormally high tenders

Abnormally LowTenders

- 37.1 An Abnormally Low Tender is one where the Tender price, in combination with other elements of the Tender, appears so low that it raises material concerns as to the capability of the Tenderer in regards to the Tenderer's ability to perform the Contract for the offered Tender Price or that genuine competition between Tenderersis compromised.
- 372 In the event of identification of a potentially Abnormally Low Tender, the Procuring Entity shall seek written clarifications from the Tenderer, including detailed price analyses of its Tender price in relation to the subject matter of the contract, scope, proposed methodology, schedule, allocation of risks and responsibilities and any other requirements of the Tender document.
- 373 After evaluation of the price analyses, in the event that the Procuring Entity determines that the Tenderer has failed to demonstrate its capability to perform the Contract for the offered Tender Price, the Procuring Entity shall reject the Tender.

Abnormally high tenders

- Anabnormally high tender price is one where the tender price, in combination with other constituent elements of the Tender, appears unreasonably too high to the extent that the Procuring Entity is concerned that it (the Procuring Entity) may not be getting value for money or it may be paying too high a price for the contract compared with market prices or that genuine competition between Tenderers is compromised.
- Incase of a nab normally high price, the Procuring Entity shall make a survey of the market prices, check if the estimated cost of the contract is correct and review the Tender Documents to check if the specifications, scope of work and conditions of contract are contributory to the abnormally high tenders. The Procuring Entity may also seek written clarification from the tenderer on the reason for the high tender price. The Procuring Entity shall proceed as follows:
 - i) If the tender price is abnormally high based on wrong estimated cost of the contract, the Procuring Entity may accept or not a ccept the tender depending on the Procuring Entity's budget considerations.
 - ii) If specifications, scope of work and/or conditions of contract are contributory to the abnormally high tender prices, the Procuring Entity shall reject all tenders and may retender for the contract based on revised estimates, specifications, scope of work and conditions of contract, as the case may be.
- 37.6 If the Procuring Entity determines that the Tender Price is abnormally too high because genuine competition between tenderers is compromised (often due to collusion, corruption or other manipulations), the Procuring Entity shall reject all Tenders and shall institute or cause competent Government Agencies to institute an investigation on the cause of the compromise, before retendering.

38.0 Unbalanced and/ or front-loaded tenders

- 38.1 If in the Procuring Entity's opinion, the Tender that is evaluated as the lowest evaluated price is seriously unbalanced and/or frontloaded, the Procuring Entity may require the Tenderer to provide written clarifications. Clarifications may include detailed price analyses to demonstrate the consistency of the tender prices with the scope of works, proposed methodology, schedule and any other requirements of the Tender document.
- 382 After the evaluation of the information and detailed price analyses presented by the Tenderer, the Procuring Entity may as appropriate:
 - a) accept the Tender;
 - b) require that the total amount of the Performance Security be increased at the expense of the Tenderer to a level not exceeding a 30% of the Contract Price;
 - c) agree on a payment mode that eliminates the inherent risk of the Procuring Entity paying too much for undelivered works;
 - d) reject the Tender,

39.0 Qualifications of the tenderer

- 39.1 The Procuring Entity shall determine to its satisfaction whether the eligible Tenderer that is selected as having submitted the lowest evaluated cost and substantially responsive Tender, meets the qualifying criteria specified in Section III, Evaluation and Qualification Criteria.
- 39.2 The determination shall be based upon an examination of the documentary evidence of the Tenderer's qualifications submitted by the Tenderer, pursuant to ITT 17. The determination shall not take into consideration the qualifications of other firms such as the Tenderer's subsidiaries, parent entities, affiliates, subcontractors (other than Specialized Sub-contractors if permitted in the Tender document), or any other firm(s) different from the Tenderer.
- 393 An affirmative determination shall be a prerequisite for award of the Contract to the Tenderer. A negative determination shall result in disqualification of the Tender, in which event the ProcuringEntityshallproceedto the Tenderer who offers a substantially responsive Tender with the next lowest evaluated price to make a similar determination of that Tenderer's qualifications to perform satisfactorily.

40.0 Lowest evaluated tender

Having compared the evaluated prices of Tenders, the Procuring Entity shall determine the Lowest Evaluated Tender. The Lowest Evaluated Tender is the Tender of the Tenderer that meets the Qualification Criteria and whose Tender has been determined to be:

- a) Mostresponsive to the Tender document; and
- b) the lowest evaluated price.

41.0 Procuring entity's right to accept any tender, and to reject any or all tenders.

The Procuring Entity reserves the right to accept or reject any Tender and to annul the Tender process and reject all Tenders at any time prior to Contract Award, without there by incurring any liability to Tenderers. Incase of annulment, all Tenders submitted and specifically, Tender securities, shall be promptly returned to the Tenderers.

F. AWARD OF CONTRACT

42.0 Award criteria

The Procuring Entity shall award the Contract to the successful tenderer whose tender has been determined to be the Lowest Evaluated Tender.

430 Notice of Intention to Enter into a Contract/Notification of Award

Uponaward of the contract and Prior to the expiry of the Tender Validity Period the Procuring Entity shall issue a Notification of Intention to Enter into a Contract/Notification of award to all tenderers which shall contain, at a minimum, the following information:

- a) the name and address of the Tenderer submitting the successful tender;
- b) the Contract price of the successful tender;
- c) a statement of the reason(s) the tender of the unsuccessful tenderer to whom the letter is addressed was unsuccessful, unless the price information in (c) above already reveals the reason;
- d) the expiry date of the Standstill Period; and
- e) instruction son how to request a debriefing and/ or submit a complaint during the stand still period;

44.0 Stand still Period

- **44.1** The Contract shall not be signed earlier than the expiry of a Standstill Period of 14 days to allow any dissatisfied tender to launch a complaint. Where only one Tender is submitted, the Standstill Period shall not apply.
- 44.2 Where a Standstill Period applies, it shall commence when the Procuring Entity has transmitted to each Tenderer the Notification of Intention to Enter into a Contract with the successful Tenderer.

45.0 Debriefing by The Procuring Entity

- On receipt of the Procuring Entity's Notification of Intention to Enter into a Contract referred to in ITT 43, an unsuccessful tenderer may make a written request to the Procuring Entity for a debriefing on specific issues or concerns regarding their tender. The Procuring Entity shall provide the debriefing within five days of receipt of the request.
- Debriefings of unsuccessful Tenderers may be done in writing or verbally. The Tenderer shall bear its own costs of attending such a debriefing meeting.

46.0 Letter of Award

Prior to the expiry of the Tender Validity Period and upon expiry of the Standstill Period specified in ITT 42.1, upon addressing a complaint that has been filed with in the Standstill Period, the Procuring Entity shall transmit the Letter of Award to the successful Tenderer. The letter of award shall request the successful tenderer to furnish the Performance Security within 21 days of the date of the letter.

47.0 Signing of Contract

- 47.1 Upon the expiry of the fourteen days of the Notification of Intention to enter in to contract and upon the parties meeting their respective statutory requirements, the Procuring Entity shall send the successful Tenderer the Contract Agreement.
- Within fourteen (14) days of receipt of the Contract Agreement, the successful Tenderer shall sign, date, and returnittotheProcuringEntity.
- 47.3 The written contract shall be entered into within the period specified in the notification of award and before expiry of the tender validity period.

48.0 Performance Security

- 48.1 Within twenty-one (21) days of the receipt of the Letter of Award from the Procuring Entity, the successful Tenderer shall furnish the Performance Security and, any other documents required in the TDS, in accordance with the General Conditions of Contract, subject to ITT 38.2 (b), using the Performance Security and other Forms included in Section X, Contract Forms, or another form acceptable to the Procuring Entity. A foreign institution providing a bank guarantee shall have a correspondent financial institution located in Kenya, unless the Procuring Entity has agreed in writing that a correspondent bank is not required.
- **48.2** Failure of the successful Tenderer to submit the above-mentioned Performance Security and otherdocuments required in the **TDS** or sign the Contract shall constitute sufficient grounds for the annulment of the award and forfeiture of the Tender Security. In that event the Procuring Entity may award the Contract to the Tenderer offering the next Best Evaluated Tender.
- Performance security shall not be required for contracts estimated to cost less than the amount specified in the Regulations.

49.0 Publication of Procurement Contract

Within fourteen days after signing the contract, the Procuring Entity shall publish the awarded contract at its notice boards and websites; and on the Website of the Authority. At the minimum, the notice shall contain the following information:

- a) name and address of the Procuring Entity;
- b) name and reference number of the contract being awarded, a summary of its scope and the selection method used;
- c) the name of the successful Tenderer, the final total contract price, the contract duration;
- d) dates of signature, commencement and completion of contract;
- e) names of all Tenderers that submitted Tenders, and their Tender prices as readout at Tender opening.

50.0 Procurement related Complaints and Administrative Review

- 50.1 The procedures for making Procurement-related Complaints are as specified in the **TDS**.
- 50.2 A request for administrative review shall be made in the form provided under contract forms.

Section II - Tender Data Sheet (TDS)

The following specific data shall complement, supplement, or amend the provisions in the Instructions to Tenderers (ITT). Whenever there is a conflict, the provisions herein shall prevail over those in ITT.

Reference to ITC Clause	PARTICULARS OF APPENDIX TO INSTRUCTIONS TO TENDERS
A. General	
ITT 1.1	The name of the contract is PROPOSED COMPLETION WORKS AT BIBIRIONI LEVEL IV HOSPITAL BLOCK
	The reference number of the Contract is TENDER NUMBER NO: CGK/CHS/T/62/2023/2024
	The number and identification of lots (contracts) comprising this Tender are [insert number and identification of lots (contracts)] NOT APPLICABLE
	Lot 1- Name
	Lot 2- Name
	Lot Name ETC.
ITT 2.4	The Information made available on comp eting firms is as follows:
	1. The bids are to be submitted manually only.2). The project will be undertaken during financial year 2023/2024,2024/2025 & 2025/2026
ITT 2.4	The firms that provided consulting services for the contract being tendered for are: NOT APPLICABLE
ITT 3.1	Maximum number of members in the Joint Venture (JV) shall be: NOT APPLICABLE
B. Contents of	Tender Document
ITT 7.1	(i) The Tenderer will submit any request for clarifications in writing at the Address to reach the Procuring Entity not later than31 ST MAY 2024 at 5.00 PM
	(ii) The Procuring Entity shall publish its response at the website PPIP website
ITT 7.2	(A) A pre-arranged pretender site visit <i>shall</i> take place at the following date, time and place:
	Date: 30th MAY 2024
	(B) Pre-Tender meeting <i>shall not</i> take place at the following date, time and place: Date: Time: Place:
ITT 7.3	The Tenderer will submit any questions in writing, to reach the Procuring Entity not later than

Reference to ITC Clause	PARTICULARS OF APPENDIX TO INSTRUCTIONS TO TENDERS
	31 ST MAY 2024 at 5.00 PM
	before the meeting.
ITT 7.5	The Procuring Entity's website where Minutes of the pre-Tender meeting and the pre-arranged pretender will be published isN/A
ITT 9.1	For Clarification of Tender purposes, for obtaining further information and for purchasing tender documents, the Procuring Entity's address is:
	(1) Name of Procuring EntityCounty Government of Kiambu
	(2) Physical address for hand Courier Delivery to an office or Tender Box (City, Street, Building, Floor Number and Room)
	(3) Postal Address2344-00900 Kiambu
	(4) Insert name, telephone number and e-mail address of the officer to be contactedenders@kiambu.go.ke
C. Preparation	n of Tenders
ITT 11.1 (h)	The Tenderer shall submit the following additional documents in its Tender: [list any additional document not already listed in ITT 11.1 that must be submitted with the Tender. The list of additional documents should include the following:
ITT 13.1	Alternative Tenders shall not be considered. [If alternatives shall be considered, the methodology shall be defined in Section III, Evaluation and Qualification Criteria.]
ITT 13.2	Alternative times for completion shall not bepermitted. [If alternative times for completion are permitted, the evaluation method will be as specified in Section III, Evaluation and Qualification Criteria.]
ITT 13.4	Alternative technical solutions shall be permitted for the following parts of the Works: N/A[insert parts of the Works]: [If alternative technical solutions are permitted, the evaluation method will be as specified in Section III, Evaluation and Qualification Criteria.]
ITT 14.5	The prices quoted by the Tenderer shall be: "fixed"
ITT 15.2 (a)	Foreign currency requirements not allowed.
ITT 18.1	The Tender validity period shall be 91 days.
ITT 18.3	(a) The Number of days beyond the expiry of the initial tender validity period will be30
	 (b) The Tender price shall be adjusted by the following percentages of the tender price: (i) By25% of the local currency portion of the Contract price adjusted to reflect local inflation during the period of extension, and (ii) By% the foreign currency portion of the Contract price adjusted to reflect the
	international inflation during the period of extension.
ITT 19.1	Tender shall provide a Tender-Securing Declaration or a Tender Security (Tender Security) The type of Tender security shall be <i>KSH 500,000</i> in the amount of Kenya shillings

Reference to ITC Clause	PARTICULARS OF APPENDIX TO INSTRUCTIONS TO TENDERS								
ITT 20.1	In addition to the original of the Tender, the number of copies. Original and copy								
ITT 20.3	The written confirmation of authorization to sign on behalf of the Tenderer shall consist of:								
D. Submissio	n and Opening of Tenders								
ITT 22.1	(A) For <u>Tender submission purposes</u> only, the Procuring Entity's address is:								
	(1) Name of Procuring Entity, COUNTY GOVERNMENT OF KIAMBU								
	(2) Postal Address. 2344-00900 KIAMBU.								
	(3) Physical address for hand Courier Delivery to an office or Tender Box (City, Street, Building, Floor Number and Room) -GOVERNOR'S RECEIPTION, KIAMBU HEADQUARTER-KIAMBU TOWN								
	(4) Date and time for submission of Tenders 4 TH JUNE 2024 at 10.00am								
	(5) Tenders shall shall not submit tenders electronically.								
ITT 25.1	The Tender opening shall take place at the time and the address for Opening of Tenders provided below:								
	(1) Name of Procuring Entity- County Government of Kiambu.								
	(2) Physical address for the location (City, Street, Building, Floor Number and Room) Governor's Reception, Kiambu Headquarter- Kiambu Town								
	(3) State date and time of tender opening. 4 TH JUNE 2024 at 10.00am								
ITT 25.1	If Tenderers are allowed to submit Tenders electronically, they shall follow the electronic tender submission procedures specified below [insert a description of the electronic Tender opening procedures]:								
	NotApplicable								
E. Evaluation	n, and Comparison of Tenders								
ITT 30.3	The adjustment shall be based on the "average price of the item or component as quoted in other substantially responsive Tenders. If the price of the item or component cannot be derived from the price of other substantially responsive Tenders, the Procuring Entity shall use its best estimate.								

Reference to ITC Clause	PARTICULARS OF APPENDIX TO INSTRUCTIONS TO TENDERS
TT 32.1	The currency that shall be used for Tender evaluation and comparison purposes only to convert at the selling exchange rate all Tender prices expressed in various currencies into a single currency is:Kenyan Shilling only.
	The source of exchange rate shall be: The Central bank of Kenya (mean rate)
	The date for the exchange rate shall be: the deadline date for Submission of the Tenders.
	For comparison of Tenders, the Tender Price, corrected pursuant to ITT 31, shall first be broken down into the respective amounts payable in various currencies by using the selling exchange rates specified by the Tenderer in accordance with ITT 15.1.
	In the second step, the Procuring Entity will convert the amounts in various currencies in which the Tender Price is payable (excluding Provisional Sums but including Daywork where priced competitively) to the single currency identified above at the selling rates established for similar transactions by the authority specified and, on the date, stipulated above.
ITT 33.2	A margin of preference "shall not_apply. [If a margin of preference applies, the application methodology shall be defined in Section III —
	Evaluation and Qualification Criteria.]
ITT 33.4	The invitation to tender is extended to the following group that qualify for Reservations
	N/A
ITT 34.1	qualifies).At this time, the Procuring Entity "does not intend" to execute certain specific parts of the Works by subcontractors selected in advance.
ITT 34.2	Contractor's may propose subcontracting: Maximum percentage of subcontracting permitted is:
ITT 34.3	[Indicate N/A if not applicable] The parts of the Works for which the Procuring Entity permits Tenderers to propose Specialized Subcontractors are designated as follows:
	For the above-designated parts of the Works that may require Specialized Subcontractors, the relevant qualifications of the proposed Specialized Subcontractors will be added to the qualifications of the Tenderer for the purpose of evaluation.
ITT 35.2 (e)	Additional requirements apply. These are detailed in the evaluation criteria in Section III, Evaluation and Qualification Criteria.
ITT 48.1	Other documents required in addition to the Performance Security areN/A
ITT 50.1	The procedures for making a Procurement-related Complaint are detailed in the "Notice of Intention to Award the Contract" herein and are also available from the PPRA Website www.ppra.go.ke or email complaints@ppra.go.ke .

Reference to ITC Clause	PARTICULARS OF APPENDIX TO INSTRUCTIONS TO TENDERS
11C Clause	
	If a Tenderer wishes to make a Procurement-related Complaint, the Tenderer should submit its complaint following these procedures, in writing (by the quickest means available, that is either by hand delivery or email to:
	For the attention: <i>supply chain manager</i> Title/position: <i>Director</i>
	Procuring Entity: County Government of Kiambu
	Email address: www.kiambu@go.ke
	In summary, a Procurement-related Complaint may challenge any of the following (among others):
	(i) the terms of the Tender Documents; and
	(ii) the Procuring Entity's decision to award the contract.

SECTION III - EVALUATION AND QUALIFICATION CRITERIA

10 GENERAL PROVISIONS

- This section contains the criteria that the Employer shall use to evaluate tender and qualify tenderers. No other factors, methods or criteria shall be used other than specified in this tender document. The Tenderer shall provide all the information requested in the forms included in Section IV, Tendering Forms. The Procuring Entity shall use the Standard Tender Evaluation Document for Goods and Works for evaluating Tenders.
- Wherever a Tenderer is required to state a monetary amount, Tenderers should indicate the Kenya Shilling equivalent using the rate of exchange determined as follows:
 - a) For construction turnover or financial data required for each year Exchange rate prevailing on the last day of the respective calendar year (in which the amounts for that year is to be converted) was originally established.
 - b) Value of single contract Exchange rate prevailing on the date of the contract signature.
 - (c) Exchange rates shall be taken from the publicly available source identified in the ITT 14.3. Any error in determining the exchange rates in the Tender may be corrected by the Procuring Entity.

13 EVALUATION AND CONTRACT AWARD CRITERIA

The Procuring Entity shall use the criteria and methodologies listed in this Section to evaluate tenders and arrive at the Lowest Evaluated Tender. The tender that(i) meets the qualification criteria, (ii) has been determined to be substantially responsive to the Tender Documents, and (iii) is determined to have the Lowest Evaluated Tender price shall be selected for award of contract.

2.0 PRELIMINARY EXAMINATION FOR DETERMINATION OF

RESPONSIVENESS Preliminary examination for Determination of Responsiveness

The Procuring Entity will start by examining all tenders to ensure they meet in all respects the eligibility criteria and other mandatory requirements in the ITT, and that the tender is complete in all aspects in meeting the requirements provided for in the preliminary evaluation criteria outlined below. The Standard Tender Evaluation Report Document for Goods and Works for evaluating Tenders provides very clear guide on how to deal with review of these requirements. Tenders that do not pass the Preliminary Examination will be considered non-responsive and will not be considered further.

[The Procuring Entity will provide the preliminary evaluation criteria. To facilitate, a template may be attached or clearly described all information and list of documentation to be submitted by Tenderers to enable preliminary evaluation of the Tender]

30 TENDER EVALUATION (ITT 35)

	ŀ	rice eval	luation:	in	addition	to	the	criteria	listed	l in	IT	Τ,	35.2	2 (;	a) –	- (c	1) t	the	fol.	lowing	criteria	shal	I apr	Эly	<i>y</i> :
--	---	-----------	----------	----	----------	----	-----	----------	--------	------	----	----	------	------	------	------	------	-----	------	--------	----------	------	-------	-----	------------

- (i) Alternative Completion Times, if permitted under ITT13.2, will be evaluated as follows:
- (ii) Alternative Technical Solutions for specified parts of the Works, if permitted under ITT 13.4, will be evaluated as follows:.....
- (iii) Other Criteria; if permitted under ITT 35.2(j):

4.0 MULTIPLE CONTRACTS

4.1 Multiple contracts will be permitted in accordance with ITT 35.4. Tenderers are evaluated on basis of Lots and a lowest evaluated tenderer identified for each Lot. The Procuring Entity will select one Option of the two Options listed below for award of Contracts.

OPTION 1

(i) If a tenderer wins only one Lot, the tenderer will be awarded a contract for that Lot, provided the tenderer meets the Eligibility and Qualification Criteria for that Lot.

(ii) Ifatenderer wins more than one Lot, the tender will be awarded a contract for all won Lots, provided the tenderer meetstheaggregate Eligibility and Qualification Criteria for all the won Lots. The tenderer will be awarded only the combinations for which the tenderer qualifies and the others will be considered for award to second lowest the tenderers.

OPTION2

The Procuring Entity will consider all possible combinations of won Lots [contract(s)] and determine the combination with the lowest evaluated price. Tenders will then be awarded to the Tenderer or Tenderers in the combination provided the tenderer meets the aggregate Eligibility and Qualification Criteria for all the won Lots.

5.0 ALTERNATIVE TENDERS (ITT 13.1)

Alternative Tenders (ITT 13.1)

Analternative if permitted under ITT 3.1, will be evaluated as follows:

The Procuring Entity shall consider Tenders offered for alternatives as specified in Part 2 - Works requirements. Only the technical alternatives, if any, of the Tenderer with the Best Evaluated Tender conforming to the basic technical requirements shall be considered by the Procuring Entity.

60 MARGIN OF PREFERENCE

- 61 If the TDS so specifies, the Procuring Entity will grant a margin of preference of fifteen percent (15%) to be loaded on evaluated prices of the foreign tenderers, where the percentage of share holding of Kenyan citizensis less than fifty- one percent (51%).
- Contractors shall be asked to provide, as part of the data for qualification, such information, including details of ownership, as shall be required to determine whether, according to the classification established by the Procuring Entity, a particular contractor or group of contractors qualifies for a margin of preference.
- After Tenders have been received and reviewed by the Procuring Entity, responsive Tenders shall be assessed to ascertain their percentage of shareholding of Kenyan citizens. Responsive tenders shall be classified into the following groups:
 - i) *Group A:* tenders offered by Kenyan Contractors and other Tenderers where Kenyan citizens hold shares of over fifty one percent (51%).
 - ii) *Group B:* tenders offered by foreign Contractors and other Tenderers where Kenyan citizens hold shares of less than fifty one percent (51%).
- All evaluated tenders in each group shall, as a first evaluation step, be compared to determine the lowest tender, and the lowest evaluated tender in each group shall be further compared with each other. If, as a result of this comparison, a tender from Group A is the lowest, it shall be selected for the award of contract. If a tender from Group B is the lowest, an amount equal to the percentage indicated in Item 6.1 of the respective tender price, including unconditional discounts and excluding provisional sums and the cost of day works, if any, shall be added to the evaluated price offered in each tender from Group B. All tenders shall then be compared using new prices with added prices to Group B and the lowest evaluated tender from Group A. If the tender from Group A is still the lowest tender, it shall be selected foraward. If not, the lowest evaluated tender from Group B based on the first evaluation price shall be selected.

7. Post qualification and Contract ward (ITT 39), more specifically,

- a) In case the tender <u>was subject to post-qualification</u>, the contract shall be awarded to the lowest evaluated tenderer, subject to confirmation of pre-qualification data, if so required.
- b) Incase the tender <u>was not subject to post-qualification</u>, the tender that has been determined to be the lowest evaluated tenderer shall be considered for contract award, subject to <u>meeting each of the following conditions</u>.

i)	The Tenderer shall demonstrate that it has access to, or has available, liquid assets, unencumbered
	real assets, lines of credit, and other financial means (independent of any contractual advance
	payment) sufficient to meet the construction cash flow of Kenya Shillings

ii)	Minimum average annual con	nstruction turnover of Kenya Shillings	_[insert amount],
	equivalent calculated as total	certified payments received for contracts in progress	and/or completed
	within the last	_[insert of year] years.	

iii)	Atleast		
iv)	Con	stractor's Representative and Key Personnel, which are specifiedas	
v)		Contractors key equipment listed on the table "Contractor's Equipment" below and more specifically listed as [specify requirements for each lot as applicable]	
iv)	Other conditions depending on their seriousness.		
	a)	History of non-performing contracts:	
		Tenderer and each member of JV in case the Tenderer is a JV, shall demonstrate that Non-performance of a contract did not occur because of the default of the Tenderer, or the member of a JV in the last(specify years). The required information shall be furnished in the appropriate form.	
	b)	Pending Litigation	

Financialpositionandprospectivelong-termprofit ability of the Single Tenderer, and in the case the Tenderer is a JV, of each member of the JV, shall remain sound according to criteria established with respect to Financial Capability under Paragraph (i) above if all pending litigation will be resolved against the Tenderer. Tenderer shall provide information on pending litigations in the appropriate form.

c) LitigationHistory

There shall be no consistent history of court/arbitral award decisions against the Tenderer, in the last ______(specify years). All parties to the contract shall furnish the information in the appropriate form about any litigation or arbitration resulting from contracts completed or on going unde rits execution over the years specified. A consistent history of awards against the Tenderer or any member of a JV may result in rejection of the tender.

QUALIFICATION FORM* MANDATORY AND TECHNICAL EVALUATION CRITERIA

1	2	3	4	5
Item No.	Qualification Subject	Qualification Requirement	Document To be Completed by Tenderer	For Procuring Entity's Use (Qualification met or Not Met)
1	Ownership	ALL ATTACHED DOCUMENT SHOULD BE CERTIFIED BY COMMISIONER OF OATHS.	Certification	
2	Nationality	Nationality in accordance with ITT 3.6	Forms ELI – 1.1 and 1.2, with attachments	
3	Tax Obligations for Kenyan Tenderers	Has produced a current tax clearance certificate or tax exemption certificate issued by Kenya Revenue Authority in accordance with ITT 3.14.	Attachment	
3	Conflict of Interest	No conflicts of interest in accordance with ITT 3.3	Form of Tender	
4	PPRA Eligibility	Not having been declared ineligible by the PPRA as described in ITT 3.7	Form of Tender	
5	State- owned Enterprise	Meets conditions of ITT 3.8	Forms ELI – 1.1 and 1.2, with attachments	
6	Goods, equipment and services to be supplied under the contract	To have their origin in any country that is not determined ineligible under ITT 4.1	Forms ELI – 1.1 and 1.2, with attachments	
7	History of Non- Performing Contracts	Non-performance of a contract did not occur as a result of contractor default since 1 st January 2019.	Form CON-2	
8	Suspension Based on Execution of Tender/Proposal Securing Declaration by the Procuring Entity	Not under suspension based on-execution of a Tender/Proposal Securing Declaration pursuant to ITT 19.9	Form of Tender	
9	Pending Litigation Tender's financial position and prospective long-term profitability still sound according to criteria established in 3.1 and assuming that all pending litigation will NOT be resolved against the Tenderer.		Form CON – 2	
10	Litigation History	No consistent history of court/arbitral award decisions against the Tenderer since 1 st January 2019	Form CON – 2	
11	Financial Capabilities	(i) The Tenderer shall demonstrate that it has access to, or has available, liquid assets, unencumbered real assets, lines of credit, and other financial means (independent of any contractual advance payment) sufficient to meet the construction cash flow requirements estimated as Kenya Shillings <i>Ksh 40 milion</i> equivalent for the subject contract(s) net of the Tenderer's other commitments.	Form FIN – 3.1, with attachments	
		(ii) The Tenderers shall also demonstrate, to the satisfaction		

		of the Procuring Entity, that it has adequate sources of		
		finance to meet the cash flow requirements on works		
		currently in progress and for future contract commitments.		
		(iii) Financial statements acceptable to the Procuring Entity,		
		for the last 2 years shall be submitted and must demonstrate		
		the current soundness of the Tenderer's financial position		
		and indicate its prospective long-term profitability.		
12	Average Annual	Minimum average annual construction turnover of Kenya	Form FIN – 3.2	
	Construction Turnover	Shillings KSH 10 MILLION, equivalent calculated as total		
		certified payments received for contracts in progress and/or		
		completed within the last 4 years, divided by 2 years		
13	General Construction	Experience under construction contracts in the role of prime	Form EXP – 4.1	
	Experience	contractor, JV member, sub-contractor, or management		
	1	contractor for at least the last 4 years, starting 1 st January		
		2019.		
14	Specific Construction &	A minimum number of 2 similar contract specified below	Form EXP 4.2(a)	
	Contract Management	that have been satisfactorily and substantially completed as		
	Experience	a prime contractor, joint venture member, management	2 copies Contract and	
	r	contractor or sub-contractor between 1st January 2019 and	respective completion	
		tender submission deadline i.e (number) contracts, each	certificate of building works in	
		of minimum value Kenya shillings equivalent.	nature.	
		[In case the Works are to be tender as individual contracts	Attach recommendation	
		under multiple contract procedure, the minimum number of	letters in client letterhead of	
		contracts required for purposes of evaluating qualification	the 2 contracts attached.	
		shall be selected from the options mentioned in ITT 35.4]	and 2 comments annualized.	
		The similarity of the contracts shall be based on the		
		following: [Based on Section VII, Scope of Works, specify		
		the minimum key requirements in terms of physical size,		
		complexity, construction method, technology and/or other		
		characteristics including part of the requirements that may		
		be met by specialized subcontractors, if permitted in		
		accordance with ITT 34.3]		
15	NCA 4 & ABOVE	Building and Electrical works	ATTACH VALID	
			CERTIFICATE AND	
			PRACTISING LICENSE.	
16	TENDER SECURITY	KSH 500,000- VALID 30 DAYS BEYOND THE TENDER	ATTACH TO THE ORIGINAL	
		VALIDITY PERIOD.	BID	
17	BID DOCUMENT	ONE ORINAL AND ONE COPY	BOTH MUST BE SERIALIZED	
			AND CERTIFIED BY	
			COMMISSIONER OF OATHS	

SECTION IV - TENDERING FORMS

QUALIFICATION FORMS

1. FOREIGN TENDERERS 40%RULE

Pursuant to ITT 3.9, a foreign tenderer must complete this form to demonstrate that the tender fulfils this condition.

ITEM	Description of Work Item	Describe location of Source	COST in K. shillings	Comments, if any
A	Local Labor			
1				
2				
3				
4				
5				
В	Sub contracts from Local source	ces	-	
1				
2				
3				
4				
5				
С	Local materials			
1				
2				
3				
4				
5				
D	Use of Local Plant and Equipm	nent	-1	_
1				
2				
3				
4				
5				
Е	Add any other items			
1				
2				
3				
4				
5				
6				
	TOTAL COST LOCAL CONT	TENT	XXXXX	
	PERCENTAGE OF CONTRACT PRICE			

2. FORMEQU: EQUIPMENT

The Tenderer shall provide adequate information to demonstrate clearly that it has the capability to meet the requirements for the key equipment listed in Section III, Evaluation and Qualification Criteria. A separate Form shall be prepared for each item of equipment listed, or fo ralternative equipment proposed by the Tenderer.

Item of equipme	ent		
Equipment information	Name of manufacturer	Model and power rating	
	Capacity	Year of manufacture	
Current status	Current location		
	Details of current commitments		
Source	Indicate source of the equipment ☐ Owned ☐ Rented ☐ Leased	☐ Specially manufactured	
Omit the following	ng information for equipment owned by the Te	enderer.	
Owner	Name of owner		
	Address of owner		
	Telephone	Contact name and title	
	Fax	Telex	
Agreements	ements Details of rental / lease / manufacture agreements specific to the project		

3. <u>FORM PER -1</u>

Contractor's Representative and Key Personnel Schedule

Tenderers should provide the names and details of the suitably qualified Contractor's Re presentative and Key Personnel to perform the Contract. The data on their experience should be supplied using the Form PER-2 below for each candidate.

Contractor' Representative and Key Personnel

1.	Title of position: Contractor's Representative			
	Name of candidate:			
	Duration of	[insert the whole period (start and end dates) for which this position will be		
	appointment:	engaged]		
	Time commitment: for	[insert the number of days/week/months/ that has been scheduled for this		
	this position:	position]		
	Expected time schedule	[insert the expected time schedule for this position (e.g. attach high level		
	for this position:	Gantt chart]		
2.	Title of position: []			
	Name of candidate:			
	Duration of	[insert the whole period (start and end dates) for which this position will be		
	appointment:	engaged]		
	Time commitment: for	[insert the number of days/week/months/ that has been scheduled for this		
	this position:	position]		
	Expected time schedule	[insert the expected time schedule for this position (e.g. attach high level		
	for this position:	[Gantt chart]		
3.	Title of position: []		
	Name of candidate:			
	Duration of	[insert the whole period (start and end dates) for which this position will be		
	appointment:	engaged]		
	Time commitment: for	[insert the number of days/week/months/ that has been scheduled for this		
	this position:	position]		
	Expected time schedule	[insert the expected time schedule for this position (e.g. attach high level		
	for this position:	[Gantt chart]		
4.	1 1			
	Name of candidate:			
	Duration of	[insert the whole period (start and end dates) for which this position will be		
	appointment:	engaged]		
	Time commitment: for	[insert the number of days/week/months/ that has been scheduled for this		
	this position:	[position]		
	Expected time schedule	[insert the expected time schedule for this position (e.g. attach high level		
	for this position:	[Gantt chart]		
5.	Title of position: [insert title	le]		
	Name of candidate			
	Duration of	[insert the whole period (start and end dates) for which this position will be		
	appointment:	engaged]		
	Time commitment: for	[insert the number of days/week/months/ that has been scheduled for this		
	this position:	position]		
	Expected time schedule	[insert the expected time schedule for this position (e.g. attach high level		
	for this position:	[Gantt chart]		

4. **FORM PER - 2:**

Resume and Declaration - Contractor's Representative and Key Personnel.

Name of Tende	erer					
Position [# <i>1</i>]: [title of position from Form PER-1]					
Personnel information	Name: Date of birth:					
	Address:	E-mail:				
	D 6 1 1 1'6' 1'					
	Professional qualifications:					
	Academic qualifications:					
	Language proficiency: [language and levels of speaking, reading and writing skills]					
Details						
	Address of Procuring Entity:					
	Telephone:	Contact (manager / personnel officer):				
	Fax:					
	Job title:	Years with present Procuring Entity:				

Summarize professional experience in reverse chronological order. Indicate particular technical and managerial experience relevant to the project.

Project	Role	Duration of involvement	Relevant experience
[main project details]	[role and responsibilities on the project]	[time in role]	[describe the experience relevant to this position]

Declaration

I, the undersigned [insert either "Contractor's Representative" or "Key Personnel" as applicable], certify that to the best of my knowledge and belief, the information contained in this Form PER-2 correctly describes myself, my qualifications and my experience.

I confirm that I am available as certified in the following table and throughout the expected time schedule for this position as provided in the Tender:

Commitment	Details	
Commitment to duration of contract:	[insert period (start and end dates) for which this	
	Contractor's Representative or Key Personnel is available	
	to work on this contract]	
Time commitment:	[insert period (start and end dates) for which this	
	Contractor's Representative or Key Personnel is available	
	to work on this contract]	

I understand that any misrepresentation or omission in this Form may:

- (a) be taken into consideration during Tender evaluation;
- (b) result in my disqualification from participating in the Tender;
- (c) result in my dismissal from the contract.

Name of Contractor's Representative or Key Personnel: [insert name]
Signature:
Date: (day month year):
Countersignature of authorized representative of the Tenderer:
Signature:
Date: (day month year):

5. TENDERERS QUALIFICATION WITHOUT PREQUALIFICATION

To establish its qualifications to perform the contract in accordance with Section III, Evaluation and Qualification Criteria the Tenderer shall provide the information requested in the corresponding Information Sheets included hereunder.

5.1 FORM ELI -1.1

Tenderer InformationForm
Date:
ITT No. and title:
Tenderer's name
In case of Joint Venture (JV), name of each member:
Tenderer's actual or intended country of registration:
[indicate country of Constitution]
Tenderer's actual or intended year of incorporation:
Tenderer's legal address [in country of registration]:
Tenderer's authorized representative information
Name:
Address:
Telephone/Fax numbers:
E-mail address:
1. Attached are copies of original documents of
Articles of Incorporation (or equivalent documents of constitution or association), and/or
documents of registration of the legal entity named above, in accordance with ITT 3.6
☐ In case of JV, letter of intent to form JV or JV agreement, in accordance with ITT 3.5
□ In case of state-owned enterprise or institution, in accordance with ITT 3.8, documents establishing:
 Legal and financial autonomy
Operation under commercial law
1. Establishing that the Tenderer is not under the supervision of the Procuring Entity
2. Included are the organizational chart and a list of Board of Directors

52 FORM ELI -1.2

Tenderer's JV Information Form (to be completed for each member of Tenderer's JV) ITT No. andtitle: Tenderer's JV name: JV member's name: JV member's country of registration: JV member's year of constitution: JV member's legal address in country of constitution: JV member's authorized representative information Name: Address: Telephone/Fax numbers: E-mail address: 1. Attached are copies of original documents of ☐ Articles of Incorporation (or equivalent documents of constitution or association), and/or registration documents of the legal entity named above, in accordance with ITT 3.6. ☐ In case of a state-owned enterprise or institution, documents establishing legal and financial autonomy, operation in accordance with commercial law, and that they are not under the supervision of the Procuring Entity, in accordance with ITT 3.5.

2. Included are the organizational chart and a list of Board of Directors.

53 <u>FORM CON -2</u>

Historical Contract Non-Performance, Pending Litigation and Litigation History

11151011	cai Conti	act Mon	-1 CHOHIIa	nce, I chaing Liagation and Liagation	illistory
Tenderei	r's Name: _				
Date:					
JV Mem	ber's Name	e			
ITT No.	and title: _				
N. D.	f 1.C			11.0 c W.F. 1 c 10.15° c 6	n
				with Section III, Evaluation and Qualification Q	
		•		occur since 1st January [insert year] specified i	n Section III, Evaluation and
Quanne	ation Criteri	a, Sub-Fac	xor 2.1.		
	Contract(s)	not perfo	rmed since 1	st January [insert year] specified in Section III,	Evaluation and Qualification
	requiremen	•	Timed Billee T	valually (which year) specified in Section 111,	2 variation and Quantication
C110011ui,	104011011101				
	Contract(s)	withdraw	n since 1st Ja	nuary [insert year] specified in Section III, Eva	aluation and Qualification
Criteria,	requiremen				_
Year	Non- pe	rformed	Contract Id	entification	Total Contract Amount
	portion	of			(current value, currency,
	contrac	t			exchange rate and Kenya
					Shilling equivalent)
[insert	[insert a			ntification: [indicate complete contract name/	[insert amount]
year]	and perc	centage]	· ·	any other identification]	
				curing Entity: [insert full name]	
				Procuring Entity: [insert street/city/country]	
D 1'	T '.' .' '	1		r nonperformance: [indicate main reason(s)]	
				on III, Evaluation and Qualification Criteria	an Cuitania Sub Factor 2.2
				e with Section III, Evaluation and Qualification the Section III. Evaluation and Qualification Critical Control of the Section III.	
indicated	_	gauon in a	ecordance wi	th Section III, Evaluation and Qualification Cri	tierra, Sub-Factor 2.5 as
maicalec	i below.				
Year o	of	Amount	in dispute	Contract Identification	Total Contract Amount
disput	-	(currence			(currency), Kenya
_					Shilling Equivalent
					(exchange rate)
				Contract Identification:	
				Name of Procuring Entity:	
				Address of Procuring Entity:	-
				Matter in dispute:	
				Party who initiated the dispute:	
				Status of dispute:	
				Contract Identification:	
				Name of Procuring Entity:	
				Address of Procuring Entity:	
				Matter in dispute:	
1				Party who initiated the dispute:	

Litigation History in accordance with Section III, Evaluation and Qualification Criteria

No Litigation History in accordance with Section III, Evaluation and Qualification Criteria, Sub-Factor 2.4.

Status of dispute:

 \square Litigation History in accordance with Section III, Evaluation and Qualification Criteria, Sub-Factor 2.4 as indicated below.

Year of dispute	Amount in dispute (currency)	Contract Identification	Total Contract Amount (currency), Kenya Shilling Equivalent (exchange rate)
[insert [year]		Contract Identification: [indicate complete contract name, number, and any other identification] Name of Procuring Entity: [insert full name] Address of Procuring Entity: [insert street/city/country] Matter in dispute: [indicate main issues in dispute] Party who initiated the dispute: [indicate "Procuring Entity" or "Contractor"] Reason(s) for Litigation and award decision [indicate main reason(s)]	[insert amount]

Include details relating to potential bid-rigging practices such as previous occasions where tenders were withdrawn, joint bids with competitors, subcontracting work to unsuccessful tenderers, etc.

5.4 **FORM FIN – 3.1:**

Tenderer's Name:

Financial Situation and Performance

Date:					
JV Member's Name					
ITT No. and title:					
5.4.1. Financial Data					
Type of Financial information	Historic in	nformation fo	r previous	years,	
in (currency)	(amount in currency, currency, exchange rate*, USD equivalent)				
	Year 1	Year 2	Year 3	Year 4	Year 5
Statement of Financial Position (In	nformation from	m Balance She	eet)		
Total Assets (TA)					
Total Liabilities (TL)					
Total Equity/Net Worth (NW)					
Current Assets (CA)					
Current Liabilities (CL)					

Cash Flow from Operating Activities

Working Capital (WC)

Total Revenue (TR)

Profits Before Taxes (PBT)

Cash Flow Information

Information from Income Statement

^{*}Refer to ITT 15 for the exchange rate

5.4.2 Sources of Finance

Specify sources of finance to meet the cash flow requirements on works currently in progress and for future contract commitments.

No.	Source of finance	Amount (Kenya Shilling equivalent)
1		
2		
3		

5.4.3 Financial documents

The Tenderer and its parties shall provide copies of financial statements for _	years pursuant Section III, Evaluation
and Qualifications Criteria, Sub-factor 3.1. The financial statements shall:	

- (a) reflect the financial situation of the Tenderer or in case of JV member, and not an affiliated entity (such as parent company or group member).
- (b) be independently audited or certified in accordance with local legislation.
- (c) be complete, including all notes to the financial statements.
- (d) correspond to accounting periods already completed and audited.
- Attached are copies of financial statements¹ for the ______ years required above; and complying with the requirements

38

¹ If the most recent set of financial statements is for a period earlier than 12 months from the date of Tender, the reason for this should be justified.

5.5 **FORM FIN – 3.2:**

Average Annual Construction Turnover

Tenderer's Name:	
Date:	
JV Member's Name	
ITT No. and title:	

	Annual turnover data (construction only)				
Year	Amount	Exchange rate	Kenya Shilling equivalent		
	Currency				
[indicate year]	[insert amount and indicate				
	currency]				
Average					
Annual					
Construction					
Turnover *					

^{*} See Section III, Evaluation and Qualification Criteria, Sub-Factor 3.2.

5.6 **FORM FIN – 3.3:**

Financial Resources

Specify proposed sources of financing, such as liquid assets, unencumbered real assets, lines of credit, and other financial means, net of current commitments, available to meet the total construction cash flow demands of the subject contract or contracts as specified in Section III, Evaluation and Qualification Criteria

Fina	ncial Resources	
No.	Source of financing	Amount (Kenya Shilling equivalent)
1		
2		
3		

5.7 **FORM FIN – 3.4:**

Current Contract Commitments / Works in Progress

Tenderers and each member to a JV should provide information on their current commitments on all contracts that have been awarded, or for which a letter of intent or acceptance has been received, or for contracts approaching completion, but for which an unqualified, full completion certificate has yet to be issued.

Current	t Contract Commitments	S			
No.	Name of Contract	Procuring Entity's Contact Address, Tel,	Value of Outstanding Work [Current Kenya Shilling/month Equivalent]	Estimated Completion Date	Average Monthly Invoicing Over Last Six Months [Kenya Shilling /month)]
1					
2					
3					
4					
5					

5.8 **FORM EXP - 4.1**

General Construction Experience

Tenderer's	Name:		
Date:			
JV Membe	er's Name		
ITT No. ar	nd title:		
Page		_ofpages	
Starting	Ending Year	Contract Identification	Role of Tenderer
Year			
		Contract name:	
		Brief Description of the Works performed by the	
		Tenderer:	
		Amount of contract:	
		Name of Procuring Entity:	
		Address:	
		Contract name:	
		Brief Description of the Works performed by the	
		Tenderer:	
		Amount of contract:	
		Name of Procuring Entity:	
		Address:	

Brief Description of the Works performed by the

Name of Procuring Entity: _____

Contract name: ___

Address: _

Tenderer: _____Amount of contract: __

5.9 **FORM EXP - 4.2(a)**

Specific Construction and Contract Management Experience

Tenderer's Name:				
Date:				
JV Member's Name				
ITT No. and title:				
Similar Contract No.	Information			
Contract Identification				
Award date				
Completion date				
Role in Contract	Prime Contractor □	Member in JV □	Management Contractor	Sub- contractor □
Total Contract Amount			Kenya Shilling	
If member in a JV or sub-contractor, specify participation in total Contract amount Procuring Entity's Name:				
Address:				
Telephone/fax number				
E-mail:				
Tenderer's Name: Date: JV Member's Name				
ITT No. and title:				
Similar Contract No.	Information			
Contract Identification				
Award date				
Completion date				
Role in Contract	Prime Contractor □	Member in JV □	Management Contractor □	Sub- contractor
Total Contract Amount		1	Kenya Shilling	
If member in a JV or sub-contractor, specify participation in total Contract amount			v	
Procuring Entity's Name:				
Address: Telephone/fax number				
E-mail:				

5.9 **FORM EXP - 4.2** (a) (cont.)

Specific Construction and Contract Management Experience (cont.)

Simila	r Contract No.	Information
	otion of the similarity in accordance ab-Factor 4.2(a) of Section III:	
1.	Amount	
2.	Physical size of required works	
items		
3.	Complexity	
4.	Methods/Technology	
5.	Construction rate for key activities	
6.	Other Characteristics	

5.10 **FORM EXP - 4.2(b)**

Construction Experience in Key Activities

Tenderer's Name: Date:					
Sub-contractor's Name ² (as per ITT 34):		_			
ITT No. and title:	_				
All Sub-contractors for key activities mu Evaluation and Qualification Criteria, S 1. Key Activity No One: _	-	e informat	tion in	this form as	per ITT 34 and
	Information				
Contract Identification					
Award date					
Completion date					
Role in Contract	Prime Contractor □	Member in JV □		Management Contractor	Sub-contractor
Total Contract Amount]	Kenya Shillin	g
Quantity (Volume, number or rate of production, as applicable) performed under the contract per year or part of the year	Total quantity the contract (i)		entage cipation	n	Actual Quantity Performed (i) x (ii)
Year 1					
Year 2					
Year 3					
Year 4					
Procuring Entity's Name:					
Address: Telephone/fax number E-mail:					

² If applicable

	Information
Description of the key activities in accordance with Sub-Factor 4.2(b) of Section III:	

2. Activity No. Two

OTHER FORMS

6. FORM OF TENDER

(Amended and issued pursuant to PPRA CIRCULAR No. 02/2022)

INSTRUCTIONS TO TENDERERS

- i) All italicized text is to help the Tenderer in preparing this form.
- ii) The Tenderer must prepare this Form of Tender on stationery with its letterhead clearly showing the Tenderer's complete name and business address. Tenderers are reminded that this is a mandatory requirement.
- iii) Tenderer must complete and sign CERTIFICATE OF INDEPENDENT TENDER DETERMINATION and the SELF DECLARATION FORMS OF THE TENDERER as listed under (xxii) below.

Date	of this Tender submission:[insert date (as day, month and year) of Tender submission] Tender
Namo	e and Identification:[insert identification] Alternative
No. :	[insert identification No if this is a Tender for an alternative]
То:	[Insert complete name of Procuring Entity]
for	te of thisTender submission: [insert date (as day, month and year) of Tender submission] Request Tender No.: [insert identification] Name and description of Tender [Insert as per ITT) Alternative No.: sert identification No if this is a Tender for an alternative]
To:	[insert complete name of Procuring Entity]
Dea	ar Sirs,
1.	In accordance with the Conditions of Contract, Specifications, Drawings and Bills of Quantities for the execution of the above named Works, we, the undersigned offer to construct and complete the Works and remedy any defects therein for the sum ³ of Kenya Shillings [[Amount in figures]Kenya Shillings [amount in words]
	The above amount includes foreign currency ⁴ amount (s) of [state figure or a percentage and currency] [figures][words]
2.	We undertake, if our tender is accepted, to commence the Works as soon as is reasonably possible after the receipt of the Architect notice to commence, and to complete the whole of the Works comprised in the Contract within the time stated in the Special Conditions of Contract.
3.	We agree to adhereby this tender until[Insert date], and it shall remain binding upon us and may be accepted at any time before that date.
4.	We understand that you are not bound to accept the lowest or any tender you may receive.
5.	We, the under signed, further declare that:
	i) No reservations: We have examined and have no reservations to the tender document, including Addenda issuedinaccordance with ITT 28;
	ii) <u>Eligibility:</u> We meet the eligibility requirements and have no conflict of interest in accordance with ITT 3

³ This sum should be carried forward from the Summary of the Bills of Quantities.

⁴ The percentage quoted above should not include provisional sums, and not more than two foreign currencies are allowed.

- iii) <u>Tender Securing Declaration</u>: We have not been suspended nor declared ineligible by the Procuring Entity based on execution of a Tender-Securing or Proposal-Securing Declaration in the Procuring Entity's Country in accordance with ITT 19.8;
- iv) Conformity: We offer to execute in conformity with the tendering documents and in accordance with the implementation and completion specified in the construction schedule, the following Works: [insert a brief description of the Works];
- v) Tender Price: The total price of our Tender, excluding any discounts offered in item 1 above is: [Insert one of the options below as appropriate]
- vi Option 1, incase of one lot: Total priceis: [insert the total price of the Tender in words and figures, indicating the various amounts and the respective currencies]; or

Option2, in case of multiple lots:

- (a) Total price of each lot [insert the total price of each lot in words and figures, indicating the various amounts and the respective currencies]; and
- (b) <u>Total price of all lots</u> (sum of all lots) [insert the total price of all lots in words and figures, indicating the various amounts and the respective currencies];
- vii) Discounts: The discounts offered and the methodology for their application are:
- viii) The discounts offered are: [Specify in detail each discount offered.]
- ix) The exact method of calculations to determine the net price after application of discounts is shown below: [Specify in detail the method that shall be used to apply the discounts];
- x) <u>Tender Validity Period</u>: Our Tender shall be valid for the period specified in TDS 18.1 (as amended, if applicable) from the date fixed for the Tender submission deadline specified in TDS 22.1 (as amended, if applicable), and it shall remain binding upon us and may be accepted at any time before the expiration of that period;
- xi) <u>Performance Security:</u> If our Tender is accepted, we commit to obtain Performance Security in accordance with the Tendering document;
- xii) One Tender Per Tender: Weare not submitting any other Tender(s) as an individual Tender, and we are not participating in any other Tender(s) as a Joint Venture member or as a sub-contractor, and meet the requirements of ITT 3.4, other than alternative Tenders submitted in accordance with ITT 13.3;
- xiii) <u>Suspension and Debarment</u>: We, along with any of our subcontractors, suppliers, Engineer, manufacturers, or service providers for any part of the contract, are not subject to, and not controlled by any entity or individual that is subject to, a temporary suspension or a debarment imposed by the Public Procurement Regulatory Authority or any other entity of the Government of Kenya, or any international organization.
- xiv) <u>State-owned enterprise or institution:</u> [select the appropriate option and delete the other] [We are not a state-owned enterprise or institution]/[We are a state-owned enterprise or institution but meet the requirements of ITT3.8];
- xv) Commissions, gratuities, fees: We have paid, or will pay the following commissions, gratuities, or fees with respect to the tender process or execution of the Contract: [insert complete name of each Recipient, its full address, the reason for which each commission or gratuity was paid and the amount and currency of each such commission or gratuity].

Name of Recipient	Address	Reason	Amount

- xvi) <u>Binding Contract:</u> We understand that this Tender, together with your written acceptance there of included in your Letter of Acceptance, shall constitute a binding contract between us, until a formal contract is prepared and executed;
- xvii) Not Bound to Accept: We understand that you are not bound to accept the lowest evaluated cost Tender, the Most Advantageous Tender or any other Tender that you may receive;
- xviii) <u>Fraud and Corruption:</u> We here by certify that we have taken steps to ensure that no personacting for us or on our behalf engages in any type of Fraud and Corruption; and
- xix) <u>Collusive practices:</u> We hereby certify and confirm that the tender is genuine, non-collusive and made with the intention of accepting the contract if awarded. To this effect we have signed the "Certificate of Independent Tender Determination" attached below.
- xx) We undertake to adhere by the Code of Ethics for Persons Participating in Public Procurement and Asset Disposal, copy available from ______(specify website) during the procurement process and the execution of any resulting contract.
- xxi) **Beneficial Ownership Information:** We commit to provide to the procuring entity the Beneficial Ownership Information in conformity with the Beneficial Ownership Disclosure Form upon receipt of notification of intention to enter into a contract in the event we are the successful tenderer in this subject procurement proceeding.
- xxii) We, the Tenderer, have duly completed, signed and stamped the following Forms as part of our Tender:
 - a) Tenderer's Eligibility; Confidential Business Questionnaire to establish we are no tin any conflict to interest.
 - (b) Certificate of Independent Tender Determination to declare that we completed the tender without colluding with other tenderers.
 - (a) Self-Declaration of the Tenderer to declare that we will, if awarded a contract, not engage in any form of fraud and corruption.
 - (d) Declaration and commitment to the Code of Ethics for Persons Participating in Public Procurement and Asset Disposal.

Further, we confirm that we have read and understood the full content and scope of fraud and corruption as informed in "Appendix 1 - Fraud and Corruption" attached to the Form of Tender.

Name of the Tenderer: *[insert complete name of person signing the Tender]

Name of the person duly authorized to sign the Tender on behalf of the Tenderer: **[insert complete name of person duly authorized to sign the Tender]

Title of the person signing the Tender: [insert complete title of the person signing the Tender]

Signature of the person named above: [insert signature of person whose name and capacity are shown above]

Date signed linsert da	te of signing] day of [insert month], [insert year]	
Datesigned	_dayof	

Notes

^{*} In the case of the Tender submitted by joint venture specify the name of the Joint Venture as Tenderer. **Person signing the Tender shall have the power of attorney given by the Tenderer to be attached with the Tender.

$(a) \ \underline{\textbf{TENDERER'S ELIGIBILITY-CONFIDENTIAL BUSINESS QUESTIONNAIRE}}$

Instruction to Tenderer

Tender is in structed to complete the particulars required in this Form, *one form for each entity if Tender is a JV*. Tenderer isfurtherreminded that it is an offence to give false information on this Form.

(a) Tenderer'sdetails

	ITEM	DESCRIPTION
1	Name of the Procuring Entity	
2	Reference Number of the Tender	
3	Date and Time of Tender Opening	
4	Name of the Tenderer	
5	Full Address and Contact Details of the Tenderer.	 Country City Location Building Floor Postal Address Name and email of contact person.
6	Current Trade License Registration Number and Expiring date	
7	Name, country and full address (postal and physical addresses, email, and telephone number) of Registering Body/Agency	
8	Description of Nature of Business	
9	Maximum value of business which the Tenderer handles.	
10	State if Tenders Company is listed in stock exchange, give name and full address (postal and physical addresses, email, and telephone number) of state which stock exchange	

General and Specific Details

(b) Sole Proprietor, provide the following det
--

Name in full	Age
Nationality	Country of Origin
Citizenship	

(c) **Partnership,** provide the following details.

	Names of Partners	Nationality	Citizenship	% Shares owned
1				
2				
3				

(d)	Registered	Company,	provide the	e fol	lowing	details.
------------	------------	----------	-------------	-------	--------	----------

T	D: 4 11' C	
I)	Private or public Company	

	ii) State the nominal and issue	ed capital of the C	ompany		
	N : 117 (1:11: /E :	1 ()			
	Nominal Kenya Shillings (Equiva Issued Kenya Shillings (Equivale				
	iii) Give details of Directors as	s follows.			
	Names of Director N	lationality	Citizensl	hin	% Shares owned
1	realities of Director	ationanty	Citizensi	шр	70 Shares owned
2					1
3					
5					
(e)	DISCLOSURE OF INTEREST	- Interest of the F	irm in the	Procuring	Entity.
					ment of Kiambu, Department of Yes/No
	If yes, provide details as fol	lows.	•		
	Names of Person	Designation	in the	Intere	est or Relationship with
	rumes of 1 croon	Procuring E		Tende	
1					
2					
3					
		-		•	
					
(iii)	Conflict of interest disclosure	D' I	TEXTEC	.1 1 4	. 64 14 11 44
	Type of Conflict	Disclosure YES OR NO	Tendere		ils of the relationship with
1	Tenderer is directly or indirectly	1ES OK NO	Tellucie	<u>I</u>	
1	controls, is controlled by or is unde	r			
	common control with another				
	tenderer.				
2	Tenderer receives or has received				
2	any direct or indirect subsidy from				
	another tenderer.				
3					
3	Tenderer has the same legal				
4	representative as another tenderer				
4	Tender has a relationship with				
	another tenderer, directly or through common third parties, that puts it in				
	position to influence the tender of	ı a			
	another tenderer, or influence the				
	decisions of the Procuring Entity				
	regarding this tendering process.				
5	Any of the Tenderer's affiliates				
ر	participated as a consultant in the				
	preparation of the design or technic	al			
	specifications of the works that are	ai			
	the subject of the tender.				
6		,			
U	Tenderer would be providing goods works, non-consulting services or	·,			
	consulting services during				
	implementation of the contract				
	specified in this Tender Document.				
7	Tenderer has a close business or				
/					
	family relationship with a				
	professional staff of the Procuring				
	Entity who are directly or indirectly	У			
	involved in the preparation of the				

	Type of Conflict	Disclosure	If YES provide details of the relationship with
		YES OR NO	Tenderer
	Tender document or specifications		
	of the Contract, and/or the Tender		
	evaluation process of such contract.		
8	Tenderer has a close business or		
	family relationship with a		
	professional staff of the Procuring		
	Entity who would be involved in		
	the implementation or supervision		
	of the such Contract.		
9	Has the conflict stemming from		
	such relationship stated in item 7		
	and 8 above been resolved in a		
	manner acceptable to the Procuring		
	Entity throughout the tendering		
	process and execution of the		
	Contract.		

Certification

On behalf of the Tenderer, I certify that the inform submission.	nation given above is complete, current and accurate as at the	date of
Full Name		
Titleor Designation		
(Signature)	(Date)	

b) <u>CERTIFICATE OF INDEPENDENT TENDER DETERMINATION</u>

I, tl	ne ur	undersigned, in submitting the accompanying Letter of Tender to the	Name of Procuring Entity] for:
res	pons ke th	ise to the request for tenders made by:the following statements that I certify to be true and complete in every resp	[Name of Tenderer] do hereby
Ice	rtify,	y, on behalf of	ameofTenderer]that:
1.	I ha	have read and I understand the contents of this Certificate;	
2.		understand that the Tender will be disqualified if this Certificate is found no espect;	ot to be true and complete in every
3.		mthe authorized representative of the Tenderer with authority to sign this cender on behalf of the Tenderer;	Certificate, and to submit the
4.		or the purposes of this Certificate and the Tender, I understand that the word dividual or organization, other than the Tenderer, whether or not affiliated	
	a) b)	Has been requested to submit a Tender in response to this request for tender could potentially submit a tender in response to this request for tenders, abilities or experience;	
5.	The	heTenderer discloses that [check one of the following, as applicable]:	
	a)	The Tenderer has arrived at the Tender independently from, and without agreement or arrangement with, any competitor;	consultation, communication,
	b)	the Tenderer has entered into consultations, communications, agreements competitors regarding this request for tenders, and the Tenderer discle complete details thereof, including the names of the competitors and the consultations, communications, agreements or arrangements;	oses, in the attached document(s),
6.		particular, without limiting the generality of paragraphs (5)(a) or(5)(b) abcommunication, agreement or arrangement with any competitor regarding:	eve, there has been no consultation,
	a)b)c)d)	the intentiono r decision to submit, or not to submit, a tender; or	request for Tenders; except as
7.	reg for	a addition, there has been no consultation, communication, agreement or egarding the quality, quantity, specifications or delivery particulars of the woor tenders relates, except as specifically authorized by the procuring autursuant toparagraph(5)(b) above;	rks or services to which this request
8.	to a	hetermsofthe Tender have not been, and will not be, knowingly disclosed by any competitor, prior to the date and time of the official tender opening, hichevercomesfirst, unless otherwise required byl aw or as specifically discove.	or of the awarding of the Contract,
Na Tit	me le		

[Name, title and signature of authorized agent of Tenderer and Date]

(c) SELF- DECLARATION FORMS

FORM SD1

SELF DECLARATION THAT THE PERSON/TENDERER IS NOT DEBARRED IN THE MATTER OF THE PUBLIC PROCUREMENT AND ASSET DISPOSAL ACT 2015.

	, of Post Office Box being a resident from the Republic of do hereby make a statement as
	illows: -
1.	THAT I am the Company Secretary/ Chief Executive/Managing Director/Principal Officer/Direct or of
2.	THAT the aforesaid Bidder, its Directors and subcontractors have not been debarred from participating in procurement proceeding under Part IV of the Act.
3.	THAT what is deponed to here in above is true to the best of my knowledge, information and belief.
	(Title) (Signature) (Date)
	Bidder Official Stamp

FORM SD2

SELF DECLARATION THAT THE PERSON/TENDERER WILL NOT ENGAGE IN ANY CORRUPT OR FRAUDULENT PRACTICE.

1.	THAT I am the Chief Executive/Managing Director/Principal Officer/Director of
2.	THAT theafore said Bidder, its servants and/oragents/subcontractorswillnotengageinanycorruptorfraudulent practice and has not been requested to pay any inducement to any member of the Board, Management, Staff and/or employees and/or agents of (insert name of the Procuring entity) which is the procuring entity.
3.	THAT the aforesaid Bidder, its servants and/or agents /subcontractors have not offered any inducement to any member of the Board, Management, Staff and/or employees and/or agents of
4.	THAT the aforesaid Bidder will not engage /has not engaged in any corrosive practice with other bidders participating in the subject tender
5.	THAT what is deponed to here in above is true to the best of my knowledge information and belief.
	(Title) (Signature) (Date)
	Bidder's Official Stamp

DECLARATION AND COMMITMENT TO THE CODE OF ETHICS

I (person) on behalf of (Name of the Business/ Company/Firm)
I do here by commit to abide by the provisions of the Code of Ethics for persons participating in Public Procuremen and Asset Disposal.
Name of Authorized signatory
Sign
Position
Office address
E-mail
Name of the Firm/Company.
Date
(Company Seal/ Rubber Stamp where applicable)
Witness
Name
Sign
Date

(d) APPENDIX 1 - FRAUD AND CORRUPTION

(Appendix 1 shall not be modified)

1. Purpose

1.1 The Government of Kenya's Anti-Corruption and Economic Crime laws and their sanction's policies and procedures, Public Procurement and Asset Disposal Act (no. 33 of 2015) and its Regulation, and any other Kenya's Acts or Regulations related to Fraud and Corruption, and similar offences, shall apply with respect to Public Procurement Processes and Contracts that are governed by the laws of Kenya.

2. Requirements

- 21 The Government of Kenya requires that all parties including Procuring Entities, Tenderers, (applicants/proposers), Consultants, Contractors and Suppliers; any Sub-contractors, Sub-consultants, Service providers or Suppliers; any Agents (whether declared or not); and any of their Personnel, involved and engaged in procurement under Kenya's Laws and Regulation, observe the highest standard of ethics during the procurement process, selection and contract execution of all contracts, and refrain from Fraud and Corruption and fully comply with Kenya's laws and Regulations as per paragraphs 1.1 above.
- 22 Kenya's public procurement and asset disposal act (no. 33 of 2015) under Section 66 describes rules to be followed and actions to be taken in dealing with Corrupt, Coercive, Obstructive, Collusive or Fraudulent practices, and Conflicts of Interest in procurement including consequences for offences committed. A few of the provisions noted below highlight Kenya's policy of no tolerance for such practices and behavior:
 - 1) A person to whom this Act applies shall not be involved in any corrupt, coercive, obstructive, collusive or fraudulent practice; or conflicts of interest in any procurement or as set disposal proceeding;
 - 2) A person referred to under subsection (1) who contravenes the provisions of that sub-section commits an offence;
 - 3) Without limiting the generality of the subsection (1) and (2), the person shall be:
 - a) disqualified from entering into a contract for a procurement or asset disposal proceeding; or
 - b) if a contract has already been entered into with the person, the contract shall be voidable;
 - 4) The voiding of a contract by the procuring entity under subsection (7) does not limit any legal remedy the procuring entity may have;
 - An employee or agent of the procuring entity or a member of the Board or committee of the procuring entity whohas a conflict of interest with respect to a procurement:
 - a) Shall not take part in the procurement proceedings;
 - b) shall not, after a procurement contract has been entered in to, take part in any decision relating to the procurement or contract; and
 - c) shall not be a subcontract or for the tender to whom was awarded contract, or a member of the group of tenderers to whom the contract was awarded, but the subcontractor appointed shall meet all the requirements of this Act.
 - 6) An employee, agent or member described in subsection (1) who refrains from doing anything prohibited under that subsection, but for that subsection, would have been within his or her duties shall disclose the conflictofinteresttotheprocuringentity;
 - 7) If a person contravenes subsection (1) with respect to a conflict of interest described in subsection (5)(a) and the contract is awarded to the person or his relative or to another person in whom one of them had a direct or indirect pecuniary interest, the contract shall be terminated and all costs incurred by the public entity shall be made good by the awarding officer. Etc.
- 3. In compliance with Kenya's laws, regulations and policies mentioned above, the Procuring Entity:

- a) Defines broadly, for the purposes of the above provisions, the terms setf orth below as follows:
 - i) "corrupt practice" is the offering, giving, receiving, or soliciting, directly or indirectly, of anything of value to influence improperly the actions of another party;
 - ii) "fraudulent practice" is any act or omission, including is representation, that knowingly or recklessly misleads, or attempts to mislead, a party to obtain financial or other benefit or to avoid an obligation;
 - iii) "collusive practice" is an arrangement between two or more parties designed to achieve an improper purpose, including to influence improperly the actions of another party; "coercive practice" is impairing or harming, or threatening to impair or harm, directly or indirectly, any party or the property of the party to influence improperly the actions of a party;
 - iv) "obstructive practice" is:
 - Deliberately destroying, falsifying, altering, or concealing of evidence material to the investigation or making false statements to investigators in order to materially impede investigation by Public Procurement Regulatory Authority (PPRA) or any other appropriate authority appointed by Government of Kenya into allegations of a corrupt, fraudulent, coercive, or collusive practice; and/or threatening, harassing, or intimidating any party to prevent it from disclosing its knowledge of matters relevant to the investigation or from pursuing the investigation; or
 - acts intended to materially impede the exercise of the PPRA's or the appointed authority's inspection and audit rights provided for under paragraph 2.3 e. below.
- b) Defines more specifically, in accordance with the above procurement Act provisions set forth for fraudulent and collusive practices as follows:
 - "fraudulent practice" includes a misrepresentation of fact in order to influence a procurement or disposal processorthe exercise of a contract to the detriment of the procuring entity or the tenderer or the contractor, and includes collusive practices amongst tenderers prior to or after tender submission designed to establish tender prices at artificial non-competitive levels and to deprive the procuring entity of the benefits of free and open competition.
- c) Rejects a proposal for award of a contract if PPRA determines that the firm or individual recommended for award, any of its personnel, or its agents, or its sub-consultants, sub-contractors, service providers, suppliers and/ or their employees, has, directly or indirectly, engaged in corrupt, fraudulent, collusive, coercive, or obstructive practices in competing for the contract in question;
- d) Pursuant to the Kenya's above stated Acts and Regulations, may recommend to appropriate authority(ies) for sanctioning and debarment of a firm or individual, as applicable under the Acts and Regulations;
- Requires that a clause be included in Tender documents and Request for Proposal documents requiring(i) Tenderers (applicants/proposers), Consultants, Contractors, and Suppliers, and their Sub-contractors, Sub-consultants, Service providers, Suppliers, Agents personnel, permit the PPRA or any other appropriate authority appointed by Government of Kenya to inspect² all accounts, records and other documents relating to the procurement process, selection and/or contract execution, and to have them audited by auditors appointed by the PPRA or any other appropriate authority appointed by Government of Kenya; and
- f) Pursuant to Section 62 of the above Act, requires Applicants/Tenderers to submit along with their Applications/Tenders/Proposals a "Self-Declaration Form" as included in the procurement document declaring that they and all parties involved in the procurement process and contract execution have not engaged/will not engage in any corrupt or fraudulent practices.

¹For the avoidance of doubt, a party's in eligibility to be awarded a contract shall includee, without limitation, (i) applying for pre-qualification, expressing interest in a consultancy, and tendering, either directly or as a nominated sub-contractor, nominated consultant, nominated manufacturer or supplier, or nominated service provider, in respect of such contract, and (ii) entering into an addendum or amendment introducing a material modification to any existing contract.

² Inspections in this context usually are investigative (i.e., forensic) in nature. They involve fact-finding activities undertaken by the Investigating Authority or persons appointed by the Procuring Entity to address specific matters related to investigations/audits, suc has evaluating the veracity of an allegation of possible Fraud and Corruption, through the appropriate mechanisms. Such activity includes but is not limited to: accessing and examining a firm's or individual's financial records and information, and making copies thereof as relevant; accessing and examining any other documents, data and information (whether in hard copyor electronic format) deemed relevant for th einvestigation/audit, and making copies there of as relevant; interviewing staff and other relevant individuals; performing physical inspections and site visits; and obtaining third party verification of information.

FORM OF TENDER SECURITY-[Option 1-Demand Bank Guarantee]

Bei	neficiary:
	quest forTenders No:
	te:
TE	NDER GUARANTEE No.:
Gu	arantor:
1.	We have been informed that(here inafter called "the Applicant") has submitted o will submit to the Beneficiary its Tender (here inafter called" the Tender") for the execution ofunder Request for Tenders No("the ITT").
2.	Furthermore, we understand that, according to the Beneficiary's conditions, Tenders must be supported by a Tender guarantee.
3.	At the request of the Applicant, we, as Guarantor, hereby irrevocably undertake to pay the Beneficiary any sum or sums not exceeding in total an amount of() upon receipt by us of the Beneficiary's complying demand, supported by the Beneficiary's statement, whether in the demand itself or a separate signed document accompanying or identifying the demand, stating that either the Applicant:
(a)	has withdrawn its Tender during the period of Tender validity set forth in the Applicant's Letter of Tender ("the Tender Validity Period"), or any extension thereto provided by the Applicant; or
b)	having been notified of the acceptance of its Tender by the Beneficiary during the Tender Validity Period or any extension there to provided by the Applicant, (i) has failed to execute the contract agreement, or (ii) has failed to furnish the Performance.
4.	This guarantee will expire: (a) if the Applicant is the successful Tenderer, upon our receipt of copies of the contract agreement signed by the Applicant and the Performance Security and, or (b) if the Applicant is not the successful Tenderer, upon the earlier of (i) our receipt of a copy of the Beneficiary's notification to the Applicant of the results of the Tendering process; or (ii) thirty days after the end of the Tender Validity Period.
5.	Consequently, any demand for payment under this guarantee must be received by us at the office indicated above onor before that date.
	$\overline{[signature(s)]}$

Note: All italicized text is for use in preparing this form and shall be deleted from the final product.

FORMAT OF TENDER SECURITY [Option 2–Insurance Guarantee]

TENI	DER GUARANTEE No.:	
1.		(hereinafter called "the tenderer") has submitted its tender dated er] for the
2.	having our registered office at [Name of Procuring Entity] (herein: (Currency and guarantee amount) f Guarantor binds itself, its successor	ents that WE
3.	NOW, THEREFORE, THE CON	DITION OF THIS OBLIGATION is such that if the Applicant:
		uring the period of Tender validity set forth in the Principal's Letter of ty Period"), or any extension thereto provided by the Principal; or
	Validity Period or any exte agreement; or (ii) has failed	e acceptance of its Tender by the Procuring Entity during the Tender asion thereto provided by the Principal; (i) failed to execute the Contract to furnish the Performance Security, in accordance with the Instructions Procuring Entity's Tendering document.
	receipt of the Procuring Entity's its demand, provided that in its	immediately pay to the Procuring Entity up to the above amount upon first written demand, without the Procuring Entity having to substantiate lemand the Procuring Entity shall state that the demand arises from the events, specifying which event(s) has occurred.
4.	the contract agreement signed by is not the successful Tenderer, up	the Applicant is the successful Tenderer, upon our receipt of copies of the Applicant and the Performance Security and, or (b) if the Applicant on the earlier of (i) our receipt of a copy of the Beneficiary's notification of the Tendering process; or (ii)twenty-eight days after the end of the
5.	Consequently, any demand for pa above on or before that date.	ment under this guarantee must be received by us at the office indicated
	[Date]	[Signature of the Guarantor]
	[Witness]	[Seal]

Note: All italicized text is for use in preparing this form and shall be deleted from the final product.

FORM OF TENDER - SECURING DECLARATION

[T	he Bidder sl	nall complete this Form in accordance with the instructions indicated]
Da	ite:	[insert date (as day, month and year) of Tender Submission]
Te	nder No.:	[insert number of tendering process]
То	:	
1.	I/We unde	erstand that, according to your conditions, bids must be supported by a Tender-Securing Declaration.
2.	Purchaser of ourobli tender val Bid by the	pt that I/we will automatically be suspended from being eligible for tendering in any contract with the for the period of time of [insert number of months or years] starting on [insert date], if we are in breach gation(s) under the bid conditions, because we—(a) have withdrawn our tender during the period of idity specified by us in the Tendering Data Sheet; or (b) having been notified of the acceptance of our e Purchaser during the period of bid validity, (i) fail or refuse to execute the Contract, if required, or refuse to furnish the Performance Security, in accordance with the instructions to tenders.
3.	the earlier a) Our i	rstand that this Tender Securing Declaration shall expire if we are not the successful Tenderer(s), upon of: receipt of a copy of your notification of the name of the successful Tenderer; or days after the expiration of our Tender.
4.	the Joint V	restand that if Iam /we are/ in a Joint Venture, the Tender Securing Declaration must be in the name of Venture that submits the bid, and the Joint Venture has not been legally constituted at the time of bidding, r Securing Declaration shall be in the names of all future partners as named in the letter of intent.
Sig	gned:	
sol	e proprietor	r, etc.)
Na	me:	
bid	l for and on	behalf of: [insert complete name of Tenderer]
Da	ated on	

Appendix to Tender

Schedule of Currency requirements

Summary of currencies of the Tender for	[insert name o	f Section of the	Works]
•		_	

Name of currency	Amounts payable
Local currency:	
Foreign currency #1:	
Foreign currency #2:	
Foreign currency #3:	
Provisional sums expressed in local currency	[To be entered by the Procuring Entity]



SECTION V - BILLS OF QUANTITIES

A. Notes and Sample Items for Preparing a Bill of Quantities

- 1. These Notes for Preparing a Bill of Quantities are intended only as information for the Procuring Entity or the person drafting the Tender Documents. Priced Bills of Quantities shall be part and parcel of the Contract Documents.
- 2 The objectives and purpose of the Bills of Quantities are to provide sufficient information on the specifications, descriptions and quantities of Works to be performed to enable tenders to be prepared efficiently and accurately and when a contract has been entered into, to provide a priced Bill of Quantities for use in the periodic valuation of Works executed. Inorder to attain these objectives, Works should be itemized in the Bill of Quantities insufficient detail to distinguish between the different classes of Works, or between Works of the same nature carried outin different locations or in other circumstances which may give rise to different considerations of cost. Consistent with these requirements, the layout and content of the Bill of Quantities should be as simple and clear as possible.
- 3. The Bills of Quantities should be divided generally into the following sections:
 - a) Preambles
 - b) Preliminary items
 - c) Work Items
 - c) Daywork Schedule; and
 - d) Provisionalitems
 - e) Summary.

4. NOTES TO PREPARING PREAMBLES

- 4.1 The Preambles should include only those items that constitute the cost of the works but would not be priced separately as they are expected to be included in the unit prices. Care should be taken to ensure that these items are not are petition of the conditions of contract. The Preambles should indicate the inclusiveness of the unit prices and should state the methods of measurement that have been adopted in the preparation of the Bill of Quantities, that are to be used for the measurement of any part of the Works. The units of measurement and abbreviations should be defined and any mandatory national units defined and described. The methods of and procedure for re- measurement should be described in the Preambles.
- 42 Units of Measurement The following units of measurement and abbreviations shall be used, unless other national units are mandatory in Kenya.

Unit	Abbreviation	Unit	Abbreviation
cubic meter	m³ or cu m	millimetre	mm
hectare	ha	month	mon
hour	h	number	nr
kilogram	kg	square meter	$m^2 or sq m$
lump sum	ls	square millimeter	mm ² or sq mm
meter	m	week	wk
metric ton	t		

- The Bills of Quantities shall be read in conjunction with the Instructions to Tenders, General and Special Conditions of Contract, Technical Specifications, and Drawings.
- 44. The quantities given in the Bills of Quantities are estimated and partly provisional and are given to provide a common basis for tendering. The basis of payment will be the actual quantities of work ordered and carried out, as measured by the Contractor and verified by the Architect and valued at the rates and prices tender in the priced

Bills of Quantities, where applicable, and otherwise at such rates and prices as the Architect may fix within the terms of the Contract.

- 45. The rates and prices tender in the priced Bills of Quantities shall, except in so far as it is otherwise provided under the Contract, include all Constructional Plant, labour, supervision, materials, erection, maintenance, insurance, profit, taxes, and duties, together with all general risks, liabilities, and obligations set out or implied in the Contract.
- 46. Arateorprice shall be entered against each item in the priced Bill of Quantities, whether quantities are stated or not. The cost of Items against which the Contractor has failed to enter a rate or price shall be deemed to be covered by other rates and prices entered in the Bill of Quantities.
- 4.7. The whole cost of complying with the provisions of the Contract shall be included in the Items provided in the priced Bills of Quantities, and where no Items are provided, the cost shall be deemed to be distributed among the rates and prices entered for the related Items of Work.
- 48. General directions and descriptions of work and materials are not necessarily repeated nor summarized in the Bills of Quantities. References to the relevant sections of the Contract documents shall be made before entering prices against each item in the priced Bills of Quantities.
- 49 Provisional Sums and contingency sums included and so designated in the Bills of Quantities shall be expended in whole or in part at the direction and discretion of the Architect in accordance with Sub-Clause 13.5 and Clause 13.6 of the General Conditions of contract.
- 4.10 In preparing the Bills of Quantities, notes should be removed as they are intended to guide the person preparing the Tender Documents. The Contractor must allow in his rates for any costs associated with and complying with the requirements in the Preambles.
- Should a tenderer/contractor not price any item in any section of the Bills of Quantities including Preliminary items, it will be assumed that he/she has spread its cost in other areas that he/she will have priced. Therefore, the itemor items will be executed without any additional costs or without being treated like variations.

5. NOTES ON PREPARING BILLS OF QUANTITIES

- 5.1 The <u>Preliminary Items</u> should be limited to tangible items that should be priced by the tenderer, are identifiable and can be priced separately and included in the interim valuations precisely. Such items may include such items as site office, notice boards, and other temporary works, otherwise items such as security for the Works which are primarily part of the Contractor's obligations should be included in the Contractor's rates.
- 52 The work items in the Bills of Quantities should be grouped into sections to distinguish between those parts of the Works which by nature, location, access, timing, or any other special characteristics may give rise to different methods of construction, or phasing of the Works, or considerations of cost. Such groups could be ground excavations, structures, external works, services, etc. General items common to all parts of the Works may be grouped as a separate section in the Bill of Quantities.
- Quantities should be computed net from the Drawings, unless directed otherwise in the Contract, and no allowance should be made for bulking, shrinkage or waste. Quantities should be rounded upwhere appropriate.
- Where the measured items a redeemed not to be exact because of the likelihood that the scope can change during the execution of the works, such items could be subject to re-measurement, the word "provisional" should be used to identify such cases. Where whole sections of the work items fall in this class, for example foundations, they should be labelled "Provisional Quantities" or "Provisional Items" so that the Tenderer/Contractor is advised up front that such items are subject to re-measurement to done before such work is cover-up.
- All items that have not been measured and therefore not subject tot enders pricing should be listed in the Bills of Quantities as **Provisional Sums** for particular item or class of Work, which may be subject to a nominated subcontract or separate measurements at a later date during the execution of the works. For example, if it is deemed not possible to measure electrical works before going to tender because detail designs are not ready, a provisional sum can be allowed in the Bills of Quantities for "Installation of Electrical Works" to be executed later when actual design details are completed. To the extent not covered above, there should be in the Bills of Quantities a general provision for physical and financial contingencies made as a "Provisional Sum for

- Contingencies" and "Provisional Sum for Fluctuations". The inclusion of such provisional sums often facilitates budgetary approval by avoiding the need to request periodic supplementary approvals as the future need arises.
- Provisional sums to cover specialized works normally carried out by Nominated Sub Contractors should be avoided and instead Bills of Quantities of the specialized Works should be included as a section of the main Bills of Quantities to be priced by the Main Contractor. The Main Contractor should be required to indicate the name(s) of the specialized firms he proposes to engage to carry out the specialized Works as his approved domestic sub-contractors. Only provisional sums to cover specialized Works by statutory authorities should be included in the Bills of Quantities.
- 5.7 A Daywork Schedule should be included if the probability of unforeseen work, outside the items included in the Bill of Quantities, is relatively high. To facilitate checking by the Procuring Entity of the realism of rates quoted by the tenderers, the Daywork Schedule should normally comprise:
 - i) A list of the various classes of labor, and materials for which basic.
 - ii) Daywork rates and prices for various categories of labor are to be inserted by the tenderer, together with a statement of the conditions under which the Contractor will be paid for Work executed on a Daywork basis.
 - iii) A percent a get o be entered by the tenderer agains teach basic Day work item.
 - iv) Subtotal amount for labor, materials and plant representing the Contractor's profit, overheads, supervision and other charges.
- The Summary should contain a tabulation of the separate parts of the Bills of Quantities carried forward, with provisional sums for Daywork, Provisional sums and Contingencies, and provision for Total Costing. The last line should allow for tenderer to indicate any discounts before arriving at a total cost carried forward to the Form of Tender.

BILLS OF QUANTITIES

(a) Preambles

1. The method of measurement of completed work for payment shall be in accordance with [insert the name of a standard reference guide, or full details of the methods to be used].

2.	The Site is situated in (provide full description)	where the site is situated, coordinates from the	nearest known
	landmark like a town and its size)	It is approximately	Kilometers from
	Nairobi. Access to the site shall be through		

Which is an existing public road. Any damage caused to the surfaces of this road shall be made good at the Contractor's expense. The Contractor shall visit the site and acquaint itself with its nature and position, the nature of the ground, substrata and other local conditions, positions of existing power, water and other services, access roads or any other limitations that might affect his cost or progress. No claim for extras shall be considered on account of lack of knowledge in this respect.

- 3. The Contractor shall obtain the Architect's approval on the siting of all temporary buildings, spoil heaps, temporary access path, and storage of materials. The Contractor shall also obtain the Architect approval and direction regarding the use of any materials found on the Site.
- 4. The drawings used in the preparation of these Bills of Quantities can be inspected at the offices of the Procuring Entityor Procuring Entity's Representative during normal working hours. Two sets of the Working Drawings shall be provided to the contractor but additional copies shall be provided at a cost to be determined by the Engineer.
- 5. The Contractor shall allow for the payment of all bank charges in connection with the procurement of Bank Guarantees and stamp charges in connection with this contract Agreement.
- 6. The Contractor shall carry out the various sections of the Works in such an order as the Architect May direct. The Procuring Entity reserves the right to occupy the Works by sections on completion provided that such occupation is considered to be both practical and reasonable and will not interfere with the Works. The Contractor shall allow any costs associated with such occupation.
- 7. The main Contractor will be fully responsible for paying his Sub-Contractor but the Procuring Entity reserves the right in very exceptional circumstances to make such payments direct in the interests of the project where the completion thereof might be jeopardized by any dispute or vicariousness between the Contractor and the Sub-Contractor involve.
- 8. The Contractor shall complete and deliver the Works in the period inserted in the Form of Tender as his time for completion of the Works from the date for Possession, to be agreed with the Engineer. The Contract Period is presumed to have been calculated making due allowance for seasonal inclement weather conditions. Noclaimfor extension of time due to the normal in clement weather for this area shall be entertained.
- 9. The Contractor shall, upon receiving instructions to proceed with the Works, draw up a Programme and Progress Chart setting out the order in which the Works are to be carried out, with the appropriate dates there of. This Chart shall be agreed with the Architect and no deviation from the order set out in it will be permitted without the written consent of the Engineer. The Contractor will be responsible for arranging the above programme with all his sub-Contractors and Specialties. The Contractor shall allow in his rates for carrying out this exercise, and for updating it as required.
- 10. The Contractor shall submit to the Architect on the first day of each week or such longer period as the Architect from time to time direct, a Progress Report and any information for the proceeding period, showing the progress during the period and the up-to-date cumulative progresson all important items of each section or portion of the Works.
- 11. The Contractor shall arrange for photographs of the Site to be taken by a professional photographer approved by the Engineer. The Photographs shall provide a record of the Site and adjacent are as prior to the commencement of the Works and shall cover such portion of the works in progress and completion as the Architect shall direct. All prints shall be full plate size, unmounted, and marked on the reverse side with the date of exposure, identification reference and brief description. The copyright of all photographs shall be vested in the Procuring Entity. The negatives and four prints from each negative shall be delivered to the Architect within two weeks of exposure.

- 12. Figured dimensions are to be followed in preference to dimensions scaled from the Drawings, but whenever possible dimensions are to be taken on the Site or from the buildings. Before any work is commenced by Sub-Contractors or Specialist Firms, dimensions must be checked on the site comparable dimensions shown on the drawings. The Contractor shall be responsible for the accuracy of such dimensions.
- 13. Prior to commencement of any work the Contractor is to ascertain from the relevant Authorities the exact position, depth and level of all existing electric cables, waterpipes or other services in the are and he shall make whatever provisions may be required by the Authorities concerned for the support and protection of such services. Any damage or disturbance caused to any services shall be reported immediately to the Architect and the relevant Authority and shall be made good to their satisfaction at the Contractor's expense. Where appropriate the Contractor shall open up the ground in advance of the main work by hand digging if necessary, to locate precisely the position and details of the services which are likely to affect his operations.
- 14. The Contractor shall include in his prices for the transport of materials, workmen, etc./, to and from the site of the proposed works, at such hours and by such route as are permitted by the Authorities.
- 15. The Contractor will be required to make good, at his own expense and damage he may cause to the present road surface and pavements within or beyond the boundary of the Site, during the period of the works. All existing paths, storm water channels, etc., that may be destroyed or damaged during the progress of the Works shall be reinstated by the Contractor to the satisfaction of the Engineer.
- 16. The Contractor is to allow for complying with all instructions and regulations of the Police Authorities.
- 17. All water shall be fresh, clean and pure, free from earthly, vegetable or organic matter, acid or alkaline substance in solution. The Contractor shall provide at his own risk and cost all water for use in connection with the Works, (including works of sub–contractors). If need be, he shall make arrangements with the Local Water Authority for the installation of a separate meter for all water used by him throughout the Contract and pay all cost and fees in connection therewith. He shall also provide temporary storage tanks and tubing, etc., as may be necessary, and clear away at completion.
- 18. The Contractor shall provide all artificial lighting and power for his own use on the Works, (including Sub Contractor's) including all temporary connections, wiring, fittings, etc., and clearing away on completion. The Contractor shall pay all fees and obtain all permits in connection there with.
- 19. The Contractor shall constantly keep on the Works a Literate English-speaking Agent or Representative, competent and experienced in the kind of work involved, who shall given is whole time to the superintendence of the works. (Including works of sub contractors). Such Agent or Representative shall receive on behalf of the Contractordirections and instruction from the Engineer, and such directions and instructions shall be deemed to be given to the contractor in accordance with the Conditions of Contract. The Agent shall not be replaced without the specific approval of the Engineer.
- 20. The Contractor shall ensure that the safety of his work people and all authorized visitors to the site are protected at all times. In particular, there shall be the proper provision of guard–rails to scaffolding, protection against falling materials, tools on site, dust, nail and other sharp objects. The site shall be kept tidy and clear of dangerous rubbish. The Architect shall be empowered to suspend work on site should it be considered this condition is not being observed and no claim arising from such suspension will be allowed.
- 21. The are as available to the Contractor for workyards, offices and other facilities shall be directed by the Architect and any existing features to remain shall be protected from damage throughout the Contract Period and handed back in good condition when they are vacated at the end of the Contract. If additional areas are required, the contractorshallsourcethenatowncost.
- 22. The Contractor shall give the Architect reasonable notice of the intention to set out or take levels for any part of the Works so that arrangements may be made for checking the work. The accuracy of setting out and leveling shall be within the tolerances specified in the Specifications or on the Drawings. The checking of setting out or leveling by the Architect shall not relieve the Contractor of his duties or responsibilities under the Contract.
- 23. The Contractor must take steps necessary to safe guard and shall beheld fully responsible for any damage caused to existing and adjacent property, including buildings that are not a subject of demolition. He shall make good at his own cost damage to persons and property caused there on, and he shall indemnify the Procuring Entity against any loss or claim that may arise.

- 24. The Contractor shall take such steps and exercise such care and diligence as to minimize nuisance arising from dust, noise or any other cause to the occupiers of the existing and adjacent property. He must provide such temporary and special screens and tarpaulins or gummy bags, hoarding, barriers, warning signs etc. as he considers necessary and sufficient for the protection of the existing and adjacent property and or prevention of nuisance etc. as directed by Engineer.
- 25. The Contractors attention is drawn to the standards levy order which was amended on 15thOctober 1998.Legal notice No.154 of 1998. The Contractor is required to pay a monthly level of 0.2% of his factory price of construction works with effect from January 1999. Tenderer shall allow for this in the build-upo f his rates.
- 26. The Contractor shall provide temporary sheds, offices meshrooms, sanitary, accommodation and other temporary buildings for the use of the contractor and sub-contractors, including lighting furniture equipment and attendance.
- 27. Contractor shall provide/build labor camp sat areas to be agreed with the Engineer. Labor camps shall be complete with sanitary accommodation and fencing gates.
- 28. The Contractor must provide the necessary toilet facilities to the requirement and satisfaction of the Health Authorities and maintain the same in a thoroughly clean and sanitary condition and pay all conservancy fees during the period of the Works and remove when no longer required.
- 29. The Contractor shall provide at his own risk and cost all watching and lighting as necessary to safeguard the Works, Plant and materials against damage and theft.
- 30. The Contractor shall provide all necessary hoists, tackle, plant, equipment, vehicles, tools and appliances of every description for the due and satisfactory completion of the Works and shall remove the same on completion. All such plant, tools and equipment shall comply with all regulations in force throughout the period of the Contract and shall be altered or adopted during the Contract period as may be necessary to comply with any amendments in or additions to such regulations.
- 31. Provide, erect and maintain all necessary scaffolding, sufficiently strong and efficient for the due performance of the works, including Sub-Contract Works, provide special scaffolding as required by Sub-Contractors, alter and adopt all scaffolding as and when required during the Works, and remove on completion. No scaffolding is measured here in after and the Contractor must allow in his rates for this.
- 32. The Contractor shall take all necessary precautions such as temporaryf encing, hoarding fans, planked footways, guard–rails gantries screen, etc., for the safe custody of the Works, materials and public protection and adjacent properties.
- 33. Cover up all and protect from damage, including damage from in clement weather, all finished work and unfixed materials, including that of Sub-Contractors, etc., to the satisfaction of the Architect until the completion of the Contract.
- 34. The Contractor shall, after completion of the works, at his own expense, remove and clear away all surplus excavated demolition materials, plant, rubbish and unused materials and shall leave the whole of the Site and Works in a clean and tidy state to the satisfaction of the Engineer, sheds, camps, etc. Particular care shall be taken toleavecleanallfloors and windows and tore move all paint and cement all rubbis hand dirt as it accumulates. The Contractor is to find his own dump and shall pay all charges in connection there with.
- 35. Concrete test cubes shall be prepared in a set of three, as described including testing fees, labor and materials, making molds, transport, handling, etc. Allow in your rates for making at least four cubes on each occasion, from different batches; the concrete being taken from the point of deposit.
- 36. The Contractors hall furnish at the earliest possible opportunity before work commences, and at his own cost, any samples of materials and workmanship that may be called for by the Architect for the approval or rejection, and any further samples in the case of rejection, until such samples are approved by the Engineer. Such samples, when approved, shall be the minimum standard for the work to which they apply. The proceduref or submitting samples of materials for testing or approval and the method of marking for identification shall be as laid down by the Engineer. The Contractor shall allow in his Tender for such samples and tests, including those in connection with his Sub-Contractors work.
- 37. The Contractors attention is drawn to the Finance Bill of the year 2000/2001 on withholding tax on contractual payment section 35(7)(i)(ii) which became effective on 1st July 2000. A 3% withholding tax will be applicable

- to all in terim payments exceeding Kshs...... for work done in respect of building or civil works. The contractor shall allow for any costs arising resulting there from in the build-up of rates.
- 38. Blasting will only be allowed with the express permission of the Architect in writing. All blasting operations shall be carried out at the Contractor's sole risk and cost, in accordance with any Government regulations in force for the time being, and any special regulations laid down by the Architect governing the use and storage of explosives.
- 39. The National Construction Authority is a state corporation established under the national construction authority Act No.14 of 2011. The broad Mandate of the Authority is to over see the construction industry and coordinate its development. The National Construction Authority Regulations 2014 with an effective date of 6th June 2014, regulation 25, Allow 0.5% of the tender sum/contract sum for construction levy.
- 40. The Contractor attention is drawn to Finance Bill of 1993 where VAT was introduced in all contracts for construction services. The tenderer is also drawn to VAT Act Cap 476 clause 19(9). The tenderer must allow for VAT 1.19 as instructed else where.
- 41. The contractor shall allow and pay for all insurance to cover risks and indemnities required Items 17 and 18 of the Conditions of contract and also specified in the Special Conditions of Contract.

BILL NO. 1 - PRELIMINARY ITEMS

TTEM	DESCRIPTION	AMOUNT
ITEM No.		
1.	The Contractor shall provide, or erect and maintain an approved lock-up office for the sole use of the Architect and his own site staff. The office, which will have a total floor area of not less thansquare metres, will be divided into two separate interconnected offices. Services to be provided shall include a telephone, water sanitary and electrical supply and drainage. The offices shall be supplied with furniture and equipment that shall include: 4 No. desks with chairs; 1 No. large table with sufficient number of chairs; drawing table along the full length of one side with plan drawers and drawing stools: 4 No. waste paper baskets: sufficient number of pin boards: and any additional furniture and fittings as may reasonably be required during the Contract period. The Contractor shall provide the Architect and site staff with computer sets or laptops, printers and telephones all that are necessary for project use. The office furniture and equipment shall all be to the approval of the Engineer. The Contractor shall also provide all labor, equipment and consumable stores equipment throughout the currency of the contract.	
2	[OPTIONAL] Contractor shall provide a house for Engineers site agent, which shall be one bedroomed temporary house with a sitting room, toilet, bathroom and a kitchen complete with electrical and sanitary installations and provide maintenance and paying of bills of water and electricity up to and including end of the contract period.	
3	Provide a signboard not less than square meters in size of a design type, and with lettering and coloring and in a position approved by the Engineer. The signboard shall be for the display of the Main Contractor's name and the names of all his Sub-Contractors, with the Procuring Entity's name painted thereon. All Consultants names be printed in letters not exceeding 50 mm high. No other signboard or advertising shall be allowed. The signboard shall be fully maintained during the Contract Period and shall be pulled down and removed at the end of the contract.	
4	Add others (if any)	
5		
6		
	TOTAL CARRIED TO GRAND SUMMARY	

BILL NO. 2: WORK ITEMS

(organized appropriately into work sections, such as foundations, walls/structure, finishes, doors and windows, mechanical installations. etc.

Bill No 2 - (Name of Section e.g. Foundations).

Item no.	Description	Unit	Quantity	Rate	Amount
	l Bill No. 2 (carried forward to S				

Bill No. 3: Schedule of Daywork Rates - Labor

Item no.	Description	Unit	Nominal quantity	Rate	Amount
	Subtotal				
	Allow percent ^a of Subtotal for Contractor's overhead, profit, etc., in accordance with paragraph 3 (b) above.				
	Total for Daywork (carried forward to Dayw	ork Sumr	mary, p)		

a. To be entered by the Tenderer.

Bill No. 4: Schedule of Daywork Rates - Materials

Item no.	Description	Unit	Nominal quantity	Rate	Extended amount
_					
	Subtotal				
	Allow percent a. of Subtotal for Controprofit, etc., in accordance with paragraph 4				
	Total for Daywork: Materials (carried forw			nary, p.	

a. To be entered by the Tenderer.

Bill No. 5: Schedule of Daywork Rates - Contractor's Equipment

Item no.	Description	Nominal quantity (hours)	Basic hourly rental rate	Extended amount
	Allow _ percent a of Subtotal for			
	Contractor's overhead, profit, etc., in			
	accordance with paragraph 5 above.			
Total for	Daywork: Contractor's Equipment (carried fo	rward to Daywork S	ummary, p)	

a. To be entered by the Tenderer.

Bill No. 6: Daywork Summary

	Amount ^a	% Foreign	Currency
1. Total for Daywork: Labor			
2. Total for Daywork: Materials			
3. Total for Daywork: Contractor's Equipment			
Total for Daywork (Provisional Sum) (carried forward to			
Summary of Bills of Quantities, p)			

Bill No. 7: Provisional Sums

Bill no.	Item no.	Description	Amount
1			
2			
3			
4			
etc.			
Total for S	Specified Pro	visional Sums (carried forward to Grand Summary	

GRAND SUMMARY

SUMMARY ITEMS	Page	Amount
Bill No. 1: Preliminary Items		
Bill No. 2: Work Items		
Bill No 3: Daywork Summary		
Bill No 4: Provisional Sums		
Subtotal of Bills No 1-4		
Allow for any Discounts i		
TOTAL TENDER PRICE Carried forward to Form of Tender		

(i) If a percentage used, it should be indicated on which Bill No. items but on Bill No.4 – Provisional S

PART 2 - WORKS' REQUIREMENTS

PROPOSED COMPLETION WORKS AT BIBIRIONI LEVEL IV HOSPITAL BLOCK

BILLS OF QUANTITIES

MAY, 2024.

PRELIMINAR	RIES		

ITEM	DESCRIPTION	AMOUNT
	BILL NO. 1	
	PARTICULAR PRELIMINARIES PRICING ITEMS OF	
A	<u>PRELIMINARIES</u>	
	Prices SHALL BE INSERTED against items of preliminaries in the tenderer's priced Bills of Quantities and Specification. The Contractor is	
	advised to read and understand all preliminary items.	
В	FLOOR AREAS	
	The total gross floor area is approximately Square Metres. The total gross floor area is given without warranty but for guidance only.	
C	<u>MEASUREMENTS</u>	
	In the event of any discrepancies arising between the Bills of Quantities and the actual works, the site measurements shall generally take precedence. However, such discrepancies between any contract documents shall immediately be referred to the PROJECT MANAGER in accordance	
	with Clause 22 of the Conditions of Contract. The discrepancies shall thenbe treated as a variation and be dealt with in accordance with Clause 22 of the said Conditions.	
D	FIRM PRICE CONTRACT	
	This is a firm price contract and the Contractor must allow in his tenderrates for any increase in the cost of labour and/or materials during the	
	currency of the contract.	
Е	PRICING RATES	
	The tenderer shall include for all costs in executing the whole of the works, including profits, taxes, materials, labour, tools, transport, replacing damaged items, fixing all to comply with the said Conditions of Contract.	
	CARRIED TO COLLECTION	

ITEM	DESCRIPTION	AMOUNT
A	DESCRIPTION OF THE WORKS	
	The main works entail construction and completion of the Bibirioni Level IV Hospital Block	
	This includes but not limited to construction of structural columns, beams, floor slab, installation of windows and doors and floor wall and ceiling finishes and waterproofing.	
	Masonry walls will plastered and painted. External walls will be keyed and painted in exterior paint.	
	Roofing is in structural steel members and galvanised iron sheet covering	
	External doors and windows are in steel casement. Other doors are pannelled, flush doors and aluminium	
	Floor finishes are in terrazzo paving and granito tiles	
	Ceilings are in plaster and paint, and acoustic boards	
	Balustrading and railing are in mild steel	
	Electrical works include supply and installation of all electric fittings in accordance with engineer's directions.	
	Mechanical works include supply and installation of all sanitary fittings, plumbing and drainage, in accordance with engineer's directions.	
	CARRIED TO COLLECTION	

ITEM	DESCRIPTION	AMOUNT
A	LOCATION OF SITE	
	The site of the proposed works is situated at Bibirioni The Contractor shall be deemed to have verified for themselves following:-	
	 (a) The nature of the site (b) The amount of clearing and cutting and fillings and therefore ready with the right equipment. (c) The nature of existing communication by road or otherwise. 	
	(d) The availability of land for the erection and positioning of all temporary structures, plant and materials necessary for the execution of the works.	
	No claim will be allowed for travelling or other expenses, which may be incurred by the contractor in visiting the site or preparing the tender for the works.	
В	CLAIMS	
	It shall be a condition of this contract that upon it becoming reasonably apparent to the Contractor that he has incurred losses and/or expenses due to any of the contract conditions, or by any other reason whatsoever, he shall present such claim or intent to claim notice to the PROJECT MANAGER within the contract period. No claims shall be entertained upon the expiry of the said contract period.	
С	PAYMENTS	
	The tenderer's attention is drawn to the fact that the GOVERNMENT pays for work done and materials delivered to site: all in accordance with Clause 23 of the Conditions of Contract agreement. In order to facilitate this, a list of the general component elements for the works is given in at the summary page of these specifications and the tenderer is requested to break down his tender sum commensurate to the said elements.	
D	<u>SIGNBOARD</u>	
	Allow for providing, erecting, maintaining throughout the course of the Contract and afterwards clearing away a signboard as designed, specified and approved by the Project Manager.	
	CARRIED TO COLLECTION	

ITEM	DESCRIPTION	AMOUNT
A	LABOUR CAMPS	
	The Contractor shall not be allowed to house labour on site. Allow for transporting workers to and from the site during the tenure of the contract.	
В	<u>SECURITY</u>	
	The Contractor shall allow for providing adequate security for the works, stores, materials, plant and the workers, both his own and sub-contractors in the course of execution of this contract. No claim will be entertained from the Contractor for not maintaining adequate securityagainst theft, loss or damage and the protection of the public.	
С	URGENCY OF THE WORKS	
	The Contractor is notified that these "Works are Urgent" and should be completed within the period state in these Particular Preliminaries. The Contractor shall allow in his rates for any costs he deems that he/she	
	may incur by having to complete the works within the stipulated contract period.	
D	PAYMENT FOR MATERIALS ON SITE	
	All materials for incorporation in the works must be stored on site before payment is effected, unless specifically exempted by the 'PROJECT MANAGER'. This is to include materials of the Contractor, Nominated Sub-Contractors and Nominated Suppliers.	
Е	EXISTING PROPERTY AND SERVICES	
	Prior to the commencement of any work, the Contractor is to ascertain from the relevant authority the exact position, depth and level of all existing services in the area and he/she shall make whatever provisions may be required by the authorities concerned for the support, maintenance and protection of such services.	
	The Contractor shall take every precaution to avoid damage to all existing property including roads, cables, drains and other services and he will be held responsible for and shall make good all such damage arising from the execution of this contract at his own expense to the satisfaction of the PROJECT MANAGER	
	CARRIED TO COLLECTION	

ITEM	DESCRIPTION	AMOUNT
A	CONTRACT COMPLETION PERIOD	
	The contract completion period in accordance with condition 31 of the Conditions of Contract must be adhered to. The 'PROJECT MANAGER' shall strictly monitor the Contractor's progress in relation to the progress chart and should it be found necessary the 'PROJECT MANAGER' shall inform the Contractor in writing that his actual performance on site is not satisfactory. In all such cases the Contractor shall accelerate his rate of performance production and	
В	MATERIALS FROM DEMOLITIONS	
	Any materials arising from demolitions and not re-used shall become remain the property of the client. The Contractor shall allow in his rates the cost of assembling and keeping them in the client's premises.	
С	TENDER DOCUMENTS	
	Tender documents are as listed in Clause 2.1 of the Instruction to Tenderers Page STD/8.	
D	DELIVERY OF TENDER	
	Tenders and all documents in connection therewith, as specified above must be delivered in the addressed envelope which should be properly sealed and deposited at the offices as specified in the letter accompanying these documents or as indicated in the advertisement. Tenders will be opened at the time specified in the letter accompanying these Tender Documents or as indicated in the advertisement. Tenders delivered/received later than the above time will not be opened.	
	CARRIED TO COLLECTION	

ITEM	DESCRIPTION	AMOUNT
A	VALUE ADDED TAX	
	The Contractor's attention is drawn to the Legal Notice in the Finance Act part 3 Section 21(b) operative from 1st September,1993 which requires payment of VAT on all contracts. The Contractor should therefore include allowance in his rates and prices for VAT and any other Government taxes currently in force. The contractor to update themselves on the	
В	AMENDMENTS TO TENDERING INSTRUCTIONS	
	a) Clause 3.6 of the Instructions to Tenderers has been amended to read;	
	Tenders shall remain valid for a period of One Hundred and Twenty(120) days from the date of Tender Opening, and not Ninety (90) days. All tenderers are advised to note this amendment when filling the Form of Tender.	
	b) Clause 3.8 of the Instructions to Tenderers will hence be qualified and interpreted to mean; "Bid Bond/Tender Security, which must be from an established and approved institution, shall remain valid for a period of One Hundred and Fifty (150) days from the date of Tender Opening",i.e, it is still Thirty (30) days beyond the Tender Validity Period.	
_		
	CARRIED TO COLLECTION	

ITEM	DESCRIPTION	AMOUNT
	PROJECT MANAGEMENT EXPENSES NOTES ON DISBURSEMENT OF FUNDS	
A B	Provide a Provisional Sum of Kenya Shillings Five Hundred Thousand (Kshs 500,000/=) only for Project Managers Stationery and Office Equipment Allow for Contractor's profit, taxes, overheads and expenses (%)	
С	Provide a Provisional Sum of Kenya Shillings Two Million only (Kshs 2,000,000/=) only for Project Management Allowances and Expenses	
D	Allow for Contractor's profit, taxes, overheads and expenses (%)	
E F	Provide a Provisional Sum of Kenya Shillings Five Hundred Thousand (Kshs 500,000/=) only for Technical Training Allow for Contractor's profit, taxes, overheads and expenses (%)	
	CARRIED TO COLLECTION	

ITEM	DESCRIPTION	AMOUNT
A	PARTICULAR INSERTIONS TO BE MADE IN APPENDIX TO CONTRACT AGREEMENT	
	The following are the insertions to be made in the appendix to the Contract Agreement:-	
	1. Period of Final measurements - Three (3) Months from Practical Completion	
	2. Defects Liability Period - Six (6) Months from Practical Completion	
	3. Date for Possession – Within 14 days from the contract signing date	
	4. Date for Completion52	
	5. Liquidated and Ascertained Damages - At the rate of Kshs 50,000.00 per calendar week or part thereof	
	6. Prime Cost for which the contractor desires to tender	
	7. Period of issuing Interim Certificates - Monthly	
	8. Period of Honouring Certificates - Thirty (30) Days	
	9. Percentage of Certificate value retained - 10%	
	CARRIED TO COLLECTION	

ITEM	DESCRIPTION	AMOUNT
PAR	ΓICULAR PRELIMINARIES	
COL	LECTION	
	Brought Forward from Page No. PP/1	
	Brought Forward from Page No. PP/2	
	Brought Forward from Page No. PP/3	
	Brought Forward from Page No. PP/4	
	Brought Forward from Page No. PP/5	
	Brought Forward from Page No. PP/6	
	Brought Forward from Page No. PP/7	
	Brought Forward from Page No. PP/8	
CAD	RRIED FORWARD TO GRAND SUMMARY	

ITEM	DESCRIPTION	AMOUNT
	SECTION NO. 1 PRELIMINARIES BILL NO. 2 GENERAL PRELIMINARIES	
A	PRICING OF ITEMS OF PRELIMINARIES AND PREAMBLES	
	Prices will be inserted against items of Preliminaries in the Contractor's priced Bills of Quantities and Specification. The Contractor shall be deemed to have included in his prices or rates for the various items in the Bills of Quantities or Specification for all costs involved in complying with all the requirements for the proper execution of the whole of the works in the Contract.	
В	ABBREVIATIONS Throughout these Bills, units of measurement and terms are abbreviated and shall be interpreted as follows:-	
	m3/C.M. Shall mean square metre m2/S.M. Shall mean linear metre m/L.M. Shall mean Millimetre Kg. Shall mean Kilogramme No. Shall mean Number Prs. Shall mean Pairs B.S. Shall mean the British Standard Specification Published by the British Standards Institution, 2 Park Street, London W.I England. Ditto Shall mean the whole of the preceding description except as qualified in the description in which it occurs. m.s. Shall mean measured separately. a.b.d Shall mean as before described. P.M. Shall mean Project Manager	
	CARRIED TO COLLECTION	

ITEM	DESCRIPTION	AMOUNT
A	The Employer is: COUNTYGOVERNMENT OF KIAMBU of P.O. BOX 2344-00900 KIAMBU.	
В	PROJECT MANAGER The term "P.M." wherever used in these Bills of Quantities shall be deemed to imply the "Project Manager" as defined in Condition 1 of the Conditions of Contract or such person or persons as may be duly authorised to represent him on behalf of the Government. This shall be the: County Works Office, P.O. Box 189-00900, Kiambu.	
С	ARCHITECT The term "Architect" shall be deemed to mean "The P.M." as defined above	
D	OUANTITY SURVEYOR The term "Quantity Surveyor" shall be deemed to mean "The P.M." as defined above	
Е	ELECTRICAL ENGINEER The term "Electrical Engineer" shall be deemed to mean "The P.M." as defined above	
F	MECHANICAL ENGINEER The term "Mechanical Engineer" shall be deemed to mean "The P.M." as defined above	
G	STRUCTURAL ENGINEER The term "Structural Engineer" shall be deemed to mean "The P.M." as defined above	
	CARRIED TO COLLECTION	

ITEM DESCRIPTION **AMOUNT** FORM OF CONTRACT A The Form of Contract shall be as stipulated in the Republic of Kenya's Standard Tender Document for Procurement of Building Works(2006) Edition) included herein. The Conditions of Contract are also included herein В **BOND** The Contractor shall find and submit on the Form of Tender an approved insurance company or bank who will be willing to be bound the Government in an amount equal to Five per cent (5 %) of the Contract amount for the due performances of the Contract up to the date of completion as certified by the PROJECT MANAGER and who will, when and if called upon, sign a Bond to that effect on the relevant standard form included herein. (without the addition of any limitations) on the same day as the Contract Agreement is signed, by the Government, the Contractor shall furnish within seven days another Surety to the approval of the Government. \mathbf{C} PLANT, TOOLS AND VEHICLES Allow for providing all scaffolding, plant, tools and vehicles required for the works except in so far as may be stated otherwise herein and except for such items specifically and only required for the use of nominated Sub-Contractors as described herein. No timber used for scaffolding, formwork or temporary works of any kind shall be used afterwards in the permanent work. D TRANSPORT. Allow for transport of workmen, materials, etc., to and from the site at such hours and by such routes as may be permitted by the competent authorities. E **MATERIALS AND WORKMANSHIP** All materials and workmanship used in the execution of the work shall be of the best quality and description unless otherwise stated. The Contractor shall order all materials to be obtained from overseas immediately after the Contract is signed and shall also order materials to be obtained from local sources as early as necessary to ensure that they are onsite when required for use in the works. The Bills of Quantities shall not be used for the purpose of ordering materials. CARRIED TO COLLECTION

ITEM	DESCRIPTION	AMOUNT
A	SIGN FOR MATERIALS SUPPLIED The Contractor will be required to sign a receipt for all articles and materials supplied by the PROJECT MANAGER at the time of taking deliver thereof, as having received them in good order and condition, and will thereafter be responsible for any loss or damage and for replacements of any such loss or damage with articles and/or materials which will be supplied by the PROJECT MANAGER at the current market prices including Customs Duty and V.A.T., all at the Contractor's own cost and expense, to the satisfaction of the PROJECT MANAGER	
В	STORAGE OF MATERIALS The Contractor shall provide at his own risk and cost where directed on the site weather proof lock-up sheds and make good damaged or disturbed surfaces upon completion to the satisfaction of the PROJECT MANAGER Nominated Sub-Contractors are to be made liable for the cost of any storage accommodation provided especially for their use.	
С	SAMPLES The Contractor shall furnish at his own cost any samples of materials or workmanship including concrete test cubes required for the works that may be called for by the PROJECT MANAGER for his approval until such samples are approved by the PROJECT MANAGER and the PROJECT MANAGER, may reject any materials or workmanship not in his opinion to be up to approved samples. The PROJECT MANAGER shall arrange for the testing of such materials as he may at his discretion deem desirable, but the testing shall be made at the expense of the Contractor and not at the expense of the PROJECT MANAGER. The Contractor shall pay for the testing in accordance with the current scale of testing charges laid down by the Ministry of Roads, Housing and Public Works. The procedure for submitting samples of materials for testing and the method of marking for identification shall be as laid down by the PROJECT MANAGER The Contractor shall allow in his tender for such samples and tests except those in connection with nominated subcontractors' work.	
	CARRIED TO COLLECTION	

ITEM DESCRIPTION **AMOUNT** GOVERNMENT ACTS REGARDING WORK PEOPLE ETC A Allow for complying with all Government Acts, Orders and Regulations in connection with the employment of Labour and other matters related to the execution of the works. In particular the Contractor's attention is drawn to the provisions of the Factory Act 1950 and his tender must include for all costs arising or resulting from compliance with any Act, Order or Regulation relating to Insurances, pensions and holidays for workpeople or so the safety, health and welfare of the workpeople. The Contractor must make himself fully acquainted with current Acts and Regulations, including Police Regulations regarding the movement, housing, security and control of labour, labour camps, passes for transport, etc. It is most important that the Contractor, before tendering, shall obtain from the relevant Authority the fullest information regarding all such regulations and/or restrictions which may affect the organisation of the works, supply and control of labour, etc., and allow accordingly in his tender. No claim in respect of want of knowledge in this connection will be entertained. В SECURITY OF WORKS ETC The Contractor shall be entirely responsible for the security of all the works stores materials, plant, personnel, etc., both his own and subcontractors' and must provide all necessary watching, lighting and other precautions as necessary to ensure security against theft, loss or damage and the protection of the public. C PUBLIC AND PRIVATE ROADS. Maintain as required throughout the execution of the works and make good any damage to public or private roads arising from or consequent upon the execution of the works to the satisfaction of the local and other competent authority and the PROJECT MANAGER D **EXISTING PROPERTY.** The Contractor shall take every precaution to avoid damage to all existing property including roads, cables, drains and other services and he will be held responsible for and shall make good all such damage arising from the execution of this contract at his own expense to the satisfaction of the PROJECT MANAGER CARRIED TO COLLECTION

ITEM	DESCRIPTION	AMOUNT
A	VISIT SITE AND EXAMINE DRAWINGS The Contractor is recommended to examine the drawings and visit the site the location of which is described in the Particular Preliminaries hereof. He shall be deemed to have acquainted himself therewith as to its nature, position, means of access or any other matter which, may affect his tender. No claim arising from his failure to comply with this recommendation will be considered.	
В	ACCESS TO SITE AND TEMPORARY ROADS. Means of access to the Site shall be agreed with the PROJECT MANAGER prior commencement of the work and Contractor must allow for building any necessary temporary access roads (approximately 70 metres long) for the transport of the materials, plant and workmen as may be required for the complete execution of the works including the provision of temporary culverts, crossings, bridges, or any other means of gaining access to the Site. Upon completion of the works, the Contractor shall remove such temporary access roads; temporary culverts, bridges, etc., and make good and reinstate all works and surfaces disturbed to the satisfaction of the PROJECT MANAGER The Contractor should also allow for relocating existing fence (approx. 30 metres long).	
C	AREA TO BE OCCUPIED BY THE CONTRACTOR The area of the site which may be occupied by the Contractor for use of storage and for the purpose of erecting workshops, etc., shall be defined on site by the PROJECT MANAGER	
	CARRIED TO COLLECTION	

ITEM DESCRIPTION **AMOUNT** A OFFICE ETC. FOR THE PROJECT MANAGER The Contractor shall provide, erect and maintain where directed on site and afterwards dismantle the site office of the type approved by the Project Manager, complete with Furniture. He shall also provide a strong metal trunk complete with strong hasp and staple fastening and two keys. He shall provide, erect and maintain a lock-up type water or bucket closet for the sole use of the PROJECT MANAGER including making temporary connections to the drain where applicable to the satisfaction of Government and Medical Officer of Health and shall provide services of cleaner and pay all conservancy charges and keep both office and closet in a clean and sanitary condition from commencement to the completion of the works and dismantle and make good disturbed surfaces. The office and closet shall be completed before the Contractor is permitted to commence the works. The Contractor shall make available on the Site as and when required by the "PROJECT MANAGER" a modern and accurate level together with levelling staff, ranging rods and 50 metre metallic or linen tape. В WATER AND ELECTRICITY SUPPLY FOR THE WORKS The Contractor shall provide at his own risk and cost all necessary water, electric light and power required for use in the works. The Contractor must make his own arrangements for connection to the nearest suitable water main and for metering the water used. He must also provide temporary tanks and meters as required at his own cost and clear away when no longer required and make good on completion to the entire satisfaction of the PROJECT MANAGER. The Contractor shall pay all charges in connection herewith. No guarantee is given or implied that sufficient water will be available from mains and the Contractor must make his own arrangements for augmenting this supply at his own cost. Nominated Sub-contractors are to be made liable for the cost of any water or electric current used and for any installation provided especially for their own use. \mathbf{C} SANITATION OF THE WORKS The Sanitation of the works shall be arranged and maintained by the Contractor to the satisfaction of the Government and/or Local Authorities, Labour Department and the PROJECT MANAGER CARRIED TO COLLECTION

ITEM	DESCRIPTION	AMOUNT
A	SUPERVISION AND WORKING HOURS The works shall be executed under the direction and to the entire satisfaction in all respects of the PROJECT MANAGER who shall at all times during normal working hours have access to the works and to the yards and workshops of the Contractor and sub-Contractors or other places where work is being prepared for the contract.	
В	PROVISIONAL SUMS. The term "Provisional Sum" wherever used in these Bills of Quantities shall have the meaning stated in Section A item A7(i) of the Standard Method of Measurement mentioned in Condition No. 16 of the Conditions of Contract. Such sums are net and no addition shall be made to them for profit.	
C	PRIME COST (OR P.C.) SUMS The term "Prime Cost Sum" or "P.C. Sum" wherever used in these Bills of Quantities shall have the meaning stated in Section A item A7 (ii) of the Standard Method of Measurement mentioned in Condition No. 16 of the Conditions of Contract. Persons or firms nominated by the PROJECT MANAGER to execute work or to provide and fix materials or goods as stated in Condition No. 20 of the Conditions of Contract are described herein as Nominated Sub-Contractors. Persons or firms so nominated to supply goods or materials are described herein as Nominated Suppliers.	
D	PROGRESS CHART The Contractor shall provide within two weeks of Possession of Site and in agreement with the PROJECT MANAGER a Progress Chart for the whole of the works including the works of Nominated Sub-Contractors; one copy to be handed to the PROJECT MANAGER and a further copy to be retained on Site. Progress to be recorded and chart to be amended as necessary as the work proceeds.	
	CARRIED TO COLLECTION	

ITEM DESCRIPTION **AMOUNT** A ADJUSTMENT OF P.C. SUMS In the final account all P.C. Sums shall be deducted and the amount properly expended upon the PROJECT MANAGER'S order in respect of each of them added to the Contract sum. The Contractor shall produce to the PROJECT MANAGER such quotations, invoices or bills, properly receipted, as may be necessary to show the actual details of the sums paid by the Contractor. Items of profit upon P.C. Sums shall be adjusted in the final account prorata to the amount paid. Items of "attendance" (as previously described) following P.C. Sums shall be adjusted pro-rata to the physical extent of the work executed (not pro-rata to the amount paid) and this shall apply even though the Contractor's priced Bill shows a percentage in the rate column in respect of them. Should the Contractor be permitted to tender and his tender be accepted of any work for which a P.C. Sum is included in these Bill of Quantities profit and attendance will be allowed at the same rate as it would be if the work were executed by a Nominated Sub-Contractor. В ADJUSTMENT OF PROVISIONAL SUMS. In the final account all Provisional Sums shall be deducted and the value of the work properly executed in respect of them upon the PROJECT MANAGER's order added to the Contract Sum. Such work shall be valued as described for Variations in Conditions No. 13 of the Conditions of Contract, but should any part of the work be executed by a Nominated Sub-Contractor, the value of such work or articles for the work to be supplied by a Nominated Supplier, the value of such work or articles shall be treated as a P.C. Sum and profit and attendance comparable to that contained in the priced Bills of Quantities for similar items added. CARRIED TO COLLECTION

ITEM	DESCRIPTION	AMOUNT
A	NOMINATED SUB-CONTRACTORS When any work is ordered by the PROJECT MANAGER to be executed by nominated sub-contractors, the Contractor shall enter into sub-contracts as described in Condition No. 8 of the Conditions of Contract and shall thereafter be responsible for such sub-contractors in every respect. Unless otherwise described the Contractor is to provide for such Sub-Contractors any or all of the facilities described in these Preliminaries. The Contractor should price for these with the nominated Sub-contract Contractor's work concerned in the P.C. Sums under the description "add for Attendance".	
В	DIRECT CONTRACTS Notwithstanding the foregoing conditions, the Government reserves the right to place a Direct Contract for any goods or services required in the works which are covered by a P.C. Sum in the Bills of Quantities and to pay for the same direct. In any such instances, profit relative to the P.C. Sum the priced Bills of Quantities will be adjusted as described for P.C. Sums and allowed.	
C	ATTENDANCE UPON OTHER TRADESMEN. ETC. The Contractor shall allow for the attendance of trade upon trade and shall afford any tradesmen or other persons employed for the execution of any work not included in this Contract every facility for carrying out their work and also for use of his ordinary scaffolding. The Contractor, however, shall not be required to erect any special scaffolding for them. The Contractor shall perform such cutting away for and making good after the work of such tradesmen or persons as may be ordered by the PROJECT MANAGER and the work will be measured and paid for to the extent executed at rates provided in these Bills.	
	CARRIED TO COLLECTION	

ITEM DESCRIPTION **AMOUNT** A **INSURANCE** The Contractor shall insure as required in Conditions Nos. 30 of the Conditions of Contract. No payment on account of the work executed will be made to the Contractor until he has satisfied the PROJECT MANAGER either by production of an Insurance Policy or and Insurance Certificate that the provision of the foregoing Insurance Clauses have been complied with in all respects. Thereafter the PROJECT MANAGER shall from time to time ascertain that premiums are duly paid up by the Contractor who shall if called upon to do so, produce the receipted premium renewals for the PROJECT MANAGER's inspection. В PROVISIONAL WORK All work described as "Provisional" in these Bills of Quantities is subject to remeasurement in order to ascertain the actual quantity executed for which payment will be made. All Provisional and other work liable to adjustment under this Contract shall left uncovered for a reasonable time to allow all measurements needed for such adjustment to be taken by the PROJECT MANAGER. Immediately the work is ready for measuring, the Contractor shall give notice to the PROJECT MANAGER. If the Contractor makes default in these respects he shall if the PROJECT MANAGER so directs uncover the work to enable all measurements to be taken and afterwards reinstate at his own expense. C ALTERATIONS TO BILLS, PRICING, ETC. Any unauthorised alteration or qualification made to the text of the Bills of Quantities may cause the Tender to be disqualified and will in any case be ignored. The Contractor shall be deemed to have made allowance in his prices generally to cover any items against which no price has been inserted in the priced Bills of Quantities. All items of measured work shall be priced in detail and the Tenders containing Lump Sums to cover trades or groups of work must be broken down to show the price of each item before they will be accepted. CARRIED TO COLLECTION

ITEM	DESCRIPTION	AMOUNT
A	BLASTING OPERATIONS Blasting will only be allowed with the express permission of the PROJECT MANAGER in writing. All blasting operations shall be carried out at the Contractor's sole risk and cost in accordance with any Government regulations in force for the time being, and any special regulations laid down by the PROJECT MANAGER governing the use and storage of explosives.	
В	MATERIALS ARISING FROM EXCAVATIONS Materials of any kind obtained from the excavations shall be the property of the Government. Unless the PROJECT MANAGER directs otherwise such materials shall be dealt with as provided in the Contract. Such materials shall only be used in the works, in substitution of materials which the Contractor would otherwise have had to supply with the written permission of the PROJECT MANAGER Should such permission be given, the Contractor shall make due allowance for the value of the materials so used at a price to be agreed.	
С	PROTECTION OF THE WORKS. Provide protection of the whole of the works contained in the Bills of Quantities, including casing, casing up, covering or such other means as may be necessary to avoid damage to the satisfaction of the PROJECT MANAGER and remove such protection when no longer required and make good any damage which may nevertheless have been done at completion free of cost to the Government.	
D	REMOVAL OF RUBBISH ETC. Removal of rubbish and debris from the Buildings and site as it accumulates and at the completion of the works and remove all plant, scaffolding and unused materials at completion.	
	CARRIED TO COLLECTION	

ITEM DESCRIPTION **AMOUNT** A **WORKS TO BE DELIVERED UP CLEAN** Clean and flush all gutters, rainwater and waste pipes, manholes and drains, wash (except where such treatment might cause damage) and clean all floors, sanitary fittings, glass inside and outside and any other parts of the works and remove all marks, blemishes, stains and defects from joinery, fittings and decorated surfaces generally, polish door furniture and bright parts of metalwork and leave the whole of the buildings watertight, clean, perfect and fit for occupation to the approval of the PROJECT **MANAGER** В FIRM PRICE CONTRACT Unless otherwise specifically stated in the Particular Preliminaries this is a firm price contract and the Contractor must allow in his tender rates for any increase in the cost of labour and/or materials during the currency of the contract. \mathbf{C} **GENERAL SPECIFICATION.** For the full description of materials and workmanship, method of execution of the work and notes for pricing, the Contractor is referred to the Ministry of Roads and Public Works and Housing General Specification dated 1976 or any subsequent revision thereof which is issued as a separate document, and which shall be allowed in all respects unless it conflicts with the General Preliminaries, Trade Preambles or other items in these Bills of Quantities. D **CONSTRUCTION TRAINING LEVY** The Contractor's attention is drawn to the legal notice which requires payment by the Contractor of a Training Levy at the rate of 1/4 % of the Contract sum on all contracts of more than Kshs. 1,000,000.00 in value. CARRIED TO COLLECTION

ITEM	DESCRIPTION	AMOUNT
A	MATERIALS ON SITE All materials for incorporation in the works must be stored on or adjacent to the site before payment is effected unless specifically exempted by the PROJECT MANAGER. This includes the materials of the Main Contractor, Nominated Sub-Contractors and Nominated Suppliers.	
В	HOARDING The Contractor shall enclose the site or part of the works under construction with a hoarding 2400 mm high consisting of gauge 30 iron sheets on 100 x 50 mm cypress timber posts firmly secured at 1800 mm centres with two 75 x 50 mm timber rails complete with 2No vehicular gates and 1No. pedestrian gate. The Contractor is in addition required to take all precautions necessary for the safe custody of the works, materials, plant, public and Employer's property on the site.	
С	CONTRACTOR'S SUPERINTENDENCE/SITE AGENT The Contractor shall constantly keep on the works a literate English speaking Agent or whole experience in the kind of work involved and shall give his whole time to the superintendence of the works. Such Agent or Representative shall receive on behalf of the Contractor all directions and instructions from the Project Manager and such directions shall be deemed to have been given to the Contractor in accordance with the Conditions of Contract.	
D	COPYRIGHT The copyright of these documents is vested in County Works Office, Ministry of Public Works, Kiambu. No part of this document may be reproduced in any form or by any means without their prior permission.	
	CARRIED TO COLLECTION	

ITEM	DESCRIPTION	AMOUNT
	Section No. 1 Bill No. 2 GENERAL PRELIMINARIES	
	COLLECTION	Amount Kshs
	Total Brought Forward from Page No. GP/1	
	GP/2	
	GP/3	
	GP/4	
	GP/5	
	GP/6	
	GP/7	
	GP/8 GP/9	
	GP/10	
	GP/11	
	GP/12	
	GP/13	
	GP/14	
	CARRIED FORWARD TO GRAND SUMMARY	

Item	Description	Qty	Unit	Rate	Amount
	BILL NO. 3: COMPLETION WORKS				
	FRAME				
	All Provisional				
	CONCRETE WORK				
	Reinforced concrete class 25/20mm, as described in:-				
Α	Columns	3	m3		
В	Ring and gutter beams	26	m3		
С	150mm Thick suspended slabs	368	m2		
D	350mm thick overall hollow concrete block suspended slab comprising 200 x 400 x 275mm deep precast hollow concrete blocks set in continuous rows at 475mm centres, separated by 155mm thick insitu reinforced concrete class 20/(20mm) ribs and 75mm thick concrete class 20/(20mm) toping	368	m2		
Е	300mm Thick lift core walling	60	m2		
F	Ditto: Lift cover slab	17	m2		
	Deformed mild steel reinforcement to B.S 4461 in structural concrete work				
J	Assorted sized	5,000	Kg		
	Sawn formwork to:-				
К	Sides of Columns	48	m2		
L	Sides and soffits of beams	315	m2		
М	Soffits of suspended slabs	368	m2		
N	Edges of suspended slabs; 75-150mm high	99	m		
Р	Sides of lift core walls	102	m2		
	FRAME Carried to Summary				
	Carried to Summary				

Item	Description	Qty	Unit	Rate	Amount
	2 - 3 - 3 - 3 - 3 - 3 - 3 - 3 - 3 - 3 -	٠.,	<u> </u>	- 1010	7 5
	BILL NO. 3				
	WALLING, PARTITIONING				
	·				
	EXTERNAL WALLING				
	Walling in keyless dressed natural coursed stone obtained				
	from an approved quarry, jointed and bedded in gauged mortar (1:3) and including 25g hoop iron reinforcemnt strip				
	in every alterate course				
Α	200mm thick walling; Smooth dressed	215	m2		
В	Ditto; ramp walls	215	m2		
	, ,				
	INTERNAL WALLING				
	Walling in machine cut natural stone obtained from an approved quarry, jointed in cement and sand (1:3) mortar				
	and including 25g hoop iron reinforcement in every				
	<u>alternate course</u>				
С	200mm Thick walling	314	m2		
		• • •			
D	150mm Thick walling	38	m2		
Е	100mm Thick walling	38	m2		
	<u>SUNDRIES</u>				
F	Raking and dusting 200mm thick stone walling for slope	67	m		
'	Training and adding 200mm than otono maining for diopo	O1	•••		
	Bill No. 3				
	WALLING, PARTIONING				
	Carried to Summary				

Item	Description	Qty	Unit	Rate	Amount
	BILL NO. 4				
	RAMPS, STAIRCASE, BALUSTRADES AND RAILING				
	FRAME Reinforced concrete Class 25/20mm as described in				
А	Ramps/Staircase waists and steps	16	m3		
В	150mm thick suspended intermediate landing slab	15	m2		
	Deformed mild steel reinforcement to B.S 4461 in structural concrete work				
С	Assorted sized	3,625	kg		
D	Sawn Formwork to:- Soffits of sloping ramp/staircase soffits	26	m2		
Е	Sofits of suspended intermediate landing slabs	10	m2		
F	Boxed sides of waist; 225- 300mm high, including cutting formwork to stair profiles	22	m		
G	Edges of risers 150-225mm high	81	m		
Н	Terazzo (1:3) with approved coloured chippings ground and polished smooth (25mm thick) to insitu cement and sand (1:3) screeded beds (15mm thick) on concrete 40mm Thick in ramps and intermediate landings Bill No 4 RAMPS, STAIRCASE, BALUSTRADES AND RAILING	118	m2		
	Carried to collection				

1 A I				Amount
S	10mm thick x 250mm wide threads; thrice groooved for sole grip	644	m	
B 4	10mm thick x 150mm high risers	644	m	
C ju	40mm thick x 100mm high moulded skirting coved at unction to floors with roued top, inclduing labours to stair profiles	256	m	
D E	Extra over treads for carborundum non slip insert	725	m	
_E S	13mm thick cement sand (1:3) plaster to:- Sofits of suspended slabs (landings and sloping soffits) rowelled smooth	35	m2	
<u>p</u>	Prepare and apply one undercoat and two finishing coats plastic emulsion paint on General surfaces; plastered sofits (landings and sloping soffits) of suspended slabs internally	279	m2	
P si oi	Purpose made steel balustrading framework with standards 'RHS' section framing; factory primed with red oxide primer inclduing cutting and pining fisxing lugs to concrete or masonry work jambs bedding in cement and stand (1:3) mortar pointing all round frames in mastic. 2000mm high , 25 x 25x4mm thick rectangular hollow section baluster, fish tailed and grouted on one end at 500mm centres and screwed/bolted on the other to nandrail infilled with 25x25x4mm thick top and bottom rails 500mm long each and 25x4mm thick flats all cut and welded to approved detail	196	æ	
c	Carried to collection			

Item	Description	Qty	Unit	Rate	Amount
	1 7				2 3
А	40mm diameter CHS handrail	196	m		
	Prepare and apply tone undercoat and two finishing coats gloss paint on				
В	General surfaces of mild steel balustrades	471	m2		
	Prepare and apply three coats polyurethane or other similar and approved celar finish on:-				
	Gillian and approved colar illion oill				
С	Handrail wood surfaces 100-200mm girth	196	m		
	Carried to Summary				
	Carried to Carrinary				
	BILL NO. 4				
	RAMPS, STAIRCASE, BALUSTRADES AND RAILING				
	COLLECTION				
		Page No			Amount Kshs
	Tatal harvash (convent)				
	Total brought forward from Page No	3			
		4			
		5			
	Bill No. 4				
	RAMPS, STAIRCASE, BALUSTRADES AND RAILING				
	Carried to Summary				

BILL NO. 5 ROOFING ALL PROVISIONAL ROOF CONSTRUCTION STEEL ROOF CONSTRUCTION The following in purpose fabricated structural steel truss roof members, assembled and welded together, factory primed with red oxide primer inciduing cutting and prining tixing luigs to steel transwork and holting and fixing in poistion 7000mm above finished ground floor level A 100x50x4mm RHS in external/internal truss girder members 151 m B 75x50x4mm RHS in external/internal truss girder members 151 m C 50x50x4mm SHS in external/internal truss girder members 126 m D 175x63x2.5mm Zed purlins 494 m Sundry items E welded to truss and 2 times drilled for and inciduing 16mm dia x 75mm long i nbotts, ciw rubber cap washers Light weight roof screed comprising cement, sand and purnice (1:3:7), finished with a 10mm layer of water proofing cement and sand (1:4) topping, laid to fall (1:40) on concrete slab and finished to receive waterproofing material D Ditto: lift slabs 19 m2	Item	Description	Qty	Unit	Rate	Amount
ALL PROVISIONAL ROOF CONSTRUCTION STEEL ROOF CONSTRUCTION The following in purpose fabricaled structural steel truss roof members, assembled and welded together, factory primed with red oxide primer inciduing cutting and pinning fixing luigs to steel framework and hoiting and fixing in poistion 7000mm above finished ground floor level A 100x50x4mm RHS in external/internal truss girder members		BILL NO. 5	•			
ROOF CONSTRUCTION STEEL ROOF CONSTRUCTION The following in purpose fabricated structural steel truss roof members, assembled and welded together, factory primed with red oxide primer inciduing cutting and pinning fixing lugs to steel framework and holting and fixing in poistion 7000mm above finished ground floor level A 100x50x4mm RHS in external/internal truss girder members B 75x50x4mm RHS in external/internal truss girder members 151 m C 50x50x4mm SHS in external/internal truss girder members 126 m D 175x63x2.5mm Zed purlins 494 m Sundry items E welded to truss and 2 times drilled for and inciduing 16mm dia x 75mm long j nbotts, c/w rubber cap washers Light weight roof screed comprising cement, sand and pumice (1:3:77, finished with a 10mm layer of water proofing cement and sand (1:4) topping, laid to fall (1:40) on concrete slab and finished to receive waterproofing material D Ditto: lift slabs 19 m2 Bill No. 5 ROOFING		ROOFING				
ROOF CONSTRUCTION STEEL ROOF CONSTRUCTION The following in purpose fabricated structural steel truss roof members, assembled and welded together, factory primed with red oxide primer inclduing cutting and pinning thing fulgs to steel framework and holting and fixing in poistion 7000mm above finished ground floor level A 100x50x4mm RHS in external/internal truss girder members B 75x50x4mm RHS in external/internal truss girder members C 50x50x4mm SHS in external/internal truss girder members D 175x63x2.5mm Zed purlins Sundry items E welded to truss and 2 times drilled for and inciduing 16mm dia x 75mm long j nbolts, c/w rubber cap washers Light weight roof screed comprising cement, sand and punice (1:3:7), flinished with a 10mm layer of water proofing cement and sand (1:4) topping, laid to fall (1:40) on concrete slab and finished to receive waterproofing material D Ditto: lift slabs 19 m2		ALL PROVISIONAL				
STEEL ROOF CONSTRUCTION The following in purpose fabricated structural steel truss roof members. assembled and welded together, factory primed with red oxide primer including cutting and pinning fixing luigs to steel framework and holting and fixing in poistion 7000mm above finished ground floor level A 100x50x4mm RHS in external/internal truss girder members B 75x50x4mm RHS in external/internal truss girder members 151 m C 50x50x4mm SHS in external/internal truss girder members 126 m D 175x63x2.5mm Zed purlins 494 m Sundry items E 110x100 mm long x 6mm thick mild steel purlin cleat welded to truss and 2 times drilled for and inclduing 16mm dia x 75mm long j nbolts , c/w rubber cap washers Light weight roof screed comprising cement, sand and purpose (1:3:7). finished with a 10mm layer of water proofing cement and sand (1:4) topoling, laid to fall (1:40) on concrete slab and finished to receive waterproofing material D Ditto: lift slabs 19 m2						
The following in purpose fabricated structural steel truss roof members, assembled and welded together, factory primed with red oxide primer inclduing cutting and pinning lixing luigs to steel framework and hoting and fixing in poistion 7000mm above finished ground floor level A 100x50x4mm RHS in external/internal truss girder members						
roof members, assembled and welded together, factory primed with red oxide primer inciduing outling and pinning fixing luigs to steel framework and hoting and fixing in poistion 7000mm above finished ground floor level A 100x50x4mm RHS in external/internal truss girder members		STEEL ROOF CONSTRUCTION				
roof members, assembled and welded together, factory primed with red oxide primer inciduling outling and pinning fixing luigs to steel framework and hoiting and fixing in poisition 7000mm above finished ground floor level A 100x50x4mm RHS in external/internal truss girder members		The following in purpose fabricated structural steel truss				
fixing luigs to steel framework and holiting and fixing in poistion 7000mm above finished ground floor level A 100x50x4mm RHS in external/internal truss girder members						
Doistion 7000mm above finished ground floor level A 100x50x4mm RHS in external/internal truss girder members 414 m B 75x50x4mm RHS in external/internal truss girder members 151 m C 50x50x4mm SHS in external/internal truss girder members 126 m D 175x63x2.5mm Zed purlins 494 m Sundry items 110x100 mm long x 6mm thick mild steel purlin cleat welded to truss and 2 times drilled for and inclduing 16mm dia x 75mm long j nbolts , c/w rubber cap washers Light weight roof screed comprising cement, sand and pumice (1:3.7), finished with a 10mm layer of water proofing cement and sand (1:4) topping, laid to fall (1:40) on concrete slab and finished to receive waterproofing material D Ditto: lift slabs 19 m2						
A 100x50x4mm RHS in external/internal truss girder members 414 m B 75x50x4mm RHS in external/internal truss girder members 151 m C 50x50x4mm SHS in external/internal truss girder members 126 m D 175x63x2.5mm Zed purlins 494 m Sundry items. 110x100 mm long x 6mm thick mild steel purlin cleat welded to truss and 2 times drilled for and inclduing 16mm dia x 75mm long j nbolts , c/w rubber cap washers Light weight roof screed comprising cement, sand and purnice (1:3.7), finished with a 10mm layer of water proofing cement and sand (1:4) topping, laid to fall (1:40) on concrete slab and finished to receive waterproofing material D Ditto: lift slabs 19 m2						
B 75x50x4mm RHS in external/internal truss girder members 151 m C 50x50x4mm SHS in external/internal truss girder members 126 m D 175x63x2.5mm Zed purlins 494 m Sundry items. 110x100 mm long x 6mm thick mild steel purlin cleat welded to truss and 2 times drilled for and inclduing 16mm dia x 75mm long j nbolts , c/w rubber cap washers Light weight roof screed comprising cement, sand and pumice (1:3:7), finished with a 10mm layer of water proofing cement and sand (1:4) topping, laid to fall (1:40) on concrete slab and finished to receive waterproofing material D Ditto: lift slabs 19 m2						
B 75x50x4mm RHS in external/internal truss girder members 151 m C 50x50x4mm SHS in external/internal truss girder members 126 m D 175x63x2.5mm Zed purlins 494 m Sundry items. 110x100 mm long x 6mm thick mild steel purlin cleat welded to truss and 2 times drilled for and inclduing 16mm dia x 75mm long j nbolts , c/w rubber cap washers Light weight roof screed comprising cement, sand and pumice (1:3:7), finished with a 10mm layer of water proofing cement and sand (1:4) topping, laid to fall (1:40) on concrete slab and finished to receive waterproofing material D Ditto: lift slabs 19 m2						
B 75x50x4mm RHS in external/internal truss girder members 151 m C 50x50x4mm SHS in external/internal truss girder members 126 m D 175x63x2.5mm Zed purlins 494 m Sundry items. 110x100 mm long x 6mm thick mild steel purlin cleat welded to truss and 2 times drilled for and inclduing 16mm dia x 75mm long j nbolts , c/w rubber cap washers Light weight roof screed comprising cement, sand and pumice (1:3:7), finished with a 10mm layer of water proofing cement and sand (1:4) topping, laid to fall (1:40) on concrete slab and finished to receive waterproofing material D Ditto: lift slabs 19 m2	Α	-	414	m		
C 50x50x4mm SHS in external/internal truss girder members 126 m D 175x63x2.5mm Zed purlins 494 m Sundry items. 110x100 mm long x 6mm thick mild steel purlin cleat welded to truss and 2 times drilled for and inclduing 16mm dia x 75mm long j nbolts , c/w rubber cap washers Light weight roof screed comprising cement, sand and pumice (1:3:7), finished with a 10mm layer of water proofing cement and sand (1:4) topping, laid to fall (1:40) on concrete slab and finished to receive waterproofing material D Ditto: lift slabs 19 m2		Internepol				
C 50x50x4mm SHS in external/internal truss girder members 126 m D 175x63x2.5mm Zed purlins 494 m Sundry items. 110x100 mm long x 6mm thick mild steel purlin cleat welded to truss and 2 times drilled for and inclduing 16mm dia x 75mm long j nbolts , c/w rubber cap washers Light weight roof screed comprising cement, sand and pumice (1:3:7), finished with a 10mm layer of water proofing cement and sand (1:4) topping, laid to fall (1:40) on concrete slab and finished to receive waterproofing material D Ditto: lift slabs 19 m2	_	 				
D 175x63x2.5mm Zed purlins Sundry items 110x100 mm long x 6mm thick mild steel purlin cleat welded to truss and 2 times drilled for and inclduing 16mm dia x 75mm long j nbolts , c/w rubber cap washers Light weight roof screed comprising cement, sand and pumice (1:3:7), finished with a 10mm layer of water proofing cement and sand (1:4) topping, laid to fall (1:40) on concrete slab and finished to receive waterproofing material D Ditto: lift slabs 19 m2	В	75x50x4mm RHS in external/internal truss girder members	151	m		
D 175x63x2.5mm Zed purlins Sundry items 110x100 mm long x 6mm thick mild steel purlin cleat welded to truss and 2 times drilled for and inclduing 16mm dia x 75mm long j nbolts , c/w rubber cap washers Light weight roof screed comprising cement, sand and pumice (1:3:7), finished with a 10mm layer of water proofing cement and sand (1:4) topping, laid to fall (1:40) on concrete slab and finished to receive waterproofing material D Ditto: lift slabs 19 m2						
D 175x63x2.5mm Zed purlins Sundry items 110x100 mm long x 6mm thick mild steel purlin cleat welded to truss and 2 times drilled for and inclduing 16mm dia x 75mm long j nbolts , c/w rubber cap washers Light weight roof screed comprising cement, sand and pumice (1:3:7), finished with a 10mm layer of water proofing cement and sand (1:4) topping, laid to fall (1:40) on concrete slab and finished to receive waterproofing material D Ditto: lift slabs 19 m2	С	50x50x4mm SHS in external/internal truss girder members	126	m		
Sundry items. 110x100 mm long x 6mm thick mild steel purlin cleat Welded to truss and 2 times drilled for and inclduing 16mm dia x 75mm long j nbolts , c/w rubber cap washers Light weight roof screed comprising cement, sand and pumice (1:3:7), finished with a 10mm layer of water proofing cement and sand (1:4) topping, laid to fall (1:40) on concrete slab and finished to receive waterproofing material D Ditto: lift slabs 19 m2 Bill No. 5 ROOFING		g				
Sundry items. 110x100 mm long x 6mm thick mild steel purlin cleat Welded to truss and 2 times drilled for and inclduing 16mm dia x 75mm long j nbolts , c/w rubber cap washers Light weight roof screed comprising cement, sand and pumice (1:3:7), finished with a 10mm layer of water proofing cement and sand (1:4) topping, laid to fall (1:40) on concrete slab and finished to receive waterproofing material D Ditto: lift slabs 19 m2 Bill No. 5 ROOFING		175v63v2 5mm Zed purling	101	m		
E welded to truss and 2 times drilled for and inclduing 16mm dia x 75mm long j nbolts , c/w rubber cap washers Light weight roof screed comprising cement, sand and pumice (1:3:7), finished with a 10mm layer of water proofing cement and sand (1:4) topping, laid to fall (1:40) on concrete slab and finished to receive waterproofing material D Ditto: lift slabs 19 m2 Bill No. 5 ROOFING		173x03x2.3mm Zeu punins	434	111		
E welded to truss and 2 times drilled for and inclduing 16mm dia x 75mm long j nbolts , c/w rubber cap washers Light weight roof screed comprising cement, sand and pumice (1:3:7), finished with a 10mm layer of water proofing cement and sand (1:4) topping, laid to fall (1:40) on concrete slab and finished to receive waterproofing material D Ditto: lift slabs 19 m2 Bill No. 5 ROOFING		Sundry items				
E welded to truss and 2 times drilled for and inclduing 16mm dia x 75mm long j nbolts , c/w rubber cap washers Light weight roof screed comprising cement, sand and pumice (1:3:7), finished with a 10mm layer of water proofing cement and sand (1:4) topping, laid to fall (1:40) on concrete slab and finished to receive waterproofing material D Ditto: lift slabs 19 m2 Bill No. 5 ROOFING		110x100 mm long x 6mm thick mild steel purlin cleat				
Light weight roof screed comprising cement, sand and pumice (1:3:7), finished with a 10mm layer of water proofing cement and sand (1:4) topping, laid to fall (1:40) on concrete slab and finished to receive waterproofing material D Ditto: lift slabs 19 m2 Bill No. 5 ROOFING	Е	·	527	No		
pumice (1:3:7), finished with a 10mm layer of water proofing cement and sand (1:4) topping, laid to fall (1:40) on concrete slab and finished to receive waterproofing material D Ditto: lift slabs 19 m2 Bill No. 5 ROOFING		dia x 75mm long j nbolts , c/w rubber cap washers				
pumice (1:3:7), finished with a 10mm layer of water proofing cement and sand (1:4) topping, laid to fall (1:40) on concrete slab and finished to receive waterproofing material D Ditto: lift slabs 19 m2 Bill No. 5 ROOFING						
pumice (1:3:7), finished with a 10mm layer of water proofing cement and sand (1:4) topping, laid to fall (1:40) on concrete slab and finished to receive waterproofing material D Ditto: lift slabs 19 m2 Bill No. 5 ROOFING		Light weight roof screed comprising cement, sand and				
on concrete slab and finished to receive waterproofing material D Ditto: lift slabs 19 m2 Bill No. 5 ROOFING		pumice (1:3:7), finished with a 10mm layer of water				
material D Ditto: lift slabs 19 m2 Bill No. 5 ROOFING						
D Ditto: lift slabs 19 m2 Bill No. 5 ROOFING						
Bill No. 5 ROOFING	_ L		10	m ^o		
ROOFING	"	טונט. וווג פומטס	19	1112		
ROOFING						
ROOFING						
ROOFING		Bill No. 5				
		Carried to Collection				

Waterproofing with 25mm Thick mastic asphalt material or other equal and approved products in accordance with the manufacturer's specifications and a ten year guarantee A Ditto: Lift slab 35 m2 ROOF FINISHES Roof Covering:- Pre-painted IT5 box profile sheets fixed, with and incidcuing 100mm long galvanised hoot boilts /100mm long galvanised roofing nails c/w washers on steel/tim,ber purlins (ms) with one andf a half corrugation side lap and 150mm end laps A 26 Gauge roof covering not exceeding 45 degress from horizontal including all necessary fixtures B Ridge/Hip cap tile to amtch 37 m C Sawn Cypress timber selected and kept celan 100 m D 200x25mm Fascia or barge board 100 m RAIN WATER DISPOSAL	
incldcuing 100mm long galvanised hoot boilts /100mm long galvanised roofing nails c/w washers on steel/tim,ber purlins (ms) with one andf a half corrugation side lap and 150mm end laps A 26 Gauge roof covering not exceeding 45 degress from horizontal including all necessary fixtures B Ridge/Hip cap tile to amtch C Sawn Cypress timber selected and kept celan D 200x25mm Fascia or barge board RAIN WATER DISPOSAL	
A horizontal including all necessary fixtures B Ridge/Hip cap tile to amtch C Sawn Cypress timber selected and kept celan D 200x25mm Fascia or barge board RAIN WATER DISPOSAL	
C Sawn Cypress timber selected and kept celan 100 m D 200x25mm Fascia or barge board 100 m RAIN WATER DISPOSAL	
D 200x25mm Fascia or barge board 100 m RAIN WATER DISPOSAL	
RAIN WATER DISPOSAL	
26 gauge galvanised plain shoot metal heat wolded joints	
26 gauge galvanised plain sheet metal bent welded joints with and inclduing steel brackets and ahngers all in accordance with the detailed drawings	
150x150x150mm boxed gutter fixed to fascia with and inclduing steel brackets and hangers all in accordance with the detailed drawings	
F 100mm diameter grey waste pipe down piped secured to wall with and including steel brackets at 1200mm c/c 105 m	
Extra over mild steel gutter for cutting 10mm diameter for rainwater outlet including all required labour and materials for water tight socketing of downpipe to the outlet	
H Extra over downpipe for No. 2 socketed bends; swan neck and shoe	
Carried to collection	

Item	Description	Qty	Unit	Rate	Amount
ItCIII	Description	Qty	Offic	Nato	Amount
	PAINTING AND DECORATING				
					
	Touch up primer, prepare and apply one udnercoat and two finsihing coats gloss paint on				
٨		55	m2		
Α	General surfaces of metal gutters	55	mz		
	Knot prime, stap and propers and apply and udgerseat and				
	Knot prime, stop and prepare and apply one udnercoat and				
	two finishing coats gloss oil paint on:-				
В	Surfaces over 200mm but not exceeding 300mm girth	199	m		
	Dill No. 5				
	Bill No. 5				
	ROOFING				
	Carried to collection				
	Continue No. 4				
	Section No. 1				
	Dill No. 5				
	<u>Bill No. 5</u>				
	ROOFING				
	ROOFING				
	COLLECTION				
	COLLECTION				
				Dogo No	Amount Koho
				Page No	Amount Kshs
	Total Brought Forward from page No.			6	
	Total Blought Folward Holli page No.			O	
				7	
				1	
				ABOVE	
				ABOVL	
	Bill No 5				
	ROOFING				
	Carried to Summary				

Item	Description	Qty	Unit	Rate	Amount
	·	,			
	BILL NO. 6				
	WINDOWS				
	Window Cill				
Α	250x75mm weathered and throated pre-cast concrete	435	m		
	window cill pointed in cement and sand (1:3) morttar				
	Steel Casements				
	Purpose made Burglar proofed casement widnwos				
	fabricated from standard 'RHS' 'T' amnd 'Z' section framing				
	and burglar proffed with 10mm solid square bars in gridds				
	n.e. 200mm including all coupling mullions etc; and complete with bronze handles, peg stays and other				
	ironmongery; factory primed with red oxide primer				
	including cutting and pinning fixing lugs to concrete or				
	masonry work jabs; bedding in				
В	Window size 800x900mm high	26	No		
С	Window size 1800 x 1800mm high	68	No		
С	Window size 1800 x 900mm high	68	No		
	Glazing				
	Glazing 4mm clear sheet glass and glazing				
	4mm clear sneet glass and glazing				
	Glasses with approved metal putty; to steel casement				
D	widnows	725	m2		
	4mm obscure glass and glazing				
l E	Glasses with approved metal putty; to steel casement	59	m2		
	windows	00	'''2		
	Bill No. 6				
	WINDOWS				
	Carried to Summary				
	•		<u> </u>	l .	

Item	Description	Qty	Unit	Rate	Amount
	PELMET BOXES Wrot prime grade Mahagapy:				
A	Wrot prime grade Mahogany:- 25x125mm top, 25x100mm front screwed to and including 25x50mm, cypress beraer plugged to wall cmplete including boxed ends (2No at avg 1200mm c/c) Aluminium curtain rails and runners	335	m		
	<u>Curtain Rods</u>				
В	35mm Diameter approved wrought iron front and rear rod curtain rail cut to lengths complete with fixings, sliding rings, runners and end stops and screwed or plugged to wall; primed and painted to Architect's approval	100	m		
С	PAINTING AND DECORATION Aluminium or other equal and approved wood primer Back of wood surface not exceeding 100mm girth	871	m		
	Knot, prime, prepare and apply one undercoat and two finishing coats polyurethane celar lacquer varnish on wood work				
D	General surfaces; timber pelmet surfaces (Top and Fascia m.s) over 200mm but not execeeding 300mm girth	435	m		
	Prepare and apply one undercoat and two finishing coats gloss paint on				
E	General surfaces of mild steel windows	1,079	m2		
F	Curtain Rails Aluminium curtain rail complete with rollers and end caps/screws/wall plugs etc	410	m2		
	Bill No. 6				
	WINDOWS				
	Carried to collection				

Itam	Description	Otv	Unit	Pata	Amount
item	Description	Qty	UIIIL	Rate	Amount
	Bill No. 6				
	WINDOWS				
	WINDOWS				
	COLLECTION				
	OCCCONON				
	Total Brought Forward from Page No.			Page No	Amount Kshs
	Total Brought Formal a from Fugo 1101			10	7 anount rions
				10	
				11	
	Bill No 6				
	WINDOWS				
	Carried to Summary				

Item Description Qty Unit Rate BILL NO. 7 DOORS	
DOORS	
ALUMINIUM CASEMENTS	
Purpose made aluminium casement doors all framed in	
approved coloured anadized and powder coated finsihed aluminium to Architect's detail including all coupling mullions etc and complete with ahndles, sliding, higing	
and locking accessories inclduing anchoring to partition	
frameworks, oiling and adjusting opening lights on	
completion	
Aluminium framed door size 1800 x 2700mm high oversall; two leafs size 900x2100mm, and one top fanlight size 1800x600mm, including fixing 6mm thick clear glazing in apporved rubber bedaings to Architects detail	
Steel casements	
Fabricate, deliver and install the following purpose made steel casement doors (to Arch detail) to comply to B.S 990 obtained from an approved manufacturer, primed with red oxide primer before delivery to site complete with hinges, handles catches.	
B Door overall size 1500x2400mm in 2No openable leafs size 900x2100 and 600x2100 and top fanlight 1500x300	
Bill No 7	
DOORS	
Carried to collection	

ltem	Description	Qty	Unit	Rate	Amount
	FLUSH DOORS				
	50mm thick solid core flush door to BS 459: part 2, faced				
	on both sides with 3mm internal painting quality Mahogany				
-	veneer and lipped on all adges with hardwood				
Α	Door overall size 900x2100mm high	96	No		
	Wrot Prime grade mahogany				
	32mm quadrant	838	m		
С	50x20mm Architrave	838	m		
D	150x50mm frame with four labours	1,011	m		
	Glazing				
	4mm clear sheet glass and glazing to fanlights fixed with				
	glazing beads				
- 1	In panees over 0.10 square metres but not exceeding 0.50	38	m2		
	square metsers				
	Iron mongery				
	Supply and fix the following ironmongrery with screws to				
	match (Ref is to Union Catalogue or other equal and				
	approved)				
F	4-lever mortise lock as complete with lever furniture for	2	No		
'	steel door; rebated	2	INO		
_					
G	3-lever mortise lock as complete with lever furniture	96	No		
Н	Double action floor spring	96	No		
	Double action floor spring	90	INO		
J	100mm aluminium barrel bolt with steel screws	148	PRS		
	Bill No. 7				
	DOORS				
				•	

Item	Description	Qty	Unit	Rate	Amount
А	Aluminium hat and coat hook	148	No		
В	Rubber door stop fidxed to oncrete floor or masonry walling with and including 38mm rawl bolt	148	No		
С	PAINTING AND DECORATING Aluminium or other equal and approved wood primer Bck of wood surface exceeding 10mm girth but not exceeding 200mm girth	148	m		
	Knot, prime, stop, prepare and apply one undercoat and two finsihing coats polyurethane clear lacquer varnish on				
D	General surfaces of timber doors	614	m2		
Е	Ditto over 200mm but not exceeding 300mm girth	148	m		
F	Touch up primer prepare and apply one undercoat and two finishing coats gloss paint on metal work General surfaces steel casement doors	14	m2		
	Carried to collection				
	Bill No. 7 DOORS COLLECTION Total brought forward form page No Bill No 7 DOORS			Page No 12 13 14	Amount Kshs
	Carried to Summary				
	Carriou to Carrinary				

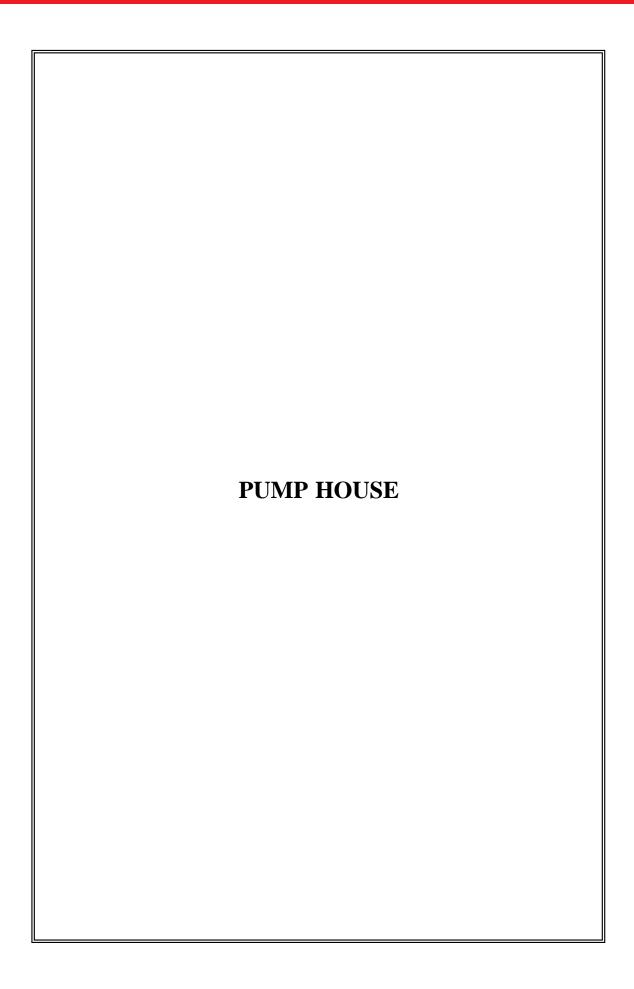
Item	Description	Qty	Unit	Rate	Amount
10111	BILL NO. 8	Qty	OTIL	rato	7 uno ant
	FINISHES				
	FLOOR FINISHES				
	Insitu cement and sand (1:3) screeded beds with steel				
	trowelled finsih on concrete				
	20mm Thick water proof cement screed backing finsihed		_		
Α	rough to receive bituminous felt	210	m2		
В	32mm wood floated to receive ceramic tile flooring	1,941	m2		
	, and the second				
С	30mm wood floated to receive granite tile flooring	92	m2		
	,				
	Prepare and apply 3 layers mastic asphalt to screed	470	0		
D	backings	173	m2		
	Approved coloured non-slip ceramic tiles and joint and				
	point with macthing cement and sand (1:3) mortar as				
	described				
Е	400x400x8mm thick in general floors	3,881	m2		
F	8x100mm high ceramic tile skirting	2,892	m		
	Approved coloured non slip polished granito tiles				
	jointed and pointed with matching cement and sand				
	(1:3) mortar as decsribed		_		
G	600x600x10mm thick in general floors	92	m2		
l	40.400	4.0			
Н	10x100mm high granito tile skirting	10	m		
	Form the officials				
	Epoxy floor finish	400	0		
J	3mm Thick in general floors	100	m2		
V	40v400mm high granita tile elvirting	10	m		
K	10x100mm high granito tile skirting	10	m		
	Bill No 8				
	FINISHES				
	Carried to collection				
	Carried to collection				

Item	Description	Qty	Unit	Rate	Amount
	·				
	CEILING FINISHES				
	Suspended ceilings comprising all necessary				
	aluminium/steel V carriers, panels suspension hangers, flush jointing and trap doors				
	nusii joinung and trap doors				
А	Minarite board acoustic ceilings	3,973	m2		
В	Extra over ceilings for access door size 700x700mm with 100x38mm treated cypress triming joists between the beams, 120x20mm wrot cypress frame all round and 13mm chipboard panel set loose on top of frame	3	No		
	Wrot pime grade cypress timber selected and kept clean				
С	75x25mm coved cornice	888	m		
	13mm thick cement sand (1:3) plaster to:-				
D	Soffits of suspended slabs; trowelled smooth	1,471	m2		
	WALL FINISHES				
	<u>Internal</u>				
	13mm thick cement sand (1:3) to;-				
Е	Walls trowelled smooth	9,873	m2		
F	Walls, wood floated to receive glazed wall tiles	1,820	m2		
G	Approved coloured 600x300x8mm ceramic wall tiles and fix with coloured cement to the satisfaction of the Architect inclduing all required labours for any identitified edges to be rounded	1,820	m2		
	Bill No 8				
	FINISHES				
	Carried to collection				

Item	Description	Qty	Unit	Rate	Amount
	EXTERNAL	٠.,	<u> </u>		7
A	Extra over stone walling for neat recessed horizontal key in cemnt mortar (1:3)	2,060	m2		
	13mm thick cement sand (1:3) plaster to:-				
В	Walls, and rendered surfaces of concrete	4275	m2		
	DADO RAIL				
J	100mm moulded dado rail cladded in stainless steel	2045	m		
	PAINTING AND DECORATING Aluminium or other equal and approved wood primer				
С	Bck of wood surface girth 100 - 200mm	888	m		
	Prepare and apply one undercoat and two finishing coats silk vinyl emulsion paint on				
D	General surfaces; plastered walls; internally general	9,873	m2		
Е	Surfaces; celotex internally and externally general	0	m2		
F	Surfaces plastered soffits of suspended slabs internally and externally	3,420	m2		
	Prepare and apply one undercoat and exterior paint as wallmaster on				
G	General surfaces rendered concrete frame externally	4275	m2		
	Bill No 8				
	FINISHES				
	Carried to collection				

Item	Description	Qty	Unit	Rate	Amount
		,			
	SECTION NO. 1				
	BILL NO 8				
	FINISHES				
	OOL L FOTION				
	COLLECTION				
				Page No	Amount Kshs
	Total Brought Forward from Page No.			15	
				16	
				17	
	Bill No 8				
	FINISHES				
	Carried to Summary				

Item	Description	Qty	Unit	Rate	Amount
	MAIN WORKS: SUMMARY				
1	FRAME			1	
2	WALLING , PARTIONING			2	
3	RAMPS, STAIRCASE, BALUSTRADES AND RAILING			5	
4	ROOFING			8	
5	WINDOWS			11	
6	DOORS			14	
7	FINISHES			18	
	Carried to Summary				



ITEM	DESCRIPTION	QTY	UNIT	RATE	AMOUNT
	BILL NO. 4 PUMP HOUSE				
	SUBSTRUCTURES (ALL PROVISIONAL)				
	EXCAVATION AND EARTHWORK				
А	TOP SOIL EXCAVATION Excavating oversite starting from existing ground level average 200mm deep to remove vegetable top soil and cart away	17	m2		
В	BULK EXCAVATION Mass excavation to reduce levels not exceeding 1.50m deep starting from stripped level	3	m3		
С	Ditto: Receive foundation trenches and bases between 0.00 - 1.50m deep starting from reduced level	8	m3		
D	Ditto: to receive cable trench ditto	1	m3		
Е	Ditto: to receive pit ditto	1	m3		
F	Extra over excavation for excavating in any class of rock in any position	1	m3		
G	Levelling and grading surfaces of rock excavation to receive concrete	6	m2		
н	SUNDRIES Allow for maintaining and supporting sides of excavations and ror keeping tree from railen materials.		Item		
J	Allow for keeping the whole of excavations free from all ground and runnig water		Item		
К	DISPOSAL AND BACKFILLING Return in, fill and ram well selected excavated material in layers not exceeding 150 mm around foundations	3	m3		
L	Load and cart away surplus excavated material as necessary	10	m3		
М	FILLING MATERIALS Murram filling to raise levels compacted in layers not exceeding 300mm	2	m3		
N	300mm Thick hardcore filling well handpacked, compacted and rolled in 2 layers not exceeding 150 mm thick	14	m2		
Р	50mm Thick quarry dust or murram blinding watered and well rammed to receive concrete slab (m.s)	14	m2		
	Carried to Collection				

ITEM	DESCRIPTION	QTY	UNIT	RATE	AMOUNT
А	INSECTICIDE TREATMENT Treat surface of hardcore with "Gladiator TC", Termidor or other equal and approved anti-termite insecticide applied strictly in accordance with manufactures printed instructions including providing a 5 years guarantee period.	14	m2		
В	DAMP PROOF MEMBRANE 0.50mm Thick Jumbolene polythene foam or other equal and approved damp proof membrane laid under surface bed with 300mm side and end laps (measured nett- allow for laps)	14	m2		
	CONCRETE WORK Plain concrete (1:4:8) as described in:	14	1112		
С	50mm Thick blinding to receive strip foundation	8	m2		
D	Ditto: pit	2	m2		
Е	Ditto: cable trench	20	m2		
	Vibrated Reinforced concrete class 25/20mm in:-				
F	Foundations in trenches, cast against faces of excavations	3	m3		
G	Ditto: concrete plinth	1	m3		
Н	200mm Ramp slab at gradient of 1:12	2	m2		
J	175mm Thick surface bed including thickening	14	m2		
K	Ditto: Ramp slab at gradient of 1:12	7	m2		
	Reinforcement				
	Provide and lay high yield steel reinforcement including bends, hooks, tying wire, distance blocks and spacers in structural concrete work High yield steel deformed bar reinforcement in:-				
L	12mm diameter bars	63	kg		
	Fabric reinforcement to B.S. 4483 and setting in concrete with 300mm side and end laps (measured net; allow for laps)				
М	Fabric mesh ref: A142 in concrete surface bed	14	m2		
	Carried to Collection				

PUMP HOUSE

ITEM	DESCRIPTION	QTY	UNIT	RATE	AMOUNT
	WROT FORMWORK AS DESCRIBED TO:-				
Α	Vertical sides of cable trench	7	m2		
В	Sides of slab over 150 but n.e 225mm high	11	m		
С	Edge of ramp; ditto	3	m		
	FOUNDATION WALLING				
	Chisel Dressed Natural Quarry Stone, bedded and jointed in cement and sand motar 1:3 including 20 mm wide hoop iron reinforcement in alternate course as described in:-				
D	200mm Thick wall	15	m2		
	PLINTH TREATMENT				
	Cement and sand (1;4) wood floated rendering to:-				
Е	15mm Thick plinths	3	m2		
	Prepare surface and apply two coats of black bituminous paint or other approved paint to:				
F	Rendered plinth	3	m2		
	PAVING AROUND THE BUILDING				
G	600 x 600 x 50mm Thick pre-cast concrete slabs laid on and including 50mm thick consolidated sand bed and 100mm thick murram sub-base - to fall and including all necessary excavations and anti-termite treatment to sub-base	13	m2		
	Carried to Collection				
	SUBSTRUCTURES				
	COLLECTION	Page No			
	Total Brought Forward from Page No.	740			
		1			
		2			
		3			
	Carried Forward to Summary				

ITEM	DESCRIPTION	QTY	UNIT	RATE	AMOUNT
	BILL NO. 2				
	REINFORCED CONCRETE SUPERSTRUCTURE				
	STRUCTURAL CONCRETE WORK				
	Vibrated reinforced concrete class 25/20mm, as described, in:-				
	5	0	0		
A	Beams	2	m3		
В	200mm Thick suspended roof slab	22	m3		
	Reinforcement Provide and lay high yield steel reinforcement including				
	bends, hooks, tying wire, distance blocks and spacers in structural concrete work				
	High yield steel deformed bar reinforcement as:-				
С	8mm diameter bars	25	kg		
D	12mm; ditto	298	kg		
Е	16mm; ditto	158	kg		
	Wrot formwork as described to:-				
F	Sides and soffits of roof beams	22	m2		
G	Soffit of suspended roof slabs	22	m2		
н	Sides of slab over 150mm but not exceeding 225mm high	14	m2		
	Carried Forward to Summary				

ITEM	DESCRIPTION	QTY	UNIT	RATE	AMOUNT
	ELEMENT NO. 3				
	WALLING AND PARTITIONS				
	MASONRY WALLING				
	EXTERNAL WALLING				
	Machine cut natural stone bedded and jointed in gauged mortar (1:4) with and including 20mm hoop iron reinforcement in every other alternate course as described in:-				
А	200mm Thick external wall	32	m2		
	Louvre Block Walling				
	200 mm Thick precast concrete louvre block walling, bedded and jointed in (1:4) cement and sand mortar and reinforced with and including 10 mm square bars in vertical joints				
В	Parapet wall	3	m2		
	Precast concrete class 20 (12mm,aggregate) including formwork, finishing fair face on all exposed surfaces, and bedding and jointing in cement and sand (1:3) mortar				
С	275 x 75mm Thick twice weathered and throated coping on top of parapet walls		m2		
	Hessian based bituminous felt damp poofing course laid on cement and sand (1:4) mortar				
D	200 mm Wide	11	m2		
	INTERNAL WALLING				
	Machine cut natural stone bedded and jointed in gauged mortar (1:4) with and including 20mm hoop iron reinforcement in every other alternate course as described in:-				
Е	200mm Thick wall	3	m2		
	Hessian based bituminous felt damp poofing course laid on cement and sand (1:4) mortar				
F	200mm wide	3	m2		
	Carried Forward to Summary				

ITEM	DESCRIPTION	QTY	UNIT	RATE	AMOUNT
	BILL NO. 4				
	ROOFING				
	WATERPROOFING				
	<u>GUTTERS</u>				
	Insitu cement and sand (1:3) screeded beds, with steel trowelled finish, on concrete				
А	12mm Screed finished to receive water proofing membrane (m.s)	28	m2		
	Waterproofing with 25mm Thick mastic asphalt material or other equal and approved products in accordance with the manufacturer's specifications and a ten year guarantee				
В	Gutter bed and side surfaces (internally)	28	m2		
	Prepare and apply three coats of aluminium reflective paint available from approved manufacturer on:-				
С	Waterproofed surfaces	28	m2		
	Prepare and apply three coats first quality (exterior) emulsion paint available from approved manufacturer as described on :-				
D	Rendered surfaces of gutter bed soffites and fascia (externally)	28	m2		
	Carried Forward to Summary				

ITEM	DESCRIPTION	QTY	UNIT	RATE	AMOUNT
	ELEMENT NO. 5				
	<u>DOORS</u>				
	MILD STEEL DOORS				
	Supply, assemble and fix the following purpose made louvred mild steel doors, primed with red oxide primer				
	before delivery to site; complete with hinges flush bolts,				
	drop bolts, union steel door locks with handles, building in lugs to jambs, plugging and screwing to head and sill;				
	and bedding frames in water proof cement and sand (1:3) mortar; and pointing in approved mastic including oiling,				
	easing and adjusting				
Α	Double leaf door overall size 1930 x 2400mm High	1	No		
В	Ditto:1500 x 2400mm High	1	No		
	PAINTING AND DECORATION				
	Touch up primer prepare and apply three coats gloss oil paint to steel works on:-				
С	General metal surfaces	8	m2		
	Carried Forward to Summary of Section No.4				

ITEM	DESCRIPTION	QTY	UNIT	RATE	AMOUNT
	BILL NO. 6				
	<u>FINISHES</u>				
	EXTERNAL WALL FINISHES				
	15 mm cement and sand (1:4) render, finished with wood float to:-				
A	Wall surfaces	32	m2		
В	Upstand surfaces	10	m2		
	Prepare and apply three coats first quality (exterior) emulsion paint available from approved manufacturer as described on :-				
С	Rendered surfaces	42	m2		
	INTERNAL WALL FINISHES				
	12mm (minimum) two coat lime plaster as described to:-				
D	Concrete or masonry surfaces internally	44	m2		
	Prepare and apply three coats first quality silk vinyl matt paint to:-				
Е	Plastered masonry and concrete surfaces	44	m2		
	Carried to Collection				

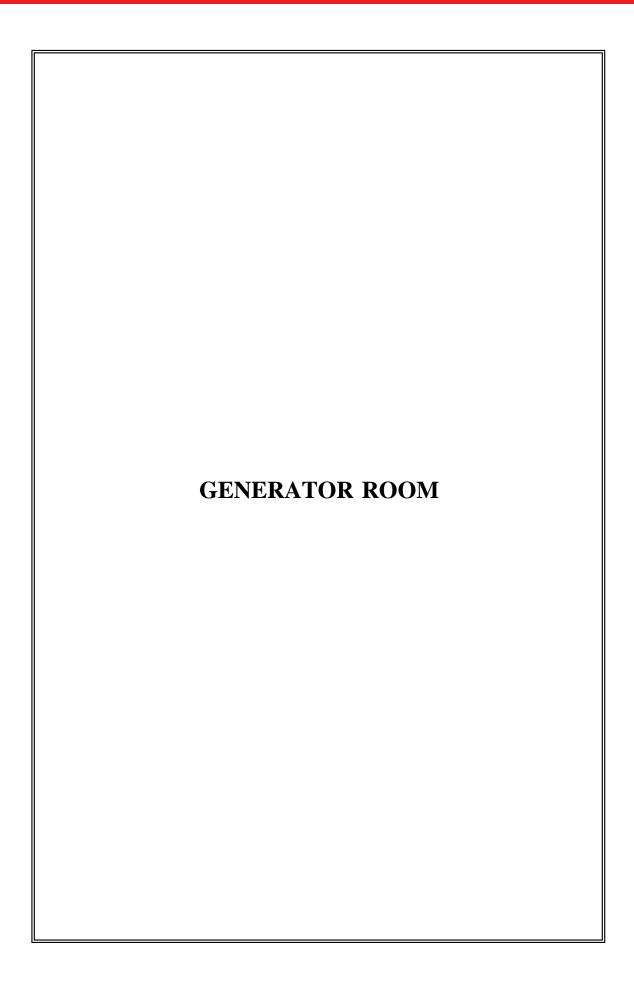
PUMP HOUSE

ITEM	DESCRIPTION	QTY	UNIT	RATE	AMOUNT
	FLOOR FINISHES				
	Cement and sand (1:3) screeds, backings, beds etc				
А	15mm Thick bed finished to receive terrazzo paving (m.s)	22	m2		
	Polished terrazzo paving as described				
В	25mm Thick paving to floor including sanding	22	m2		
	CEILING FINISHES				
	PAINTING AND DECORATING				
	12mm (minimum) two coat lime plaster as described to:-				
С	Concrete soffits	22	m2		
	Prepare and apply three coats first quality emulsion paint on:-				
D	General surfaces; soffits of suspended slabs	22	m2		
	Carried to Collection				
	FINISHES				
	COLLECTION	Page			
	Total Brought Forward from Page No.	No			
		8			
		9			
	Carried Forward to Summary of Section No.4				

ITEM	DESCRIPTION	QTY	UNIT	RATE	AMOUNT
	BILL NO. 7				
	BUILDERS WORK IN CONNECTION WITH SERVICES				
А	Allow for construction of cable trench, making holes, chasing walls, floors inclusion of sleeves and other items necessary for the proper carrying out of the installations incudding all builder's work of making good all surfaces		ltem		
	Carried Forward to Summary of Section No.4				

PUMP HOUSE

ITEM	DESCRIPTION	QTY	UNIT	RATE	AMOUNT
	<u>SUMMARY</u>				
	BILL NO. 9				
	<u>PUMPHOUSE</u>	Page No			
1	SUBSTRUCTURES	3			
2	R.C. SUPERSTRUCTURE	4			
3	WALLING AND PARTITIONS	5			
4	ROOFING	7			
5	DOORS	9			
6	FINISHES	10			
7	BUILDER'S WORK IN CONNECTION WITH SERVICES (B.W.I.C)	11			
	Carried to Main Works Summary				



ITEM	DESCRIPTION	QTY	UNIT	RATE	AMOUNT
	BILL NO. 5 GENERATOR HOUSE				
	SUBSTRUCTURES (ALL PROVISIONAL) EXCAVATION AND EARTHWORK TOP SOIL EXCAVATION				
А	Excavating oversite starting from existing ground level average 200mm deep to remove vegetable top soil and cart away	50	m2		
В	BULK EXCAVATION Mass excavation to reduce levels not exceeding 1.50m deep starting from stripped level	21	m3		
С	Ditto: Receive foundation trenches and bases between 0.00 - 1.50m deep starting from reduced level	31	m3		
D	Extra over excavation for excavating in any class of rock in any position	7	m3		
Е	Levelling and grading surfaces of rock excavation to receive concrete	20	m2		
F	SUNDRIES Allow for maintaining and supporting sides of excavations and ror keeping tree from failen materials.		Item		
G	Allow for keeping the whole of excavations free from all ground and runnig water		Item		
А	DISPOSAL AND BACKFILLING Return in, fill and ram well selected excavated material in layers not exceeding 150 mm around foundations	25	m3		
В	Load and cart away surplus excavated material as necessary	27	m3		
	FILLING MATERIALS				
С	Murram filling to raise levels compacted in layers not exceeding 300mm	50	m3		
D	300mm Thick hardcore filling well handpacked, compacted and rolled in 2 layers not exceeding 150 mm thick	44	m2		
Е	50mm Thick quarry dust or murram blinding watered and well rammed to receive concrete slab (m.s)	44	m2		
	INSECTICIDE TREATMENT				
F	Treat surface of hardcore with "Gladiator TC", "Termidor" or other equal and approved anti-termite insecticide applied strictly in accordance with manufactures printed instructions including providing a 5 years guarantee period	44	m2		
G	DAMP PROOF MEMBRANE 0.50mm Thick Jumbolene polythene foam or other equal and approved damp proof membrane laid under surface bed with 300mm side and end laps (measured nett- allow for laps)	44	m2		
	Carried to Collection				

ITEM	DESCRIPTION	QTY	UNIT	RATE	AMOUNT
	CONCRETE WORK				
	Plain concrete (1:4:8) as described in:				
Α	50mm Thick blinding to receive strip foundation	21	m2		
	Vibrated Reinforced concrete class 25/20mm in:-				
В	Foundations in trenches, cast against faces of excavations	4	m3		
С	175mm Thick surface bed including thickening	44	m2		
D	Ditto: Ramp slab at gradient of 1:12	5	m2		
	Reinforcement Provide and lay high yield steel reinforcement including bends, hooks, tying wire, distance blocks and spacers in structural concrete work				
E	<u>High yield steel deformed bar reinforcement in:-</u> 10mm diameter bar	246	kg		
	Fabric reinforcement to B.S. 4483 and setting in concrete with 300mm side and end laps (measured net; allow for laps)				
F	Fabric mesh ref: A142 in concrete surface bed	44	m2		
	WROT FORMWORK AS DESCRIBED TO:-				
G	Sides of slab over 150mm but n.e 225mm high	27	m		
Н	Edge of ramp; ditto	3	m		
	FOUNDATION WALLING				
	Chisel Dressed Natural Quarry Stone, bedded and jointed in cement and sand motar 1:3 including 20 mm wide hoop iron reinforcement in alternate course as described in:-				
J	200mm Thick wall	42	m2		
	PLINTH TREATMENT				
	Cement and sand (1:4) wood floated rendering to:-				
K	15mm Thick plinths	16	m2		
	Prepare surface and apply two coats of black bituminous paint				
	or other approved paint to:				
L	Rendered plinth	16	m2		
	PAVING AROUND THE BUILDING				
М	600x600x50mm Thick pre-cast concrete slabs laid on and including 50mm thick consolidated sand bed and 100mm Thick murram sub-base - to fall and including all necessary excavations and anti-termite treatment to sub-base	36	m2		
	Carried to Collection				

ITEM	DESCRIPTION	QTY	UNIT	RATE	AMOUNT
	Section No. 2				
	Bill No. 1				
	SUBSTRUCTURES				
	COLLECTION	Page No			
	Total Brought Forward from Page No.	No			
		1			
		2			
	Carried Forward to Summary				
	caca i o mara to cammary				

ITEM	DESCRIPTION	QTY	UNIT	RATE	AMOUNT
	ELEMENT NO. 2				
	REINFORCED CONCRETE SUPERSTRUCTURE				
	STRUCTURAL CONCRETE WORK				
	Vibrated reinforced concrete class 25/20mm, as described, in:-				
Α	Beams	4	m3		
В	200mm Thick solid suspended slab	31	m2		
С	Ditto: Gutter side walls	12	m2		
D	Ditto: Gutter bed	17	m2		
Е	Gutter beams	2	m2		
	Reinforcement Provide and lay high yield steel reinforcement including bends, hooks, tying wire, distance blocks and spacers in structural concrete work High yield steel deformed bar reinforcement as:-				
F	8mm diameter bars	184	kg		
G	12mm; ditto	520	kg		
Н	16mm; ditto	195	kg		
J	20mm; ditto	198	kg		
K	25mm; ditto	698	kg		
	Wrot formwork as described to:-				
L	Sides and soffits roof beams	38	m2		
М	Soffit of suspended floor slabs	31	m2		
N	Ditto: Gutter bed	17	m2		
Р	Sides of gutter walls	25	m2		
Q	Ditto: Gutter beams	25	m2		
R	Sides of slab over 150mm but not exceeding 225mm high	23	m		
	Carried Forward to Summary				

ITEM	DESCRIPTION	QTY	UNIT	RATE	AMOUNT
	ELEMENT NO. 3				
	WALLING AND PARTITIONS				
	MASONRY WALLING				
	EXTERNAL WALLING				
	Machine cut natural stone bedded and jointed in gauged mortar (1:4) with and including 20mm hoop iron reinforcement in every other alternate course as described in:-				
Α	200mm Thick external wall	44	m2		
В	Ditto: Parapet wall	23	m2		
	Louvre Block Walling				
	200mm Thick precast concrete louvre block walling, bedded and jointed in (1:4) cement and sand mortar and reinforced with and including 10mm square bars in vertical joints				
С	Parapet wall	10	m2		
	Precast concrete class 20 (12mm,aggregate) including formwork, finishing fair face on all exposed surfaces, and bedding and jointing in cement and sand (1:3) mortar				
D	275 x 75mm Thick twice weathered and throated coping on top of parapet walls	23	m2		
	Hessian based bituminous felt damp poofing course laid on cement and sand (1:4) mortar				
Е	200mm Wide	23	m		
	Carried to Collection				

ITEM	DESCRIPTION	QTY	UNIT	RATE	AMOUNT
	INTERNAL WALLING				
	Machine cut natural stone bedded and jointed in gauged mortar (1:4) with and including 20mm hoop iron reinforcement in every				
	other alternate course as described in:-				
А	200mm Thick wall	10	m2		
	Hessian based bituminous felt damp poofing course laid on cement and sand (1:4) mortar				
В	200mm wide	4	m2		
	Carried to Collection				
	WALLING AND PARTITIONS				
	COLLECTION				
	Total Brought Forward from Page No.	Page No			
	Total blought Folward Holli Fage No.	740			
		5			
		6			
	Carried Forward to Summary of Section No.4				
L					

ITEM	DESCRIPTION	QTY	UNIT	RATE	AMOUNT
	ELEMENT NO. 4				
	ROOFING				
	WATERPROOFING				
	GUTTERS Insitu cement and sand (1:3) screeded beds, with steel				
	trowelled finish, on concrete				
А	12mm Screed finished to receive water proofing membrane (m.s)	573	m2		
	Waterproofing with 25mm Thick mastic asphalt material or other equal and approved products in accordance with the manufacturer's specifications and a ten year guarantee				
В	Gutter bed and side surfaces (internally)	83	m2		
	Prepare and apply three coats of aluminium reflective paint available from approved manufacturer on:-				
С	Waterproofed surfaces	573	m2		
	Prepare and apply three coats first quality (exterior) emulsion paint available from approved manufacturer as described on :-				
D					
	Rendered surfaces of gutter bed soffites and fascia (externally)	93	m2		
	ROOF DRAINAGE				
	UPVC downpipes				
Е	100mm Diameter UPVC rainwater downpipe fixed with mild steel holderbats (m.s) plugged and screwed to walls	12	m		
F	Extra over down pipe for 600mm swan neck bend	4	No		
G	Ditto: 100mm Diameter outlet	4	No		
н	Ditto: Shoe	4	No		
J	Fulbora outlet	4	No		
К	25 x 3mm Thick mild steel bracket 575mm long thee times bent and fixed to walls	12	No		
	Carried Forward to Summary				
L					

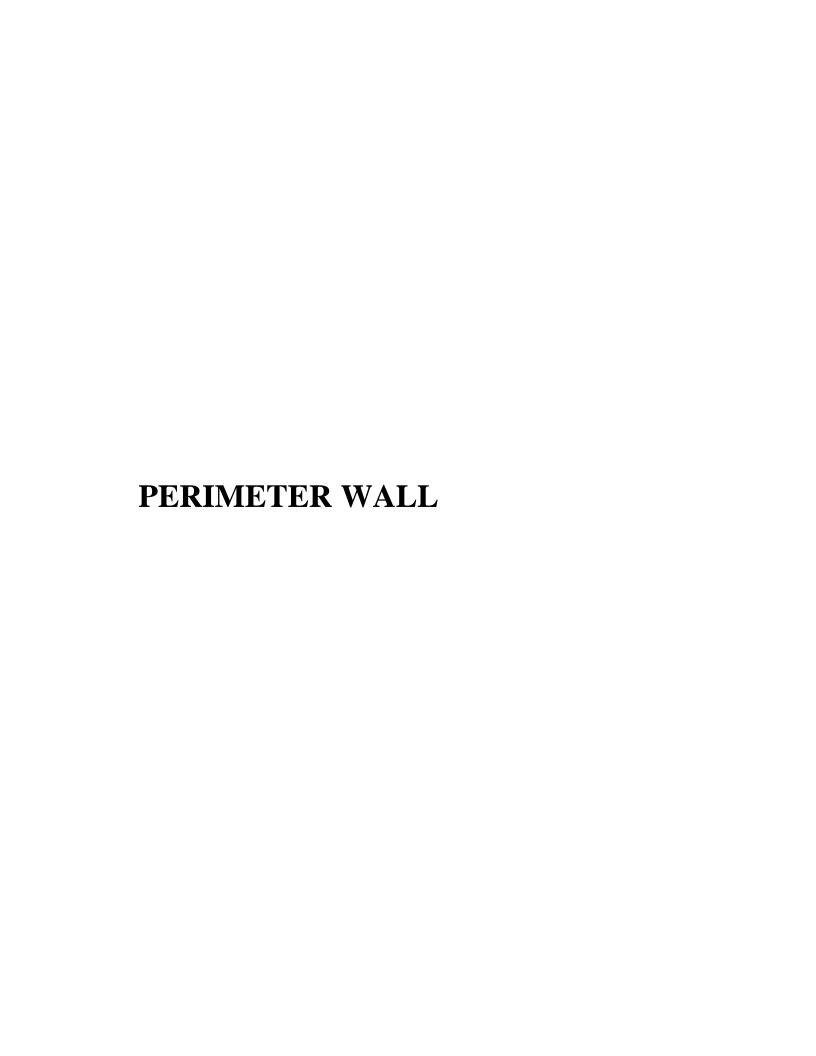
ITEM	DESCRIPTION	QTY	UNIT	RATE	AMOUNT
	ELEMENT NO. 5				
	DOORS				
	MILD STEEL DOORS				
	Supply, assemble and fix the following purpose made louvred mild steel doors, primed with red oxide primer before delivery to site; complete with hinges flush bolts, drop bolts, union steel door locks with handles, building in lugs to jambs, plugging and screwing to head and sill; and bedding frames in water proof cement and sand (1:3) mortar; and pointing in approved mastic including oiling, easing and adjusting				
Α	Double leaf door overall size 1800 x 2400mm High	1	No		
В	Ditto:1500 x 2400mm High	1	No		
	PAINTING AND DECORATION				
	Touch up primer prepare and apply three coats gloss oil paint to steel works on:-				
С	General metal surfaces	16	m2		
	Carried Forward to Summary				

ITEM	DESCRIPTION	QTY	UNIT	RATE	AMOUNT
	ELEMENT NO. 6				
	<u>FINISHES</u>				
	EXTERNAL WALL FINISHES				
	15 mm cement and sand (1:4) render, finished with wood float to:-				
Α	Concrete surfaces	14	m2		
	Prepare and apply three coats first quality (exterior) emulsion paint available from approved manufacturer as described on :-				
В	Plastered concrete surfaces	14	m2		
	10mm Deep half round neat horizontal joints (key pointing) in cement and sand mortar (1:3) as described in:-				
С	Stone wall surfaces	67	m2		
	INTERNAL WALL FINISHES				
	12mm (minimum) two coat lime plaster as described to:-				
D	Concrete or masonry surfaces internally	67	m2		
	Prepare and apply three coats first quality silk vinyl matt paint to:-				
E	Plastered masonry and concrete surfaces	67	m2		
	,				
	Carried to Collection				

ITEM	DESCRIPTION	QTY	UNIT	RATE	AMOUNT
	FLOOR FINISHES				
	Cement and sand (1:3) screeds, backings, beds etc				
Α	15mm Thick bed finished to receive terrazzo paving (m.s)	26	m2		
	Polished terrazzo paving as described				
В	25mm Thick paving to floor including sanding	26	m2		
С	100mm high x 20mm Thick skirting with square top and coved at junction with floor	22	m		
	Plastic dividing strips				
D	25x3mm strip set vertically in paving to form panels	66	m		
	CEILING FINISHES				
	PAINTING AND DECORATING				
	12mm (minimum) two coat lime plaster as described to:-				
Е	Concrete soffits	39	m2		
	Prepare and apply three coats first quality emulsion paint on:-				
F	General surfaces; soffits of suspended slabs	39	m2		
	Carried to Collection				
	Section No. 2 Bill No. 6 FINISHES COLLECTION Total Brought Forward from Page No.	Page No 9 10			
	Carried Forward to Summary				

ITEM	DESCRIPTION	QTY	UNIT	RATE	AMOUNT
	ELEMENT NO. 7				
	BUILDERS WORK IN CONNECTION WITH SERVICES				
A	Allow for construction of cable trench, making holes, chasing walls, floors inclusion of sleeves and other items necessary for the proper carrying out of the installations incudding all builder's work of making good all surfaces		Item		
	Carried Forward to Summary				

ITEM	DESCRIPTION	QTY	UNIT	RATE	AMOUNT
	SUMMARY				
	BILL NO. 10				
	GENERATOR HOUSE	Page No			
1	SUBSTRUCTURES	3			
2	R.C. SUPERSTRUCTURE	4			
3	WALLING AND PARTITIONS	6			
4	ROOFING	7			
5	DOORS	8			
6	FINISHES	10			
7	BUILDER'S WORK IN CONNECTION WITH SERVICES (B.W.I.C)	11			
	Carried to Main Works Summary				



ITEM	DESCRIPTION	QTY	UNIT	RATE	AMOUNT
	BILL NO. 6: PERIMETER WALL				
	ELEMENT NO. 1 SUBSTRUCTURES (All Provisional) SITE PREPARATION				
А	Clear site of all bushes, shrubs and undergrowth, grub up roots; and dispose all the arisings as directed by the Project Manager	390	SM		
В	Remove existing debris and soil along foundation trench ready to receive blinding/masonry walling	234	СМ		
С	Obtain all requisite permits; Cut down trees, split into small pieces, grub up roots and backfill resultant excavation with approved material; dispose resultant material as directed by Project Manager Trees girth over 1200mm but not exceeding 1800mm	1	No		
	EXCAVATIONS Excavations including maintaining and supporting sides and keeping free from water, mud and fallen material				
D	Excavate foundation trench not exceeding 1.50 metres deep starting from reduced level and stockpile on site as directed	72	СМ		
Е	Excavate for column bases; ditto	134	СМ		
F	Extra over all excavations for all classes of rock occuring at any depth	2	СМ		
G	PLANKING AND STRUTTING Allow for maintaining and supporting sides of excavations and for keeping the same free from fallen materials.		Item		
Н	DISPOSAL OF WATER Allow for keeping excavations free of water and mud by pumping, bailing or other approved means.		Item		
J	FILLINGS / DISPOSAL Return, fill and ram selected imported murram material around foundations.	387	СМ		
K	Load, wheel and landscape surplus excavated material where directed by engineer on site	215	СМ		
	Carried to Collection				

ITEM	DESCRIPTION	QTY	UNIT	RATE	AMOUNT
	CONCRETE WORK				
	Concrete 1:3:6, as described, in:-				
Α	50mm Thick blinding to strip foundation	390	SM		
В	Ditto; to column bases	334	SM		
	Reinforced concrete 1:2:4, as described, in:-				
С	Strip foundations	78	СМ		
D	Column bases	84	СМ		
Е	Starter columns	17	СМ		
	Reinforcement				
	<u>Deformed steel reinforcement bars in structural concrete work</u>				
	including bends, hooks, tying wire and spacer blocks				
F	8mm diameter bars	1458	KG		
G	10mm ditto	1404	KG		
Н	12mm ditto	2472	KG		
	Sawn Formwork to:-				
J	Sides of strip foundations	260	SM		
K	Sides of starter columns	348	SM		
	Walling in natural coursed stone obtained from an approved quarry, jointed and bedded in gauged mortar (1:3)				
L	200mm Thick wall in foundations	722	SM		
	Expansion joint				
М	25mm Thick x 200mm wide styropol expansion joint filler	33	LM		
	PLINTH				
	12mm Cement and sand (1:3) render on stone or concrete work				
N	Concrete or masonry walling plinths	650	SM		
	Carried to Collection				

ITEM	DESCRIPTION	QTY	UNIT	RATE	AMOUNT
	DILL MO G				
	BILL NO. 2				
	Element No. 1				
	SUBSTRUCTURES				
	COLLECTION	Page			
	Total Brought Forward from Page No.	No			
		1			
		2			
	Carried Forward to Summary of Bill No. 2				

ITEM	DESCRIPTION	QTY	UNIT	RATE	AMOUNT
А	ELEMENT NO. 2: SUPERSTRUCTURE CONCRETE WORK Reinforced concrete 1:2:4, as described, in:- Columns Reinforcement	45	СМ		
В	Deformed steel reinforcement bars in structural concrete work including bends, hooks, tying wire and spacer blocks 8mm diameter bars	1191	KG		
С	12mm diameter bars	2143	KG		
D	Sawn Formwork to:- Sides of columns	510	SM		
E	WALLING Walling in Dressed natural coursed stone obtained from an approved quarry, jointed and bedded in gauged mortar (1:3) and including 25g hoop iron reinforcement strip in every alternate course 200mm Thick walling; Machine-cut	1502	SM		
F	Expansion joint 25mm Thick x 200mm wide styropol expansion joint filler	48	LM		
G	Coping 250x50mm Thick precast concrete coping in cement sand mortar mix 1:4, twice weathered and throated; to tops of perimeter wall	650	LM		
Н	400x400x50mm thick precast concrete column cap in cement sand mortar mix 1:4, four times weathered and throated; to tops of columns	232	No		
J	Wall Finishes Extra Over masonry walling for neat recessed horizontal key in cement mortar (1:3)	3004	SM		
K	12mm Cement and sand (1:3) render on stone or concrete work Concrete surfaces	255	SM		
L	Razor wire Supply and fix 600mm diameter non-electrified standard gauge galvanized razor wire from an approved manufacturer, complete with 25x25x3mm SHS at 1.50m centers, fixed strictly in accordance with the manufacturer's written instructions	0	LM		
	Carried Forward to Summary of Bill No. 2				

ITEM	DESCRIPTION	QTY	UNIT	RATE	AMOUNT
	ELEMENT NO. 3				
	STEEL METAL GATE				
А	Provide purpose made steel metal gate double leaf gate overall size 6500 x 2000mm high, red oxide primed frame consisting of 100x50x3mm RHS as main frame with 2No horizontal intermediate railing in 50x50x1.5mm SHS including intermediate vertical rails at 200mm c/c in 50x25x1.5mm SHS including 1.5mm MS plate, 600mm high, welded to the steel members and fix steel frame lugs to concrete column including locking bolts and all other necessary accessories	1	No		
В	Ditto; 2000 x 2000mm high pedestrian gate	1	No		
С	Painting and decoration Touch up primer, prepare and apply one undercoat and two finishing coats gloss paint on metal frame of gates (both sides measured)	15	SM		
	Carried Forward to Summary				

ITEM	DESCRIPTION	QTY	UNIT	RATE	AMOUNT
	SUMMARY				
	PERIMETER WALL	Page No			
1	SUBSTRUCTURES	3			
2	SUPERSTRUCTURE	4			
3	STEEL METAL GATE	5			
	Carried to Main Works Summary				

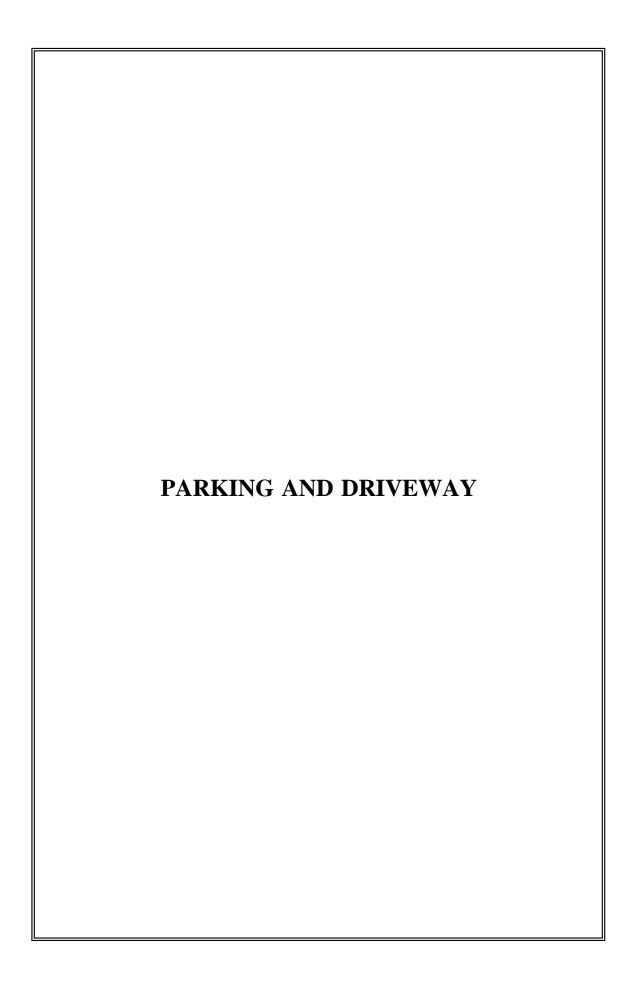
	SEPTIC TANK	

Item	Description	Unit	Qty	Rate	Amount
	BILL NO. 7: SEPTIC TANK				
	45,000 LITRES CAPACITY SEPTIC TANK.				
	Excavation Excavate in pit for septic tank starting from ground level				
Α	Depth not exceeding (ne) 1.5m	125	СМ		
В	Ditto,depth not limited to t.n 1.5 m but n.e 3.0m	78	СМ		
С	Ditto,depth not limited to 3.0 m but n.e 4.5m	39	СМ		
D	Ditto,depth not limited to 4.5m but n.e 6.0 m	39	СМ		
Е	Trim bottom of excavated surface	128	SM		
F	Extra over for excavation in rock class II	25	СМ		
G	Planking & Strutting Allow for planking and strutting to sides of trenches tank pit				
Н	Dewatering Allow for keeping trenches free of under ground water				
J	Concrete class 15 (mix 1 :3:6) Mix and place 50mm concrete blinding	38	SM		
	Vibrated reinforced concrete class 20/20 (mix 1 :2:4)				
K	Mix and place 200/300 mm thick concrete in base slab	13	СМ		
L	Ditto,but in 250 mm thick wall	17	СМ		
N	Ditto,but in 200 mm thick wall	4	СМ		
Р	Ditto,but in 150 mm thick scum baffle wall	3	СМ		
Q	Ditto,but in 200mm thick suspended cover slab	10	СМ		
	Carried to collection				

SEPTIC TANK

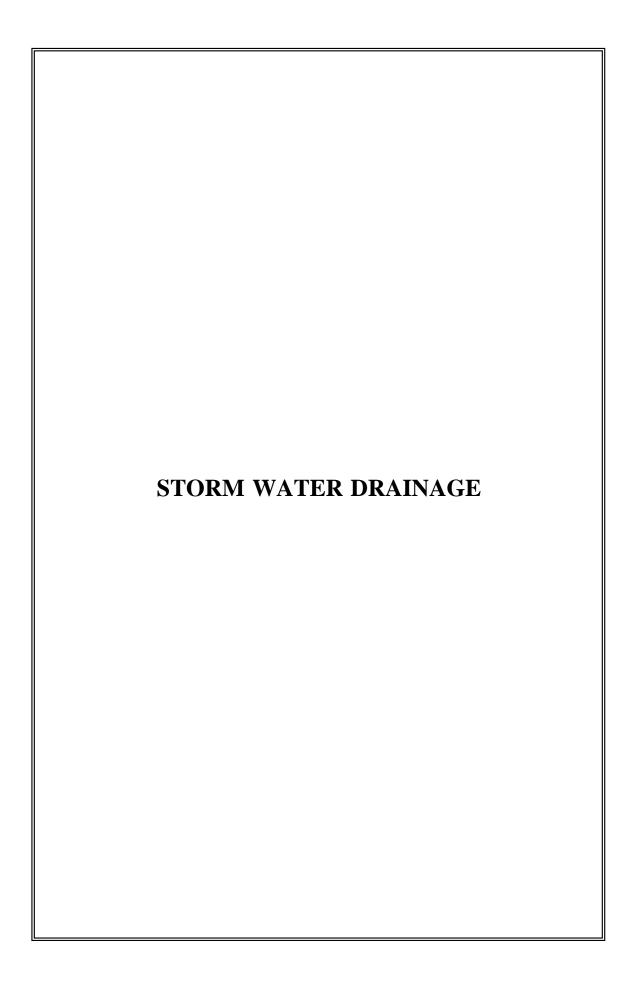
Item	Description	Unit	Qty	Rate	Amount
	Ribbed bar steel reinforcement				
А	8mm diameter bars	130	Kg.		
A	onin daneter bars	130	rtg.		
В	10 mm diameter bars	1150	Kg		
С	12 mm diameter bars	1275	Kg.		
D	Mesh fabric B.R.C. type A142 in two layers Formwork	5	SM		
	Sawn formwork to:-				
E	Interior sides of vertical walls	93	SM		
F	External sides of vertical walls	78	SM		
G	Soffits of suspended slab	38	SM		
Н	Sides of suspended slab, 150 mm-225 mm wide	23	LM		
J	Ditto to sides of entry and exit manholes	4	SM		
К	Boxing in formwork to form opening in cover slab for 600 x 450 mm manhole cover and frame, 150 - 225 mm wide	5	LM		
L	WATER PROOF CEMENT RENDERING 12mm thick sulphate resisting cement sand (mix 1:3) to base slab	38	SM		
М	Ditto to sides of vertical walls	93	SM		
	Carried to collection				
	Carried to collection				

Item	Description	Unit	Qty	Rate	Amount
A	SOAK PITS AND MANHOLES Excavate pit for circular soak pit as per detailed drawing Depth not exceeding (ne) 1.5m	10	СМ		
В	Ditto,depth not limited to t.n(1.5 m but n.e 3.0m	10	СМ		
С	Ditto,depth not limited to 3.0 m but n.e 4.5m	10	СМ		
D	Ditto,depth not limited to 4.5m but n.e 6.0 m	5	СМ		
Ł	Concrete class 15 (mix 1 :3:6) Mix and place 50mm thick concrete blinding in footing	8	SM		
F	Ditto but 200mm thick footing	2	СМ		
G	Walling 150mm thick dressed natural stone to detail to soakpits & Man holes 50(5345)	13	SM		
Н	12mm thick water proof cement rendering to vertical walls	93	SM		
J	Vibrated reinforced concrete class 20/20 (mix1:2:4) Mix and place concrete class 20/20 in 150mm thick suspended slab	2	СМ		
К	Ribbed steel reinforcement bars to 10mm diameter round bars	25	Kg		
L	Provide 200 mm diameter stone block or hardcore in soak pits	20	СМ		
М	32mm thick CEMENT/SAND (1:3) screed with smooth finish to all concreted surfaces	48	SM		
N	Provide and fix 100mm G.I. pipe for septic tank breather		ITEM		
	Carried to collection				
Item	Description	Unit	Qty	Rate	Amount
	COLLECTION				
	Brought from pg 1 of 3				
	Brought from pg 2 of 3				
	Brought from above				
	TOTALS CARRIED TO SUMMARY				



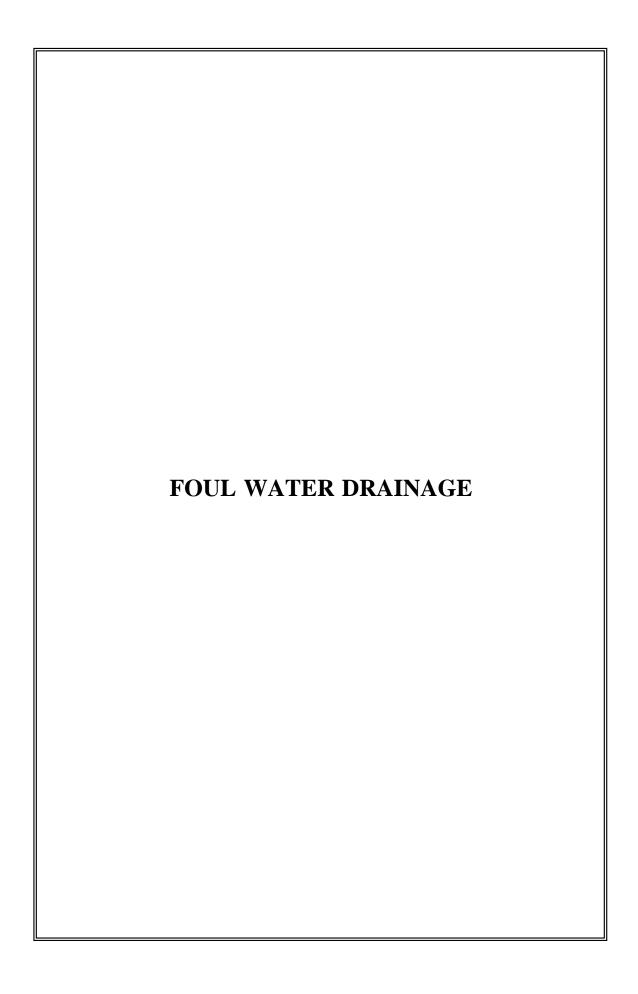
PARKING AND DRIVEWAY

Item	Description	Qty	Unit	Rate	Amount
	BILL NO. 8: PARKING AND DRIVEWAYS				
	ELEMENT NO. 1 SITE PREPARATION				
А	Clear road/ parking of all grass, bushes, shrubs, small trees and the like and grub up roots, and cart away.	3000	SM		
В	Cut trees average 900-1200mm girth measured at a height of 1m from ground level including grubbing up roots and disposing as directed by the Project Manager	3	NO		
С	Excavate to reduce levels and form levels and cart away arising material as directed depth 0-1.5m	900	СМ		
D	Excavate in bulk exceeding 3.0m but n.e 1.5m from ground level and cart away	1800	СМ		
E	Treat surface of formation with approved total persistent herbicide.	3000	SM		
	CABRO PAVED YARDS				
F	Provide lay and compact to 98% B.S,300mm deep approved layers n.e 150mm approved imported fill material as murram or red soil	900	СМ		
G	Provide, lay and compact 150mm thick approved hand packed hardcore base	900	СМ		
Н	Ditto but 300mm Thick compacted in layers of 150mm	900	СМ		
J	Provide, lay, spread and compact 100mm thick approved sand bed blinding to receive cabro blocks.	3000	SM		
К	60mm Thick medium duty precast concrete paving blocks minimum strength of 49/NM2 laid on sand bed blinding interlocking	3000	SM		
L	KERBS AND CHANNELS Provide and joint 250 x 125mm pre-cast concrete half battered kerbs on 300 x 325mm concrete bed and haunch to detail and to include all necessary excavations, haunching and disposal of surplus material	300	M		
М	150mm high road channel around the kerbs	300	М		
N	Prepare and apply three coats first quality road marking paint as 'Crown' or approved alternate equal	400	М		
	Carried to Collection				




ITEM	DESCRIPTION	UNIT	QTY	RATE	AMOUNT
	BILL NO. 9				
	STORM WATER DRAINAGE (ALL PROVISIONAL) COVERED / CLOSED STORM DRAIN				
	Excavations include maintaining and supporting sides of all excavations and keeping same free from all fallen materials, mud and water by pumping, bailing or otherwise				
А	Excavate for precast concrete pipe 300mm diameter, depth not exceeding 1.50 metres average depth 800mm and shape for the drain and cart away surplus material from site	m2	80		
В	Ditto 450mm diameter, ditto	m2	70		
	<u>Drain</u>				
С	Provide, lay and compact approved murram bedding 100mm thick to Engineer's approval	m	150		
D	150mm Thick concrete bed class 15 as per Engineer's approval	m2	60		
Е	Ditto: walls	m2	96		
F	225mm diameter shallow drain	m	80		
G	Provide, lay and joint with 1:3 mortar precast concrete pipe 300mm diamater	m	80		
Н	Ditto; 450mm diamater	m	70		
	<u>Drop Inlets</u>				
А	Provide all materials and construct drop manhole size 1200 x 1000 x 1500mm depth (average) in 200mm Thick concrete (1:2:4 mix) wall including BRC mesh No.65, base slab, formwork, all necessary excavations, disposal of surplus materials part return fill and ram all to Engineer's approval	No	5		
	Gulley Pots				
В	Provide all materials and construct gulley pot size 450 x 450 x 850mm depth (average) in 150mm Thick masonry wall, concrete1:2:4 mix in base, cover slab and edging, formwork, all necessary excavations, disposal of surplus materials part return fill and ram all to Engineer's approval	No	25		
С	345 x 406mm precast concrete filled gully grating	No	25		
	Carried to Collection				

ITEM	DESCRIPTION	UNIT	QTY	RATE	AMOUNT
	OPEN STORM DRAIN				
	Excavations include maintaining and supporting sides of all excavations and keeping same free from all fallen materials, mud and water by pumping, bailing or otherwise				
Α	Excavate for precast invert block drain 300mm Diameter, depth not exceeding 1.50 metres average depth 800mm and shape for the drain and cart away surplus material from site	m3	150		
В	<u>Drain</u> Provide, lay and compact approved murram bedding 100mm thick to Engineer's approval	m	150		
С	Provide, lay and joint with 1:3 mortar precast invert block drain size 600 x 450 x 250mm including precast two coarses side slope slabs size 75 x 225 x 600mm to approval	m	150		
	Drop Inlets				
D	Provide all materials and construct drop manhole size 1200 x 1000 x 1500mm depth (average) in 200mm Thick concrete (1:2:4 mix) wall including BRC mesh No.65, base slab, formwork, all necessary excavations, disposal of surplus materials part return fill and ram all to Engineer's approval	No	5		
	CULVERTS AND HEADWALLS				
	CULVERTS				
Α	Excavate trench for ogee precast pipes diameter 600mm depth not exceeding 1.50 metres average depth 750mm bedded and concrete surround mix 1:3:6 and cart away surplus material from site	m3	15		
В	Provide, lay and joint 600mm diameter ogee precast concrete				
	pipes	m	15		
С	Provide all materials and construct headwalls. All concrete to be 1:2:4 mix including BRC mesh, formwork, all necessary excavations, disposal of surplus materials part return fill and ram all to Engineer's approval	No	2		
	Carried to Collection				
	Carried to Conection				
	STORM WATER DRAINAGE				
	COLLECTION	ı i	Page		
	Total Brought Forward from Page No.		No		
			1		
			2		
	Carried Forward to Summary of Section No.5				



ITEM	DESCRIPTION	QTY	UNIT	RATE	AMOUNT
	BILL NO. 10				
	FOUL WATER DRAINAGE				
	(ALL PROVISIONAL)				
	<u>DRAINS</u>				
	Excavating trenches in any material including rock, starting at formation level, for drain pipes, service pipes and the like, not exceeding 300mm diameter, trimming bottom of excavations to regular falls, backfilling with selected excavated material, compacting as described and removing surplus from site and including earthwork support to sides of trenches for:-				
Α	For 150mm Diameter pipe average 1176mm deep	57	m		
В	For 200mm ditto average 1275mm deep	132	m		
С	Ditto average 2250mm deep	120	m		
D	Allow for keeping excavations free from all water, mud and the like by pumping, bailing or other means including the provision of all necessary pumps, temporary plumbing, etc.	1	Item		
	Granular material or sand filling, maximum size 6mm, laid to regular falls in trenches in 100mm thick bed and covering to top and sides of pipe to a thickness of 200mm above the top of the pipe for the width of the trench, to the following UPVC pipes				
E	150mm Diameter pipe	57	m		
F	200mm ditto	252	m		
	Carried to Collection				

ITEM	DESCRIPTION	QTY	UNIT	RATE	AMOUNT
	MANHOLES				
А	Excavate for and provide all materials and construct standard manhole size (internal) 900 x 900 x 500mm depth (average) complete with heavy duty cover and frame and pipe connections	5	No		
В	Ditto: depth 750mm deep	6	No		
С	Ditto: depth 1000mm deep	7	No		
D	Ditto: depth 1250mm deep	2	No		
Е	Ditto: depth 1500mm deep	4	No		
F	Ditto: depth 1750mm deep	2	No		
G	Manholes in precast concrete circular rings 1500mm diameter jointed in cement and sand (1:3) mortar including 150mm thick concrete (1:3:6) base and necessary excavations at average depth 2900mm deep	10	No		
Н	Extra over excavation for excavating in any class of rock in any position	150	m3		
	CONNECTION & TESTING				
J	Allow for testing the whole of the foul drainage system during the progress and at completion of the works and leaving in sound and working order to the satisfaction of the Architect and Local Authority	1	Item		
К	Allow for connecting to the existing sewer line to the approval of Local Authority	1	Item		
	Carried to Collection				
	Section No. 5 Bill No. 5 FOUL WATER DRAINAGE COLLECTION Total Brought Forward from Page No.	Page No			
		2			
	Carried Forward to Summary of Section No.2				



UNDERGROUND WATER TANK

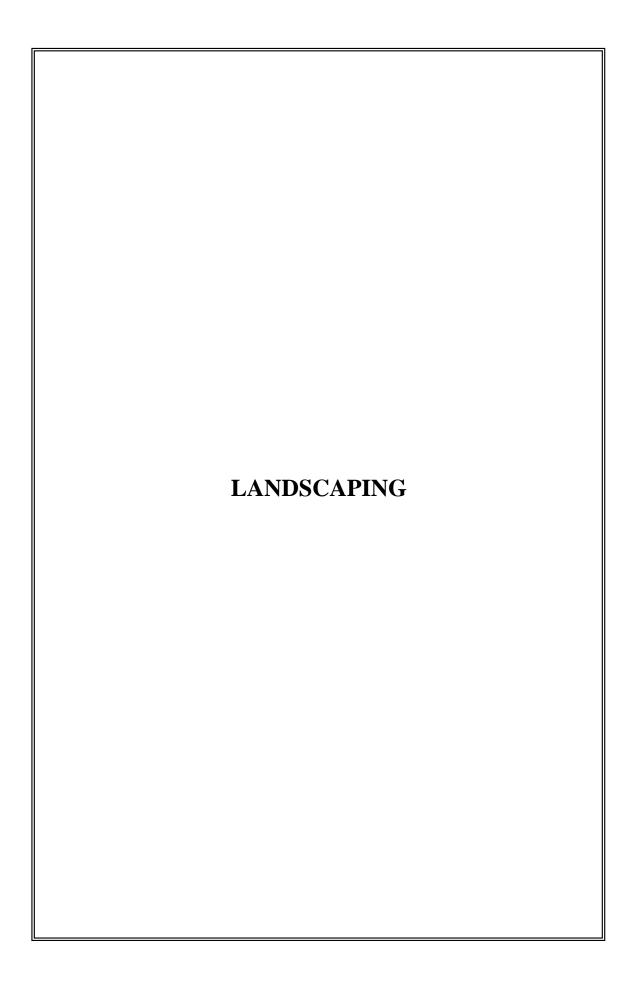
ITEM	DESCRIPTION	QTY	UNIT	RATE	AMOUNT
	BILL NO. 11				
	UNDERGROUND WATER TANK				
	(ALL PROVISIONAL)				
	EXCAVATIONS AND EARTHWORKS				
	BULK EXCAVATION				
А	Excavating oversite starting from existing level average 200mm deep to remove vegetable top soil and cart away	61	m2		
В	Excavate pit 0.00-1.50 m deep commencing from existing ground level	92	m3		
С	Ditto 1.50-3.00m deep; ditto	92	m3		
D	Ditto 3.00-4.50m deep; ditto	75	m3		
E	Extra over excavation for excavating in any class of rock in any position	117	m3		
F	Levelling and grading surfaces of rock excavation to receive concrete	61	m2		
	DISPOSAL AND BACKFILLING				
G	Return in, fill and ram well selected excavated material in layers not exceeding 150 mm around foundations	54	m3		
н	Load and cart away surplus excavated material as necessary	259	m3		
	<u>SUNDRIES</u>				
J	Allow for maintaining and supporting sides of excavations and for keeping free from fallen materials.	1	Item		
К	Allow for keeping the whole of excavations free from all ground and runnig water	1	Item		
	Carried to Collection				

ITEM	DESCRIPTION	QTY	UNIT	RATE	AMOUNT
	CONCRETE WORK				
	Plain concrete (1:4:8) as described in:				
А	50mm Thick surface blinding under base slab	61	m2		
	REINFORCED CONCRETE				
	Vibrated and reinforced insitu concrete class 25/20mm in:-				
В	Base slab including formation of 600 x 600 x 500mm deep sump	25	m3		
С	Bases	2	m3		
D	Column	1	m3		
E	Beams	3	m3		
F	150mm thick cover slab	45	m2		
G	250mm thick retaining wall	77	m2		
	Reinforcement				
	Provide and lay high yield steel reinforcement including bends, hooks, tying wire, distance blocks and spacers in structural concrete work				
	High yield steel deformed bar reinforcement in:-				
н	8mm diameter bar	186	kg		
J	10mm ditto	2,797	kg		
К	12mm ditto	2,591	kg		
L	16mm ditto	280	kg		
М	20mm ditto	263	kg		
	Water bar				
N	300 x 1.5mm galvanised steel plate or other equal and approved water bar	67	m2		
	Carried to Collection	_			

UNDERGROUND WATER TANK

ITEM	DESCRIPTION	QTY	UNIT	RATE	AMOUNT
	WROT FORMWORK AS DESCRIBED TO:-				
А	Soffits of suspended slab	45	m2		
В	Vertical sides of rectangular column	10	m2		
С	Vertical sides of retaining walls	29	m2		
D	Ditto but circular	132	m2		
Е	Sides and soffits of beams	26	m2		
F	Curved edge of suspended cocver slab over 150 mm but not exceeding 225mm high	18	m		
G	Boxing in formwork to form rebated opening size 1100 x 750mm in 150mm thick cover slab	1	No		
н	Extra over labour for forming wall opening for over flow and scour pipe outlets	2	No		
	WATERPROOFING				
	Waterproofing with "Vandex " or any other equal and approved product in accordance with the manufacturer's specifications				
J	To bed with powder layer placed on blinding before and after casting at the rate of 1.5 Kg per square metre	42	m2		
К	To walls and columns in two layers each at the rate of 0.75 per square metre	81	m2		
L	75 x 50mm Internal angle fillet	2	m		
М	Dressing to over flow and scour pipe outlets	42	No		
	Waterproofed cement and sand (1:3) screeded beds, with steel trowelled finish, on concrete				
N	40mm Thick screed	42	m2		
Р	20mm Render to wall plinth (internally)	73	m2		
Q	20mm Render to wall plinth (internally)	73	m2		
	Carried to Collection				

ITEM	DESCRIPTION	QTY	UNIT	RATE	AMOUNT
	ROOF FINISHES				
	Light weight roof screed comprising cement, sand and pumice (1:3:7), finished with a 10mm layer of cement and sand (1:4) topping, laid on concrete and finished to receive 3 layers roofing felt				
Α	50mm Thick screed laid to falls and cross falls	45	m2		
	EPDM rubber felt with a Ten Year Guarantee applied strictly in accordance with the manufacturers printed instructions and specifications as described on:-				
В	Roofing on screed to falls	45	m2		
	METAL WORK Access cover				
С	1100 x 750mm air tight single seal access cover and frame to specifications and details including bedding frame in cement mortar	1	No		
	Access ladder				
D	800mm wide stainless steel access ladder with lugs morticed in concrete, overall height 3m	1	No		
E	100mm diameter galvanised iron breather	1	No		
	Carried to Collection				
	UNDERGROUND WATER TANK				
	COLLECTION	Page			
	Total Brought Forward from Page No.	No			
		1			
		2			
		3			
		4			
	Carried Forward to Summary				



LANDSCAPING

ITEM	DESCRIPTION	QTY	UNIT	RATE	AMOUNT
	BILL NO. 12				
	LANDSCAPING				
	(ALL PROVISIONAL)				
	GARDEN WORKS				
	<u>Excavations</u>				
А	Preparation of existing ground by filling, scarifying, compacting, trimming surfaces, removing any deleterious matter to receive top soil (m.s)	1,000	m2		
	Imported soil				
В	Imported top soil, wheeling, depositing, spreading, scariyfing, compacting, trimming, grading to levels, falls, or contour surfaces of deposited topsoil and existing subsoil under, ready to receive plants (m.s)	1,000	m2		
С	Clean selected topsoil containing no stones or deleterious matter in filling to planter,	300	m3		
D	Extra over raking to a fine tilth on soil surface to approval of the L. Architect	1,000	SM		
	Operation Co. House Co.				
	Carried to Collection				

ITEM	DESCRIPTION	QTY	UNIT	RATE	AMOUNT
	TREES Planting includes maintaining, watering, weeding and replacing dead ones till established Supply (at least 800mm in height), store in approved condition, plant and maintain the following trees including forming pit size 1200x1200x1200mm deep removing all excavated materials and backfilling with cow manure and top soil (1:2) compacted in 300mm layers and providing 1 No. 10mm diameter support poles with 2 No. rubber tie bands as described in:-				
Α	Palm trees	10	No		
В	Cycads	10	No		
С	Filicium Decipens	10	No		
D	Spathodea Nilotica	10	No		
	Carried to Collection				

LANDSCAPING

ITEM	DESCRIPTION	QTY	UNIT	RATE	AMOUNT
ITEM A	SHRUBS Planting includes maintaining, watering, weeding and replacing dead ones till established Supply, store in approved condition, plant and maintain the following shrubs including forming pit size 800x800x1000mm deep removing all excavated materials and backfilling with cow manure and top soil (1:2) compacted in 300mm layers and providing 10mm diameter support poles with 2 No. rubber tie bands, cedar posts, barbed wire and nailes as described in:-			RATE	AMOUNT
В	wide, massed Ditto; but succulent shrubs	150 150	SM SM		
	Carried to Collection				

ITEM	DESCRIPTION	QTY	UNIT	RATE	AMOUNT
	<u>LAWN</u>				
	Planting includes maintaining, watering, weeding, mowing and replacing dead ones till established				
	Dig the soil to a depth of 300mm, removing all roots and weeds and mixing 100mm top soil layer with cow manure (1:2) to a fine tilth; rake to adepth of 50mm to receive:-				
Α	Kikuyu Grass	200	SM		
В	Paspalum planted at 100mm centre both ways including rolling to even bumps, 1-2 weeks after installation	300	SM		
С	Brachiaria nigropedeta 'Zimbabwe grass' ditto	100	SM		
	Stone pitching:				
D	50mm hardcore including cement and sand (1:3) mortar	50	SM		
	GROUND COVER				
	Planting includes maintaining, watering, weeding and replacing dead ones till established				
	Dig the soil to a depth of 200mm, removing all roots and weeds and mixing 100mm top soil layer with cow manure (1:2) to a fine tilth; spread seeds and rake to adepth of 50mm to receive:-				
E	Ground covers: Plant assorted ground covers of diameter 0.3 - 0.6m wide, with approved nursery size/height massed	150	SM		
F	Water points Excavate an lay 25mm PPR pipe laid on ground depth of 0- 1500mm deep as directed by L.Architect	150	LM		
G	25mm GI tap stand complete with tap as 'Peglar' or other equal and approved include all other necessary accessories	10	No		
Н	Allow provision for maintaining, watering, weeding mowing, and replacing dead plants for defects liability period	6	mths		
	Carried to Collection				

LANDSCAPING

ITEM	DESCRIPTION	QTY	UNIT	RATE	AMOUNT
	Bill No. 12				
	LANDSCAPING				
	COLLECTION	Page			
	Total Brought Forward from Page No.	No			
		1			
		2			
		3			
		4			
	Carried Forward to Summary				
	, , , , , , , , , , , , , , , , , , ,				



PRIME COST AND PROVISIONAL SUMS

ITEM	DESCRIPTION	UNIT	QTY	RATE (KSH)	AMOUNT (KSH)
	SECTION NO. 3				
	PRIME COST AND PROVISIONAL SUMS The contractor shall include in his tender the following to be deducted in whole or in part as directed by the Project Manager				
Α	EXTERNAL STRUCTURES AND WORKS Allow a Provisional Sum of Kshs 1,000,000.00 only for covered walkways, sentry house, and like to be deducted in whole or in part as directed by the Project Manager			SUM	
В	JOINERY FITTINGS AND FIXTURES Allow a Provisional Sum of Kshs 2,500,000.00 only for , and like to be deducted in whole or in part as directed by the Project Manager			SUM	
С	ADDITIONAL WORKS TO BE DONE AT BODY HOLDING ROOM, KITCHEN AND LAUNDRY Allow a Provisional Sum of Kshs 5,000,000.00 only for , and like to be deducted in whole or in part as directed by the Project Manager			SUM	
D	FLUCTUATIONS Allow a Provisional Sum of Kshs 5,000,000.00 only for Fluctuations			SUM	
Е	CONTINGENCIES Allow a Provisional Sum of Kshs 10,000,000.00 only for Contingencies to be deducted in whole or in part as directed by the Project Manager			SUM	
	Carried to Collection			KSHS	



DIRECTORATE OF PUBLIC WORKS

PROPOSED COMPLETION OF TYPE MEDICAL WARD BLOCK AT BIBIRIONI

BILLS OF QUANTITIES FOR MECHANICAL INSTALLATION WORKS

COUNTY WORKS OFFICER

DIRECTORATE OF PUBLIC WORKS

P.O BOX 189-00900

KIAMBU

ELECTRICAL

SCHEDULE NO. 1 GROUND FLOOR & LOWER GROUND

Item	Description	Qty	Unit	Rate	Amount
	Supply, Install, test and commission the following:-				
1.1.00	<u>LIGHTING POINTS</u>				
	Lighting points wired in 1.5mm2 SC CU cables drawn in				
1.1.01	concealed 20mm diameter HG P.V.C. conduits for:- (rate				
	for only cable works, conduiting already in place)				
	a) One way switching	60	No		
	b) Two way switching	31	No		
	c) Unswitched	4	No		
	c) Onswitched	4	110		
	<u>SWITCHES</u>				
1.1.02	10Amps, switch plate as T&G, PANASONIC or				
1.1.02	approved equivalent as				
	a) One gang one way'	30	No		
	b) One gang two way	60	No		
	c) Two gang two way	20	No		
	d) Intermediate	10	No		
	LIGTING FITTINGS				
1 1 03	Lighting fittings complete with bulbs or tubes as follows:-				
1.1.05	Englishing fittings complete with outes of tubes us follows:				
	(a)1200mm, 1x36 Watts fluorescent fitting with				
	mirrorbrite Alluminium reflectors category 2 Louvres as	57	No		
	THORN or approved equivalent				
	(b) 1200mm x 2 x 36 watts ditto	0	No		
	(b) 1200mm x 2 x 30 watts ditto	O	110		
	(c) 600mm, 1x18 Watts fluorescent fitting with				
	mirrorbrite Alluminium reflectors category 2 Louvres as	26	No		
	THORN or approved equivalent				
	(a) standard circular surface luminaire with polycarbonate				
1.1.04	body and white trion, polycarbonate opal diffuser and	33	No		
1.1.04	integral control gear or 28 W 2D compact fluorescent	33	140		
	lamp as THORN St. superclub or approved equivalent				
	(b) 2x14W Compact Fluorescent Bulk head fitting as	9	No		
	THORN		140		
	SUB TOTAL C/F TO NEXT PAGE				
	SOD TOTAL OF TO NEMITINGE				

Item	Description	Qty	Unit	Rate	Amount
	Sub-total B/F from previous page				-
1.1.05	1x8 Watts, Double sided EXIT emergency lighting luminaire as THORN or approved equivalent (TYPE EXIT)	6	No		
1.1.06	Bedhead unit comprising of 1No 18 Watts reading fluorescent light. 1 No. night light, pull cord nurse call point, RJ45 Telephone outlet and I No 13Amps 240V twin socket outlet as THORN or approved equivalent.	54	No		
	SOCKET OUTLETS AND OTHER POWER POINTS				
1.1.07	200X50mm, 3 compartment, 16 WG powder coated steel trunking	180	LM		
1.1.08	13 Amps Socket outlet points wired ring comprising of 3x2.5 mm sq. single core PVCI copper cables drawn in concealed 25mm HG PVC conduits and steel trunking	46	No		
1.1.09	Hand drier point comprising wiring in 3x2.5mm2 PVC-SC-CU cables in concealed PVC conduits	6	No		
1.1.10	20 Amps double pole switches with neon indicator as CLIPSAL or approved equivalent for item 1.1.09 above	6	No		
1.1.11	Sub-mains cables consisting of 4x25mm sq +1x16mm sq E.C.C in concealed 50mm diameter HG PVC conduits and all other accessories	100	LM		
	SUB TOTAL				

ELECTRICAL

Item	Description	Qty	Unit	Rate	Amount
	SUB-TOTAL B/F FROM PREVIOUS PAGE				-
1.1.13	Earthing of Meter board with 6mm ² SC Earth cable and 1500mm long, 12mm diameter earth rod.	1	No.		
1.1.14	a) 70mmsq x 4 core PVC/SWA/PVC cables or power distribution	300	LM		
	b) Tiling with hatari tiles	280	LM		
1.1.15	750X750X750mm Manholes	4	No		
1.1.16	Trenching for cables in Hard rock to 750mm depth and backfiling	240	LM		
1.1.17	Trenching for Cables in soft soil to 750mm depth and backfilling	240	LM		
1.1. 18	Weatherproof metallic cable loop-in box complete with all accessories to project Engineer's approval	2	No		
1.1.24	DISTRIBUTION BOARDS TP&N, flush mounted distribution boards complete with 100A intergral isolator a HAGER or approved equivalent complete with all accessories but excluding MCBs				
	(a) 9 way	3	No		
1.1.25	MCB's for item 1.1.25 above a) 10A, SP b) 20A,SP c) 30A,SP d) 100A,MCB TPN e) Blanking plates	9 10 10 1 6	No No No No		
	Ground & lower ground floor Total carried TO GRAN	O SUMN	IARY P	AGE	

SCHEDULE NO. 2 FIRST FLOOR

Item	Description	Qty	Unit	Rate	Amount
	Supply, Install, test and commission the following:-				
2.1.00	LIGHTING POINTS				
	Lighting points wired in 1.5mm2 SC CU cables				
2.1.01	drawn in concealed 20mm diameter HG P.V.C.				
	conduits for:-				
	a) One way switching	54	No		
	b) Two way switching	27	No		
	c) Unswitched	0	No		
	<u>SWITCHES</u>				
2.1.02	10Amps, switch plate as T&G, PANASONIC or				
	approved equivalent as	40	NT-		
	a) One gang one way'b) One gang two way	40 16	No No		
	c) Two gang two way	10	No		
	d) Intermediate	5	No		
	d) intermediate	3	NO		
	LIGTING FITTINGS				
	Lighting fittings complete with bulbs or tubes as				
2.1.03	follows:-				
	(a)1200mm, 1x36 Watts fluorescent fitting with				
	mirrorbrite Alluminium reflectors category 2	38	No		
	Louvres as THORN or approved equivalent	36	110		
	Louvies as THORIV of approved equivalent				
	(b) 1200mm x 2 x 36 watts ditto	5	No		
	(a) 600mm 1v19 Watta flyanasaant fitting with				
	(c) 600mm, 1x18 Watts fluorescent fitting with	13	No		
	mirrorbrite Alluminium reflectors category 2 Louvres as THORN or approved equivalent	13	NO		
	Louvies as THORN of approved equivalent				
	(a) standard circular surface luminaire with				
2 1 0 4	polycarbonate body and white trion, polycarbonate	22	NT		
2.1.04	opal diffuser and integral control gear or 28 W 2D	23	No		
	compact fluorescent lamp as THORN St.				
	superclub or approved equivalent				
	(b) 2x14W Compact Fluorescent Bulk head fitting	0	No		
	as THORN		-,0		
	(a) Theotre lemp being two same Chadevales				
	(c) Theatre lamp being two arm Shadowless Operating Lamp 80W, illuminance ≥160,000Lux,				
	colour temp 3800±500K, 4400±500K, 5000±500K,				
	service life 50,000h, AC 240v, 50/60Hz, with	2	item		
	brightness Automatic 8-stage continuous light		100111		
	adjustment, installed at a minimum height of				
	2500mm				
	- · · · · · · · · · · · · · · · · · · ·				
	SUB TOTAL C/F TO NEXT PAGE				

ELECTRICAL

FIRST FLOOR CONT'

Item	Description	Qty	Unit	Rate	Amount
	Sub-total B/F from previous page				
2.1.05	1x8 Watts, Double sided EXIT emergency lighting luminaire as THORN or approved equivalent (TYPE EXIT)	6	No		
2.1.06	Bedhead unit comprising of 1No 18 Watts reading fluorescent light. 1 No. night light, pull cord nurse call point and 1 No 13Amps 240V Single socket outlet as THORN or approved equivalent.	54	No		
2.1.07	SOCKET OUTLETS AND OTHER POWER POINTS 200X50mm, 3 compartment, 16 WG powder coated steel trunking	200	LM		
2.1.08	13 Amps Socket outlet points wired ring comprising of 3x2.5 mm sq. single core PVC copper cables drawn in concealed 25mm HG PVC conduits and steel trunking	46	No		
2.1.09	Hand drier point comprising wiring in 3x2.5mm2 PVC-SC-CU cables in concealed PVC conduits	6	No		
2.1.10	20 Amps double pole switches with neon indicator as CLIPSAL or approved equivalent for item 1.1.09 above	6	No		
2.1.11	Sub-mains cables consisting of 4x16mm sq +1x16mm sq E.C.C in concealed 50mm diameter HG PVC conduits and all other accessories	100	LM		
	SUB TOTAL				
	SUD IUIAL				

FIRST FLOOR CONT'

Item	FIRST FLOOR C	Qty	Unit	Rate	Amount
Ittili	SUB-TOTAL B/F FROM PREVIOUS PAGE	\(\frac{1}{2}\)		nan	
	SOB TOTAL BIT TROMT TREVIOUS TRIGE				
2.1.13	Earthing of boards with 6mm ² SC Earth cable	2	No.		
2.1.14	a) 70mmsq x 4 core PVC/SWA/PVC cables or power distribution	0	LM		
	b) Tiling with hatari tiles	0	LM		
2.1.15	750X750X750mm Manholes	0	No		
2.1.16	Trenching for cables in Hard rock to 750mm depth and backfiling	0	LM		
2.1.17	Trenching for Cables in soft soil to 750mm depth and backfilling	0	LM		
2.1. 18	Weatherproof metallic cable loop-in box complete with all accessories to project Engineer's approval	2	No		
2.1.24	DISTRIBUTION BOARDS TP&N, flush mounted distribution boards complete with 100A intergral isolator a HAGER or approved equivalent complete with all accessories but excluding MCBs				
	(a) 9 way (b) 6 way consumer unit	2 1	No No		
2.1.25	MCB's for item 2.1.24 above a) 10A, SP b) 20A,SP c) 30A,SP d) 100A,MCCB TPN e) Blanking plates	6 7 7 1 3	No No No No		
	TOTAL FOR FIRST FLOOR TO GRAND	SUMMA	ARY PAC	BE	

ELECTRICAL

SCHEDULE NO. 2B

SECOND FLOOR

	SCHEDULE NO. 2B SECOND FLOOR	04	TT24	D-4-	A 4
Item	Description Supply, Install, test and commission the following:-	Qty	Unit	Rate	Amount
2.1.00					
2.1.00	LIGHTING POINTS Lighting points wired in 1.5mm2 SC CU cables				
2.1.01	drawn in concealed 20mm diameter HG P.V.C.				
2.1.01	conduits for:-				
	a) One way switching	54	No		
	b) Two way switching	27	No		
	c) Unswitched	0	No		
	SWITCHES				
	10Amps, switch plate as T&G, PANASONIC or				
2.1.02	approved equivalent as				
	a) One gang one way'	40	No		
	b) One gang two way	16	No		
	c) Two gang two way	10	No		
	d) Intermediate	5	No		
	d) intermediate	3	110		
	LIGTING FITTINGS				
2 1 02	Lighting fittings complete with bulbs or tubes as				
2.1.03	follows:-				
	(a)1200mm, 1x36 Watts fluorescent fitting with				
	mirrorbrite Alluminium reflectors category 2	38	No		
		36	NO		
	Louvres as THORN or approved equivalent				
	(b) 1200mm x 2 x 36 watts ditto	5	No		
	() () () () () () () () () ()				
	(c) 600mm, 1x18 Watts fluorescent fitting with	10			
	mirrorbrite Alluminium reflectors category 2	13	No		
	Louvres as THORN or approved equivalent				
	(a) standard circular surface luminaire with				
	polycarbonate body and white trion, polycarbonate				
2.1.04	opal diffuser and integral control gear or 28 W 2D	23	No		
	compact fluorescent lamp as THORN St.				
	superclub or approved equivalent				
	(b) 2x14W Compact Fluorescent Bulk head fitting				
	as THORN	0	No		
	SUB TOTAL C/F TO NEXT PAGE				

SECOND FLOOR CONT'

Item	Description	Qty	Unit	Rate	Amount
	Sub-total B/F from previous page				-
2.1.05	1x8 Watts, Double sided EXIT emergency lighting luminaire as THORN or approved equivalent (TYPE EXIT)	6	No		
2.1.06	Bedhead unit comprising of 1No 18 Watts reading fluorescent light. 1 No. night light, pull cord nurse call point and 1 No 13Amps 240V Single socket outlet as THORN or approved equivalent.	54	No		
2.1.07 2.1.08	SOCKET OUTLETS AND OTHER POWER POINTS 200X50mm, 3 compartment, 16 WG powder coated steel trunking 13 Amps Socket outlet points wired ring comprising of 3x2.5 mm sq. single core PVC copper cables drawn in	200	LM No		
2.1.09	concealed 25mm HG PVC conduits and steel trunking Hand drier point comprising wiring in 3x2.5mm2 PVC- SC-CU cables in concealed PVC conduits	6	No		
2.1.10	20 Amps double pole switches with neon indicator as CLIPSAL or approved equivalent for item 1.1.09 above	6	No		
2.1.11	Sub-mains cables consisting of 4x16mm sq +1x16mm sq E.C.C in concealed 50mm diameter HG PVC conduits and all other accessories	100	LM		
	SUB TOTAL				

ELECTRICAL

SECOND FLOOR CONT'

Item	SECOND FLOOR CO Description		Unit	Rate	Amount
Item	SUB-TOTAL B/F FROM PREVIOUS PAGE	Qty	Cint	Kate	Amount
	SUB-TOTAL B/F FROM TREVIOUS TAGE				
2.1.13	Earthing of boards with 6mm ² SC Earth cable	2	No.		
2.1.14	a) 70mmsq x 4 core PVC/SWA/PVC cables or power distribution	0	LM		
	b) Tiling with hatari tiles	0	LM		
2.1.15	750X750X750mm Manholes	0	No		
2.1.16	Trenching for cables in Hard rock to 750mm depth and backfiling	0	LM		
2.1.17	Trenching for Cables in soft soil to 750mm depth and backfilling	0	LM		
2.1. 18	Weatherproof metallic cable loop-in box complete with all accessories to project Engineer's approval	2	No		
2.1.24	DISTRIBUTION BOARDS TP&N, flush mounted distribution boards complete with 100A intergral isolator a HAGER or approved equivalent complete with all accessories but excluding MCBs				
	(a) 9 way	2	No		
2.1.25	MCB's for item 1.1.25 above				
	a) 10A, SP b) 20A, SP	6 7	No No		
	c) 30A,SP	7	No		
	d) 100A,MCCB TPN	1	No		
	e) Blanking plates	3	No		
	TOTAL FOR SECOND FLOOR TO GRAND S	UMMA	RY PAG	E	

SCHEDULE NO. 3- NURSE CALL SYSTEM

3.1.0 NURSE CALL SYSEM NOTE: Nurse call system points shall be per bed and clearly displaying the actual bed no. at the Nurse satation display board. Nurse call system points comprising of wiring in 6core PVC insulated copper cable drawn in concealed 20mm dia. Hg conduits 3.1.2 Wall mounted dome over door lights for Nurse call system 3.1.3 Nurse call system Patient pull cord call switch on bedhead unit 3.1.4 Nurse call reset switch on bedhead unit 250 VAC 50 HZ, flush mounted Nurse call control panel with a minimum of 24 No. patient stations, lamp test facility for the dome lights and LEDs, continuous supervision of addressable devices to Engineer's approval 3.1.6 Nurse call system Patient pull cord call switch in toilet area 3.1.7 Nurse call reset switch in toilet area 3.1.8 Sytem software configuration, testing and commissioning	Item No	Description	Qty	Unit	Rate	Amount
and clearly displaying the actual bed no. at the Nurse satation display board. Nurse call system points comprising of wiring in 6core PVC insulated copper cable drawn in concealed 20mm dia. Hg conduits 3.1.2 Wall mounted dome over door lights for Nurse call system 12 No 3.1.3 Nurse call system Patient pull cord call switch on bedhead unit 3.1.4 Nurse call reset switch on bedhead unit 250 VAC 50 HZ, flush mounted Nurse call control panel with a minimum of 24 No. patient stations, lamp test facility for the dome lights and LEDs, continuous supervision of addressable devices to Engineer's approval 3.1.6 Nurse call system Patient pull cord call switch in toilet area 3.1.7 Nurse call reset switch in toilet area 26 No Sytem software configuration, testing and	3.1.0	NURSE CALL SYSEM				
3.1.1 PVC insulated copper cable drawn in concealed 20mm dia. Hg conduits 3.1.2 Wall mounted dome over door lights for Nurse call system 3.1.3 Nurse call system Patient pull cord call switch on bedhead unit 3.1.4 Nurse call reset switch on bedhead unit 3.1.5 VAC 50 HZ, flush mounted Nurse call control panel with a minimum of 24 No. patient stations, lamp test facility for the dome lights and LEDs, continuous supervision of addressable devices to Engineer's approval 3.1.6 Nurse call system Patient pull cord call switch in toilet area 3.1.7 Nurse call reset switch in toilet area 3.1.8 Sytem software configuration, testing and		and clearly displaying the actual bed no. at the				
3.1.2 system 3.1.3 Nurse call syatem Patient pull cord call switch on bedhead unit 3.1.4 Nurse call reset switch on bedhead unit 250 VAC 50 HZ, flush mounted Nurse call control panel with a minimum of 24 No. patient stations, lamp test facility for the dome lights and LEDs, continuous supervision of addressable devices to Engineer's approval 3.1.6 Nurse call system Patient pull cord call switch in toilet area 3.1.7 Nurse call reset switch in toilet area 26 No 3.1.8 Sytem software configuration, testing and	3.1.1	PVC insulated copper cable drawn in concealed 20mm	106	No		
bedhead unit 3.1.4 Nurse call reset switch on bedhead unit 106 No 250 VAC 50 HZ, flush mounted Nurse call control panel with a minimum of 24 No. patient stations, lamp test facility for the dome lights and LEDs, continuous supervision of addressable devices to Engineer's approval 3.1.6 Nurse call system Patient pull cord call switch in toilet area 3.1.7 Nurse call reset switch in toilet area 26 No Sytem software configuration, testing and	3.1.2		12	No		
250 VAC 50 HZ, flush mounted Nurse call control panel with a minimum of 24 No. patient stations, lamp test facility for the dome lights and LEDs, continuous supervision of addressable devices to Engineer's approval 3.1.6 Nurse call system Patient pull cord call switch in toilet area 3.1.7 Nurse call reset switch in toilet area 26 No Sytem software configuration, testing and	3.1.3	· —	106	No		
panel with a minimum of 24 No. patient stations, lamp test facility for the dome lights and LEDs, continuous supervision of addressable devices to Engineer's approval 3.1.6 Nurse call system Patient pull cord call switch in toilet area 3.1.7 Nurse call reset switch in toilet area 26 No Sytem software configuration, testing and	3.1.4	Nurse call reset switch on bedhead unit	106	No		
3.1.6 area 26 No 3.1.7 Nurse call reset switch in toilet area 26 No Sytem software configuration, testing and 1 item	3.1.5	panel with a minimum of 24 No. patient stations, lamp test facility for the dome lights and LEDs, continuous supervision of addressable devices to Engineer's	4	No		
Sytem software configuration, testing and	3.1.6		26	No		
31X	3.1.7	Nurse call reset switch in toilet area	26	No		
	3.1.8		1	item		
NURSE CALL SYSTEM Total carried to Grand Summary Page		NUIDCE CALL SYSTEM Total consist to Const	I Cymaria	omy Do		

SCHEDULE NO. 4 – FIRE ALARM SYSTEM

Item	Description	Qty	Unit	Rate	Amount
	FIRE ALARM SYSTEM				
4.1.1	Fire Alarm Control Panel (F.A.C.P) power point comprising box, completely wired in 3x1.5mm. sq. SC Cu cables drawn in 25mm diameter concealed HG PVC conduit, compete with piloted, fused, non-switched 20A DP connection unit (with neon light) and outlet plate.	1	No		
4.1.2	8-zone expandable Fire alarm panel flush mounted on the wall complete with 72 hour standby battery as MENVIER MF 9304	1	No		
4.1.3	Fire alarm points wired in 3x1.5mm2 Heat resistant SC PVC copper cables drawn in concealed HG PVC conduits	96	No		
4.1.4	Smoke detectors as MENVIER or approved equivalent	96	No		
4.1.5	Fire break glass manual call point a MENVIER or approved equivalent complete with a packet of 5 spare glasses a packet of 5 spare test keys, a spare box and hinged cover	18	No		
4.1.6	Configuration, testing and commissioning of the whole system to the satisfaction of the client and the PEE	1	Item		
	FIRE SYSTEM WORKS Total carried to Grand Summary P	age			

SCHEDULE NO. 5 – LIGHTENING PROTECTION

LIGHTNING PROTECTION AIR TERMINATION 5.1.2 Supply and lay 25mmx3mm thick bare copper tape as Furse P. NO. TCO30 5.1.3 State Holdfast saddles as Furse Cat No. HF015 to fix the above tape to the roof Air termination spike 600mm by 15mm diameter copper rod as Furse P. NO RA240 complete with; copper multiple point as Furse DOWN WARD CONDUCTOR 5.1.5 Downward conductor comprising 25mm x 3mm thick sheathed copper tape 5.1.6 Copper square tape clamp for making crossing tape joints 5.1.7 Copper test clamp as Furse P.NO CN 105 5.1.8 Steel conduits 32mm diam. For securing the down conductors EARTHING 5.1.9 Earth inspection concrete chamber 300x300x300 mm with an air tight inspection cover to approval of PEE 5.1.10 briving stud 5.1.11 Driving stud 5.1.12 Earth electrode to downward conductor copper tape clamps as Furse CR 105 5.1.13 Copper Lattice Earthing Matt measuring 600x600x3mm to approval 4 No	Item	Description	Qty	Unit	Rate	Amou	nt
5.1.2 Supply and lay 25mmx3mm thick bare copper tape as Furse P. NO. TCO30 5.1.3 State Holdfast saddles as Furse Cat No. HF015 to fix the above tape to the roof Air termination spike 600mm by 15mm diameter copper rod as Furse P. NO RA240 complete with; copper multiple point as Furse DOWN WARD CONDUCTOR 5.1.5 Downward conductor comprising 25mm x 3mm thick sheathed copper tape 5.1.6 Copper square tape clamp for making crossing tape joints 5.1.7 Copper test clamp as Furse P.NO CN 105 5.1.8 Steel conduits 32mm diam. For securing the down conductors EARTHING 5.1.9 Earth inspection concrete chamber 300x300x300 mm with an air tight inspection cover to approval of PEE 5.1.10 Driving stud 5.1.11 Driving stud 5.1.12 Copper Lattice Earthing Matt measuring 600x600x3mm to 4 No		_	- •				
Furse P. NO. TCO30 5.1.3 State Holdfast saddles as Furse Cat No. HF015 to fix the above tape to the roof Air termination spike 600mm by 15mm diameter copper rod as Furse P. NO RA240 complete with; copper multiple point as Furse DOWN WARD CONDUCTOR 5.1.5 Downward conductor comprising 25mm x 3mm thick sheathed copper tape 5.1.6 Copper square tape clamp for making crossing tape joints 5.1.7 Copper test clamp as Furse P.NO CN 105 5.1.8 Steel conduits 32mm diam. For securing the down conductors EARTHING 5.1.9 Earth inspection concrete chamber 300x300x300 mm with an air tight inspection cover to approval of PEE 5.1.10 Driving stud 5.1.11 Driving stud 5.1.12 Copper Lattice Earthing Matt measuring 600x600x3mm to 4 No		AIR TERMINATION					
above tape to the roof Air termination spike 600mm by 15mm diameter copper rod as Furse P. NO RA240 complete with; copper multiple point as Furse DOWN WARD CONDUCTOR 5.1.5 Downward conductor comprising 25mm x 3mm thick sheathed copper tape 5.1.6 Copper square tape clamp for making crossing tape joints 5.1.7 Copper test clamp as Furse P.NO CN 105 5.1.8 Steel conduits 32mm diam. For securing the down conductors EARTHING 5.1.9 Earth inspection concrete chamber 300x300x300 mm with an air tight inspection cover to approval of PEE 5.1.10 Ifomm nominal diameter by 12500mm threaded copper bond earth rod as Furse P. NO 310 driven to ground 5.1.11 Driving stud 5 No 5.1.12 Earth electrode to downward conductor copper tape clamps as Furse CR 105 5.1.13 Copper Lattice Earthing Matt measuring 600x600x3mm to	5.1.2		40	Lm			
5.1.4 rod as Furse P. NO RA240 complete with; copper multiple point as Furse DOWN WARD CONDUCTOR	5.1.3		25	No			
5.1.5 Downward conductor comprising 25mm x 3mm thick sheathed copper tape 5.1.6 Copper square tape clamp for making crossing tape joints 5.1.7 Copper test clamp as Furse P.NO CN 105 5.1.8 Steel conduits 32mm diam. For securing the down conductors EARTHING 5.1.9 Earth inspection concrete chamber 300x300x300 mm with an air tight inspection cover to approval of PEE 5.1.10 I6mm nominal diameter by 12500mm threaded copper bond earth rod as Furse P. NO 310 driven to ground 5.1.11 Driving stud 5.1.12 Earth electrode to downward conductor copper tape clamps as Furse CR 105 5.1.13 Copper Lattice Earthing Matt measuring 600x600x3mm to	5.1.4	rod as Furse P. NO RA240 complete with; copper multiple	6	No			
sheathed copper tape 5.1.6 Copper square tape clamp for making crossing tape joints 5.1.7 Copper test clamp as Furse P.NO CN 105 5.1.8 Steel conduits 32mm diam. For securing the down conductors EARTHING 5.1.9 Earth inspection concrete chamber 300x300x300 mm with an air tight inspection cover to approval of PEE 5.1.10 I6mm nominal diameter by 12500mm threaded copper bond earth rod as Furse P. NO 310 driven to ground 5.1.11 Driving stud 5.1.12 Earth electrode to downward conductor copper tape clamps as Furse CR 105 5.1.13 Copper Lattice Earthing Matt measuring 600x600x3mm to 4 No		DOWN WARD CONDUCTOR					
5.1.7 Copper test clamp as Furse P.NO CN 105 5.1.8 Steel conduits 32mm diam. For securing the down conductors EARTHING 5.1.9 Earth inspection concrete chamber 300x300x300 mm with an air tight inspection cover to approval of PEE 5.1.10 I6mm nominal diameter by 12500mm threaded copper bond earth rod as Furse P. NO 310 driven to ground 5.1.11 Driving stud 5.1.12 Earth electrode to downward conductor copper tape clamps as Furse CR 105 Copper Lattice Earthing Matt measuring 600x600x3mm to	5.1.5	= =	64	Lm			
5.1.8 Steel conduits 32mm diam. For securing the down conductors EARTHING 5.1.9 Earth inspection concrete chamber 300x300x300 mm with an air tight inspection cover to approval of PEE 5.1.10 Ifomm nominal diameter by 12500mm threaded copper bond earth rod as Furse P. NO 310 driven to ground 5.1.11 Driving stud 5 No 5.1.12 Earth electrode to downward conductor copper tape clamps as Furse CR 105 Copper Lattice Earthing Matt measuring 600x600x3mm to	5.1.6	Copper square tape clamp for making crossing tape joints	16	No			
EARTHING Earth inspection concrete chamber 300x300x300 mm with an air tight inspection cover to approval of PEE 5.1.10 16mm nominal diameter by 12500mm threaded copper bond earth rod as Furse P. NO 310 driven to ground 5.1.11 Driving stud 5 No 5.1.12 Earth electrode to downward conductor copper tape clamps as Furse CR 105 Copper Lattice Earthing Matt measuring 600x600x3mm to	5.1.7	Copper test clamp as Furse P.NO CN 105	16	No			
Earth inspection concrete chamber 300x300x300 mm with an air tight inspection cover to approval of PEE 5.1.10 16mm nominal diameter by 12500mm threaded copper bond earth rod as Furse P. NO 310 driven to ground 5.1.11 Driving stud 5 No 5.1.12 Earth electrode to downward conductor copper tape clamps as Furse CR 105 Copper Lattice Earthing Matt measuring 600x600x3mm to	5.1.8	_	12	Lm			
an air tight inspection cover to approval of PEE 5.1.10 16mm nominal diameter by 12500mm threaded copper bond earth rod as Furse P. NO 310 driven to ground 5.1.11 Driving stud 5.1.12 Earth electrode to downward conductor copper tape clamps as Furse CR 105 Copper Lattice Earthing Matt measuring 600x600x3mm to 4. No		<u>EARTHING</u>					
bond earth rod as Furse P. NO 310 driven to ground 5.1.11 Driving stud 5.1.12 Earth electrode to downward conductor copper tape clamps as Furse CR 105 6.1.13 Copper Lattice Earthing Matt measuring 600x600x3mm to	5.1.9	•	5	No			
Earth electrode to downward conductor copper tape clamps as Furse CR 105 Copper Lattice Earthing Matt measuring 600x600x3mm to	5.1.10	· · · · · · · · · · · · · · · · · · ·	5	No			
clamps as Furse CR 105 Copper Lattice Earthing Matt measuring 600x600x3mm to No.	5.1.11	Driving stud	5	No			
	5.1.12		4	No			
	5.1.13		4	No			
Lightening Protection Total to summary page		Lightening Protection Total to summ	ary page	,			

<u>SCHEDULE NO. 6.1 – GENERATING SET AND ASSOCIATION WORKS</u>

Description	Qty	Un	Rate	Amount
Supply, deliver to site, install,, test and commission a new complete Cumins Generator set 150KVA/120KW prime at 415Vac 4 wire, 0.8 power factor lagging, 50HZ complete with digital start control with ammeters, voltmeters, oil pressure gauge, 240 Vac/12VDC Trickle Battery Charger, Battery engine temperature gauge, all engine protection and contrand accessories. The set to be powered by Cummins engine and New age Stanford alternator/approved equivalent. The set to have an integral base/belly daily fuel tank with an	rols 1	ITEM		
of not less than 14 SWG and of adequate diameter running for the generating set to the outside of the generator house. Connect the exhaust pipe above in item 1.2 using	om 15	L m Ite m		225,000.00 39,000.00
	Supply, deliver to site, install,, test and commission a new complete Cumins Generator set 150KVA/120KW prime at 415Vac 4 wire, 0.8 power factor lagging, 50HZ complete with digital start control with ammeters, voltmeters, oil pressure gauge, 240 Vac/12VDC Trickle Battery Charger, Battery engine temperature gauge, all engine protection and contrand accessories. The set to be powered by Cummins engine and New age Stanford alternator/approved equivalent. The set to have an integral base/belly daily fuel tank with an operational running capacity of 8 hours. the Set to be full canopy with noicelevel limited to below 40dBs. Supply, deliver to site and install a steel exhaust prof not less than 14 SWG and of adequate diameter running from the generating set to the outside of the generator house. Connect the exhaust pipe above in item 1.2 using steel pipes of adequate diameter and flexible pipin off engine exhaust manifold complete with heavy duty silencer. Complete earthing of generating set to electrical engineer's approval	Supply, deliver to site, install,, test and commission a new complete Cumins Generator set 150KVA/120KW prime at 415 Vac 4 wire, 0.8 power factor lagging, 50HZ complete with digital start control with ammeters, voltmeters, oil pressure gauge, 240 Vac/12VDC Trickle Battery Charger, Battery engine temperature gauge, all engine protection and controls and 1 accessories. The set to be powered by Cummins engine and New age Stanford alternator/approved equivalent. The set to have an integral base/belly daily fuel tank with an operational running capacity of 8 hours. the Set to be full canopy with noicelevel limited to below 40dBs. Supply, deliver to site and install a steel exhaust pipe of not less than 14 SWG and of adequate diameter running from the 15 generating set to the outside of the generator house. Connect the exhaust pipe above in item 1.2 using steel pipes of adequate diameter and flexible piping off engine exhaust 1 manifold complete with heavy duty silencer. Complete earthing of generating set to electrical engineer's approval	Supply, deliver to site, install,, test and commission a new complete Cumins Generator set 150KVA/120KW prime at 415Vac 4 wire, 0.8 power factor lagging, 50HZ complete with digital start control with ammeters, voltmeters, oil pressure gauge, 240 Vac/12VDC Trickle Battery Charger, Battery engine temperature gauge, all engine protection and controls and accessories. The set to be powered by Cummins engine and New age Stanford alternator/approved equivalent. The set to have an integral base/belly daily fuel tank with an operational running capacity of 8 hours. the Set to be full canopy with noicelevel limited to below 40dBs. Supply, deliver to site and install a steel exhaust pipe of not less than 14 SWG and of adequate diameter running from the generating set to the outside of the generator house. Connect the exhaust pipe above in item 1.2 using steel pipes of adequate diameter and flexible piping off engine exhaust manifold complete with heavy duty silencer. Complete earthing of generating set to electrical engineer's approval	Supply, deliver to site, install., test and commission a new complete Cumins Generator set 150KVA/120KW prime at 415Vac 4 wire, 0.8 power factor lagging, 50HZ complete with digital start control with ammeters, voltmeters, oil pressure gauge, 240 Vac/12VDC Trickle Battery Charger, Battery engine temperature gauge, all engine protection and controls and accessories. The set to be powered by Cummins engine and New age Stanford alternator/approved equivalent. The set to have an integral base/belly daily fuel tank with an operational running capacity of 8 hours. the Set to be full canopy with noicelevel limited to below 40dBs. Supply, deliver to site and install a steel exhaust pipe of not less than 14 SWG and of adequate diameter running from the generating set to the outside of the generator house. Connect the exhaust pipe above in item 1.2 using steel pipes of adequate diameter and flexible piping off engine exhaust manifold complete with heavy duty silencer. Complete earthing of generating set to electrical engineer's approval

BE CONDUCTED AND APPROVED BEFORE DELIVERY TO SITE. WHICH SHALL INCLUDE NO LOAD TESTING, MEDIAM LOAD TESTING AND FULL

LOADTESTING. CERTIFICATES OF TEST RESULTS ISSUEDBY THE SUPPLIER.

Diesel fuel for testing and to be provided for the

6.1.6 first two tanks refueling (Contractor to provide fuel card from the prefered resupplier/ petrol station indicating the total fuel available for generator only)

6.1.7 item

Auxilliary generator Fuel tank able to hold 1500 litres complete with installation of the manual fuel transfer pump and all pipeworks to the main generator tank

SUB TOTAL CF TO NEXT PAGE

GN.1

1

Ltr

SCHEDULE NO. 6.2 – AMF CONTROL PANEL

Item	Description	Qty	Unit	Rate	Amount
100111	•				
	Sub-total B/F from previous page				
	Supply, deliver to site install, test and commission	he fol	lowing	:	
6.1.7	An electrical control-panel complete with suitable rated incoming MCCBs and contactors for automatic change over operation and complete	1	No		
	with all other control accessories as described in clauses 9.3 to 9.10 of the particular specifications	1	No		
6.1.8	Suitable rated manual by-pass switch with clearly labeled NORMAL-OFF-BYPASS				
6.1.9	positions, and shall such be wiredthat when the switch is on either off or bypass position, the generator shall receive no signal to start.	80	Lm		
	70mm sq. 4 core x LPE/SWA/PVC underground copper cable as East African Cables/Equivalent. (PROVISIONAL)				
6.1.10	(a) 50mm Ditto	70	Lm		
(b)	35mm ditto	80	Lm		
6.1.11	Cable glands for the above cables	10	No		
6.1.12	Interwire the control panel with the M.V board	60	Lm		

SCHEDULE 6.3 RECOMMENDED SPARE PARTS AND LUBRICATORS

[tem	Description	Qty	Unit	Rate	Amount
	Sub-total B/F from previous page				
	For the supply to the site of the following spare parts and				
	lubricators:				
.1.14	Oil Filters	4	No		
.1.15	Air Filters	4	No		
.1.16	Injector to suit the set	1	No		
.1.17	Set of Fan belts to suit the set	1	No		
.1.18	20 litres container of sump oil	1	No		
	grade*				
	2 kilogram in tin greases of				
.1.19	grade*	1	No		
	grade				
.1.20	10 litre plastic container of distilled water	1	No		
.1.21	Any other spare parts recommended by Tenderer**				
	*The tenderer to fill in the Grade quality to be supplied				
	**The tenderer to fill in the details and price of items but the				
	price not to be included in total carried forward to summary page				
					ĺ
					ĺ
					ĺ
	SUB TOTAL C/F TO NEXT PAGE				
	SUD TOTAL C/F TO NEAT FAGE				

GN.3

SCHEDULE 6.4 – TOOLS TO BE SUPPLIED WITH THE SET

Item	SCHEDULE 6.4 – TOOLS TO BE Description	Qty	Unit	WITH Rate	THE SET Amount
Ittili	2 cocrption	~ij	CIII	Rate	. I I I I I I I I I I I I I I I I I I I
	Sub-total B/F from previous page				-
6.1	For the supply to site of the following tools:				
	Metal tool box with lock and two keys	1	No		
	C. (CON. Channel Line in the control in the contro				
6.2	Set of 8 No. Chrome vanadium ring spanners in sizes to suit the set	1	Item		
	5 6 6 1 75 6 100 1				
6.3	Set of 3 screwdrivers, 75mm, 20mm and 300mm plus one 200mm Phillips type	1	Item		
6.4	-ditto- but open ended spanners	1	Item		
6.5	Set of feeler gauges	1	No		
6.6	Grease gun to suit greasing points	1	No /	>	
6.7	Oil can, trigger type	1	No		
6.8	Avometer	1	No		
6.9	Tong tester 0-900 Amps	1	No		
6.1	Hydrometer	1	No		
6.11	Tachometer	1	No		
6.12	Any other special tools which the tenderer recommends should be purchased as an optional*				
6.13	NOTE* Tenderer should give detail and prices of item 6.12 but the price not to be included in total carried forward				
	Total for GENERATOR SET C/F to Grand Summary Page				
	10miles of the control of the orang building rage				

GN.4

SCHEDULE NO. 7 – MAIN POWER DISTRIBUTION

Item [Description	Qty	Unit	Rate	Amount
	MAIN POWER DISTRIBUTION Free standing purpose made front access main switchboard manufactured in 14SWG galvanized mild steel sheet and				
:	finished in cream (or appropriate colour) powder coating as shown on the schematic (the other details as per particular specification) complete with the following:-	1	NO		
В	300A TP MCCB (adjustable in 350-400A range) main incomer. The MCCBs to be motorized and have both electrical and mechanical inter-lock	2	NO		
(350A TPN insulated copper bus bars of 80 x 10mm cross section	5	NO		
D	100A TPN MCCB	7	NO		
Е	200A TPN MCCB,	1	NO		
F	60A TPN MCCB,	5	NO		
(÷	Spare capacity for future development all fitted with 100A TPN Breakers	4	NO		
	Sealable studs for all cover plate screws and all necessary accessories	1	ITEM		
	6mm Perspex viewing window complete with Heavy duty rubber lining for all the Perspex viewing windows	1	ITEM		
1 I I	415V three-phase surge diverter as Furse ESP 415, wired as shown, complete with enclosure with viewing window				
K	An 300A TPN automatic change-over system, with electrical and mechanical interlock. The change-over contactors to be TELEMECANIQUE, minimum rating 400A. a manual by-pass system rated at 400A TPN should also be provided across the change over system and it must be capable of by-passing both mains and generator supplies in alteration. All the delay timers for pre-ignition, time to load, and return to mains supply to be provided. An actual setting to be agreed upon before main switchboard is assembled. Clear indicator lamps for 'mains available' 'mains on load', 'generator available', 'generator on load', together with corresponding permanent labels should also be provided. The change-over and by-pass to be incorporated in the main switchboard assembly. (Note: The entire switchboard assembly to be Form 4, Type		ITEM		
:	2 i.e totally safe with all live parts completely inaccessible on opening the outside cover)				
	Total for Mains distribution C/F to Grand S	Summa	ry Page		

SCHEDULE NO. 8 – ICT INFRUSTRUCTURE

	DESCRIPTION	QTY	UNIT	RATE	TOTAL
	STRUCTURED CABLING WORKS				
	Horizontal Data Cabling				
A	12U purpose made data cabinet for Hub/patch panel with glass door, fans and power distribution	No.	4		
	42U purpose made data cabinet for Hub/patch panel with glass door, fans and power distribution	No.	1		
	RJ45 Cat 6 UTP (Dual) data and voice outlet plate c/w faceplate and labelling system	No.	90		
	RJ45 Cat 6 UTP (Single) data outlet plate c/w faceplate and labelling system(Wifi)	No.	9		
Е	24 Port RJ45 cat 6 patch panel	No.	5		
	3m RJ45-RJ45 Cat 6 UTP factory terminated patch cord	No.	90		
G	1m RJ45-RJ45 Cat 6 UTP factory terminated patch	No.	99		
	CAT 6 4-pair UTP cable as Siemons pulled between cabinet and wireless points	Lm.	7000		
I	2U Cable manager	No.	6		
J	24- port core switch as cisco or equivalent	No.	1		
K	24- port edge switch as cisco or equivalent	No.	4		
L	Wireless access point	No.	9		
M	Fibre Parch panel complete	No.	10		
N	Fibre Adapters	No.	20		
О	8 Core Fibre Cable	Lm.	400		
P	SC-SC fibre patch cord complete with connectors	No.	20		
Q	6sq mm earth cable	No.	200		
R	240V, 50Hz 1000VA APC UPS	No.	1		
S	240V, 50Hz 700VA APC UPS	No.	4		
Т	Allow for structured cabling termination, labling etc	Lot	1		
U	Allow for warranty and documetation etc	Lot	1		
	Total for ICT WORKS C/F to Grand Summ	nary Pag	ge		

SCHEDULE NO. 9: BILL NO.1 BED ELEVATOR SERVICES

ITEM NO.	DESCRIPTION	UNIT	QTY	RATE	AMOUNT (Ksh Cts.)
NO.	Supply, install, test, commission and set to work the following.				(Ksii Cts.)
1.01	Supply 1600 kg (21 persons) Compact machine-room-less Hospital Bed Elevators with durable flat polyurethane coated high- tensile grade steel belts, suitable for three stops and openings and complete with all auxiliaries, gearless drive, control panel etc., and partial glazing and all other details as described in the technical specifications (PART H). The price to include taxes and duties. Installation and commissioning of the 1 No. Lift. The testing and	No.	1		
1.02	i) Prior to commencement of the commissioning work, the contractor shall submit a procedure for the inspection, testing and commissioning of the lifts. This procedure shall include all the visual and functional check/test of all components of the lift system - the visual check will cover the standard of workmanship, the functional quality of the equipment and general compliance with the lift specification and the functional tests shall check the operation of the lift system as a whole. ii) Commissioning will be undertaken by a qualified person using the approved inspection, testing and commissioning procedure.	Item	1		
	iii) On successful commissioning of the system, in terms of the specified requirements, a Taking Over Certificate shall be completed. This is the written notification to the lifts installer that the appointed client representatives have taken over the installation in terms of the Agreement. Payment cannot be effected without this certificate vi) The Final Completion date for the lift system installation is determined from the Hand over Certificate. The taking over date is also that date on which the warranty period is deemed to have commenced.				
1.03	Maintenance for 12 months of 1 No. Lifts after expiry of Defects and liability period	Item	1		
1.04	Any other item which the Tenderer wishes to add (please state)				
1.05	415V Surge diverter as Furze ESP 415, or approved equivalent, complete with purpose-made enclosure with viewing window	No.	1		
	Total C/F to Summary Page for Hospital Bed Elevator Install	ations		<u>-</u>	

SCHEDULE NO. 9: BILL NO. 2: GENERAL ITEMS

ITEM	DESCRIPTION	UNIT		RATE	AMOUN	NT
NO.			V • •		(Ksh	Cts.)
2.00	Carry out comprehensive 24-hour power analysis and all Lift Tests, after installing the lift, with a digital power meter (with printer) to:	Item	1			
	i) Record and print all the power system parameters.ii) Submit 3 copies of the print-outs.					
	(Note: Parameters must be satisfactory before power is switched on).					
2.01	Allow for presentation of all the required samples as per specifications, Bills of Quantities and Drawings.	Item	1			
2.02	Prepare and submit Working Drawings as follows:-					
	i) Draft soft copy in Archicad® and Autocad® 2020 in CD-RW.					
	ii) Amended soft copy in Archicad® and Autocad® 2020 in CD-RW.					
	iii) 4 Final soft copies in Archicad® and Autocad® 2020 in CD-RW to Architect, Client, Quantity Surveyor, and Engineer (2 copies)					
	iv) 4 Draft hard-copies of Working Drawings in Ao (Scales 1:50, 1:25) to Engineer, Architect and Main Contractor.	Item	1			
	v) 4 Amended hard copies of Working Drawings in Ao (Scales 1:50 and 1:25) to Engineer, Architect and Main Contractor.					
	vi) 4 No. Final hard copies of working drawings in Ao (Scales 1:50, 1:25) to Engineer (3 copies), Architect (1 copy), Quantity Surveyor (1 copy), Client (3 copies), Contractor (3 copies).					
	(Note: Full set of drawings to be presented as per drawing list).					
2.03	As item no. 2.02, but for Record (As-Installed) Drawings comprising:					
	 i) Fully dimensioned drawings of all plants and apparatus. ii) General arrangement drawings of equipment, plant etc. iii) Routes – types and sizes and arrangement of all pipework. 	Item	1			
	iv) System schematics and trunking diagrams showing all salient information relating to control and instrumentation.v) Grading charts					
	Total C/F to next page					

SCHEDULE NO. 9: BILL NO. 2: GENERAL ITEMS

ITEM	DESCRIPTION	UNIT	QTY	RATE	AMOUNT
NO.	Total B/E from monitors				(Ksh Cts.)
2.04	vi) Wiring and piping diagrams of plant and apparatus. vii) Schematic diagram of individual plants and switch and control boards. viii) All the required operating instructions for all panels, boards, control panels etc. Prepare and submit Maintenance Manuals for all items installed. Provide a year's (12 months') initial maintenance upon expiry of the Defects Liability Period. The maintenance to be carried out every quarter (3 months) for a period of 12 months.	Item	1		
2.06	All other items of general preliminary to cover, but not limited to: -				
2.03	 Attendance on all other sub-contractors, such as for Electrical Installations, Structured LAN Cabling, PABX Installations, Fire Detection and Alarm Installations, UPS Equipment Installations, Generator Installations, Audio Visual Equipment Installations, Solar Water Heating, V-Sat services etc. Hiring and keeping a Supervisor/Foreman on site Constant supervision of the works. Provision of all the required spares. Testing and Inspection of materials/works. Provision of labour camps. Storage of materials. Initial maintenance (During Defects Liability) Providing water/electricity for the works. Protection of the works/materials Clearing away on completion. Preparing Final Account. Providing all Test Certificates, etc. 	Item	1		
2.07	Provide basic operating/trouble shooting training on the lift system, using the operating instructions, for client's selected staff prior to the Taking over Certificate being issued This training shall be sufficient to ensure correct operation and solution of minor problems of the lift system. The contractor shall issue certificates to certify that the operators are proficient in the operation of the system and basic trouble shooting on the installation on successful completion of the lift system training.	Item	1		
	Total C/F to next page				

SCHEDULE NO. 9: BILL NO. 2: GENERAL ITEMS

	SCHEDULE NO. 9: BILL NO. 2: GENERAL ITEMS	TINTER	O'EST 7	DATE	AMOTO	TOD
NO.	DESCRIPTION	UNIT	QTY	RATE	AMOUN (Ksh	Cts.)
110.	Total B/F from previous page				(IZSII	Cts.)
2.08	To ensure that equipment are provided to specifications allow for factory visit for 3 No. persons (Engineer, Architect and Client representatives to) visit the manufacturing factory to verify the lift specifications and witness all the relevant factory tests before approval of shipping is given.					
	The cost of the visit to include: i) Visa processing fees ii) Return air-tickets to and from the factory. iii) Any transfer fees iv) Local transport both in Nairobi and the city of destination. v) Accommodation for the five at a hotel/resort not less than 4 stars in rating. vi) Any other incidental costs for smooth facilitation of the trip.	Item	1			
	Total for Bill No. 2 C/F to Summary Page for Hospital Bed Ins	tallatio	ns			

ELECTRICAL WORKS

SCHEDULE NO. 9: SUMMARY PAGE

ITEM NO.	DESCRIPTION	AMO (Ksh	UNT Cts.)
	Bill No. 1: Supply / Installation of Hospital Bed Lifts B/F from Page I3/5	(III)	Ctst)
2.00	Bill No. 2: General Items, B/F from Page I3/9		
	Total Amount Carried to main summary page		

SUMMARY PAGE

ITEM NO.	DESCRIPTION	PAGE	FOR OFFICIAL USE	TOTAL
S. 01	GROUND & LOWER GROUND FLOOR	GF 3		
S. 02	FIRST FLOOR	FF 3		
S. 02B	SECOND FLOOR	SF 3		
S. 03	NURSE CALL SYSTEM	NC 1		
S. 04	FIRE SYSTEM	FSY 1		
S. 05	LIGHTENING ARRESTORS	LT/A 1		
S. 06	GENERATOR	GN 4		
S. 07	MAIN DISTRIBUTION	MD 1		
S.08	ICT WORKS	ICT		
S.09	LIFT WORKS	LFT 5		
S.10	ALLOW KENYA SHILLINGS ONE MILLION FIVE HUNDRED THOUSAND FOR KPLC POWER			
S.11	ALLOW ONE MILLION FOR ELECTRICAL WORKS CONTINGENCY			
	TOTAL FOR ELECTRICAL WOR	KS		

AMOUNT IN WORDS:	
Name of Contractor	
Signature	Official Stamp
Name of Electrical SUB Co	ntractor EPRA NO.
Signature	Official Stamp
Name of witness:	
Address:	
Sionature	Date

PROPOSED COMPLETION OF TYPE MEDICAL WARD BLOCKAT BIBIRIONI

BILLS OF QUANTITIES FOR ELECTRICAL INSTALLATION WORKS

COUNTY WORKS OFFICER

DIRECTORATE OF PUBLIC WORKS
P.O BOX 189-00900
KIAMBU

PROPOSED CONSTRUCTION OF BIBIRIONI LEVEL IV HOSPITAL IN KIAMBU COUNTYMECHANICAL WORKS

	Description	Unit	Qty	Rate (Kshs.)	Amount (Kshs.)	
	SANITARY FITTINGS					
	Supply, deliver, install and fix the following sanitary fittings including all materials and jointing to supply, waste/soil and overflow pipes. Duravit products are specified only as indication of quality. Equal and approved appliances may be supplied. Where trade names are mentioned, the Ref. no is intended only as a guide to the type of quality of fittings.					
	Water Closet					
A	Closed Couple WC Suite in Vitereous China and approved colour comprising of WC bowl, 'P' or 'S' trap connector, heavy duty matching seat and cover with metal fixed chrome plated hinges and chrome plated push button with all other necessary accessories. All fittings to be approved.	No.	23			
В	600 x 35mm stainless steel grab rails (4No.)	Item	5			
С	Toilet roll holder Toilet roll holder in vitreous china to BS 3402 in white colour of size 165x165mm and recessed into wall. Toilet roll holder to be as Twyfords "SEMI RECESSED & ORNAMENTAL" accessories	No.	17			
D	Hand Driers Automatic Hand Drier in white colour, operating on an infra-red automatic sensing system with safety cut-out complete with plastic rawl plugs and fixing screws. The hand drier to have a heating capacity of 1.8 kw and to be of size 270 x 64 x 143mm deep	No.	5			
	Wash Hand Basin					
E	Pedestal wash hand basin size 575 x 500mm with two tap hole, 32mm diameter chrome chain waste, chain stay hole, chrome plated non-conclusive time delay press, action pillar tap as COBRA model and heavy duty chrome platted bottle trap (32mm 'P' trap) with 75mm seal. All fittings to be approved.	No.	25			
	Lab sink					
F	Laboratory sink to be 492x419x165mm deep manufactured from polypropylene black in colour. The sink to be complete with 38mm diameter BSP waste, and black nut, Butyl rubber gasket, Water taps to be as Laboratory sink two-way mounting fitting tap with inlets concealed supply, one swivel outlet with nozzle as Vultex Labline equipment. All fittings to be approved.	No.	2			
	Total C/F to collection page 8					

	Description	Unit	Qty	Rate	Amount (Kshs.)
A	Wash Hand Basin Counter-top wash hand basin size 575 x 500mm with two tap hole, 32mm diameter chrome chain waste, chain stay hole, chrome plated non-conclusive time delay press, action pillar tap as COBRA model and heavy duty chrome platted bottle trap (32mm 'P' trap) with 75mm seal. All fittings to be approved.	No.	10		
В	Soap Dish wall mounted soap dish, frosted glass in approved colour of size 140mmx119mm. All fittings to be approved.	No.	8		
С	Robe Hook Single chrome robe hooks complete with fixing plates, wall flanges and screws, All fittings to be approved.	No.	27		
D	Soap Dispenser Soap dispenser, capacity 1.136 litres complete with plastic rawl plugs, fixing screws, lock and key complete initial fill of soap gel. The soap dispenser to be as ZAPLON'S MARK 7 model, size 125 x 100 x290mm high or approved equivalent.	No.	28		
E	6mm thick polished plate glass, silver backed mirror with bevelled edge size 610x497mm plugged and screwed to wall with 4No. Chrome platted.	No.	33		
F	Shower fittings Shower fittings comprising of stop cock concealed riser pipe and bib tap	No	7		
G	Combined slop hopper sink and drainer Slop hopper, sink and drainer with disposal unit assembly comprising Dee right hand slop hopper with sink in stainless steel, P trap, concealed high level duct cistern and cover, 9 litre capacity with Freeflo plastics syphon fittings, 1/2 inch microvalve high pressure ballvalve, side supply, 3/4 inch side overflow, lever extended through wall with chain plastics flushpipe. To be as armitage shanks DHSS HTM64 or equal and approved	Set	6		
Н	Cleaner Sink Heavy duty sink size 465 x 410 x 285mm deep in enamelled fireclay complete with hardwood pad on the front edge and fitted bucket stainless steel grating and 20mm chrome plated wall mounted inclined bricon tap, chrome plate chain and rubber stopper and heavy gauge 40mmn chrome plated bottle trap, stainless steel legs and bearers and 32mm grid waste fitting. All fittings to be approved.	No.			
	Total C/F to collection page 8				

	Description	Unit	Qty	Rate	Amount (Kshs.)
	INTERNAL PLUMBING WORKS				
	INTERNAL PLUMBING WORKS				
	Supply, deliver and install pipes, tubing and fittings as described				
	and shown on drawings. The pipes shall PPR pipes where				
	exposed to adverse weather conditions and all conforming to the				
	current European standards for PPR installations and to the				
	Engineers approval, pipe jointing shall be by polyfusion or use of				
	electric coupling. rates must allow for all metal/plastic threaded				
	adaptors where required for the connection of sanitary fixtures, valves sockets, sliding and fixed joints etc. as required in the				
	running lengths of pipe work and also where necessary, for pipe				
	fixing clips, holder bats plugged and screwed for proper and				
	satisfactory functioning of the system. The pipes will be pressure				
	tested before the plastering of wall commences and as per the				
	manufacturers recommended testing pressure.				
	prosented				
	PPR				
Α	63mm diameter pipe work	Lm	10		
В	50mm -ditto-	Lm	120		
С	40mm -ditto-	Lm	30		
D	32mm -ditto-	Lm	74		
Е	25mm -ditto-	Lm	150		
F	20mm -ditto-	Lm	90		
	Bends				
G	20mm Diameter Bend	No.	30		
Н	25mm Diameter Bend	No.	10		
I	32mm Diameter Bend 40mm -ditto-	No. No.	10		
J K	50mm -ditto-	No.	5		
L	63mm -ditto-	No.	3		
	osimii ditto	110.	3		
	Tees				
M	63 equal tee	No.	2		
N	50 equal tee	No.	10		
0	40 -ditto-	No.	10		
P	32 -ditto- 25 -ditto-	No. No.	13 25		
Q R	20 -ditto-	No.	5		
K	20 -unto-	INO.	3		
	Reducers				
S	63x50 -ditto-	No.	3		
T	50x40 -ditto-	No.	3		
U	50x32 -ditto-	No.	8		
V	50x25 -ditto-	No.	5		
W	40x32 -ditto-	No.	5		
X	40x25 -ditto- 32x25 -ditto-	No. No.	3 10		
Y	32x2J -uiilo-	INO.	10		
	mad one and				
	Total C/F to collection page 8				

	Description	Unit	Qty	Rate	Amount (Kshs.)
	Delem				
	Reducer 32x20 -ditto-	NI-	10		
A		No.	10		
В	25x20 -ditto- Threaded Fittings	No.	20		
	20mm diameter male/female threaded 90° elbow	No.	59		
C D	50mm diameter male/female threaded 90° elbow	No.	39		
ע	Valves	NO.	3		
	63mm dia. Approved medium pressure screw down full way non-				
Е	rising stem wedge gate valve to BS 5154 or series b rating, with	No.	2		
E	wheel and head joints to steel tubing and complete with male	NO.			
	threaded transition fittings. The gate valve to be as "Pegler" or				
F	approved equivalent 50mm -ditto-	No.	8		
G G	40mm -ditto-	No.	6		
H	32mm -ditto-	No.	14		
I	25mm -ditto-	No.	8		
1	Non-Return Valve	NO.	0		
J	40mm ditto	No	4		
J ,	Unions	140	-		
K	63mm diameter union	No	4		
L	50mm ditto	No	16		
M	40mm ditto	No	20		
N N	32mm ditto	No	28		
O	25mm ditto	No	16		
	23mm ditto	140	10		
	Water storage tank - Roof tank				
	Supply and install water storage tanks of capacity 24,000 litres				
	made of plastic of dimensions 3.5m diameter and 2.85m height				
	as Rotor or equivalent approved. The tank shall be complete with				
P	inlet, outlet, overflow and drain connection. It should have a	No.	2		
	20mm diameter medium ball valve with silencer pipe, bronze				
	lever and copper float all as "Glenfield or approved equivalent.				
	The tank shall be firmly supported on the ground level. Mounted				
	on a plynth for as approved				
	Supply and install water storage tanks of capacity 5000 litres				
	made of plastic of dimensions 2.4m diameter and 1.25m height				
	as Rotor or equivalent approved. The tank shall be complete with				
	inlet, outlet, overflow and drain connection. It should have a				
Q	20mm diameter medium ball valve with silencer pipe, bronze	No.	4		
	= =				
	lever and copper float all as "Glenfield or approved equivalent.				
	The tank shall be firmly supported in the roof at high level.				
	Mounted on a plynth for as approved				
	20mm diameter x 300mm long flexible connectors complete with				
R	integral chrome plated angle valve for connecting the sanitary	No	52		
IX.	fitting to water supply. To be as Cobra or equal and approved.	110	32		
S	Pressure testing and commissioning the internal drainage	Item	3		
	installations				
	Total C/E to collection mass 9				
	Total C/F to collection page 8				

and waste system respectivel manufacturers printed instruc- reputable manufacturers. Ter prices for all the couplings, of required in the running length connection to the nearest man	e following UPVC, MUPVC, soil y to B.S 5255 with fittings fixed to ctions and manufactured by deterers must allow in their pipework lippings, connectors, joints etc. as as of pipework and allow for pholes and also where necessary, for plugged and screwed for the proper of the system.		Qty	
and waste system respectivel manufacturers printed instruction reputable manufacturers. Ter prices for all the couplings, or required in the running length connection to the nearest man pipe fixing clips, holder bats and satisfactory functioning of the coupling of the c	y to B.S 5255 with fittings fixed to ctions and manufactured by deerers must allow in their pipework lippings, connectors, joints etc. as as of pipework and allow for pholes and also where necessary, for plugged and screwed for the proper of the system.			
and waste system respectivel manufacturers printed instruction reputable manufacturers. Ter prices for all the couplings, or required in the running length connection to the nearest man pipe fixing clips, holder bats and satisfactory functioning of the coupling of the c	y to B.S 5255 with fittings fixed to ctions and manufactured by deerers must allow in their pipework lippings, connectors, joints etc. as as of pipework and allow for pholes and also where necessary, for plugged and screwed for the proper of the system.			
manufacturers printed instruction reputable manufacturers. Ter prices for all the couplings, or required in the running length connection to the nearest man pipe fixing clips, holder bats and satisfactory functioning of the compact of the coupling of the	ctions and manufactured by deterers must allow in their pipework lippings, connectors, joints etc. as as of pipework and allow for pholes and also where necessary, for plugged and screwed for the proper of the system.			
reputable manufacturers. Ter prices for all the couplings, c required in the running length connection to the nearest man pipe fixing clips, holder bats and satisfactory functioning of the control of t	deters must allow in their pipework lippings, connectors, joints etc. as as of pipework and allow for anholes and also where necessary, for plugged and screwed for the proper of the system.			
prices for all the couplings, corequired in the running length connection to the nearest man pipe fixing clips, holder bats and satisfactory functioning of the company of the company of the connection of the co	lippings, connectors, joints etc. as as of pipework and allow for a holes and also where necessary, for plugged and screwed for the proper of the system.			
required in the running length connection to the nearest man pipe fixing clips, holder bats and satisfactory functioning of the control of th	ns of pipework and allow for nholes and also where necessary, for plugged and screwed for the proper of the system.			
connection to the nearest man pipe fixing clips, holder bats and satisfactory functioning of the control of the	pholes and also where necessary, for plugged and screwed for the proper of the system.			
uPVC and MUPVC Soil and 150mm diameter Heavy gauge 100mm diameter Heavy gauge 50mm -ditto-	of the system.			
UPVC and MUPVC Soil and A 150mm diameter Heavy gauge B 100mm diameter Heavy gauge C 100mm diameter Heavy gauge D 50mm -ditto- E 40mm -ditto-	•			
A 150mm diameter Heavy gaug B 100mm diameter Heavy gaug C 100mm diameter Heavy gaug D 50mm -ditto- E 40mm -ditto-	nd Waste			
A 150mm diameter Heavy gaug B 100mm diameter Heavy gaug C 100mm diameter Heavy gaug D 50mm -ditto- E 40mm -ditto-	ia waste			
B 100mm diameter Heavy gaug C 100mm diameter Heavy gaug D 50mm -ditto- E 40mm -ditto-	11 1 IDVC '		1.00	
C 100mm diameter Heavy gaug D 50mm -ditto- E 40mm -ditto-		Lm	160	
D 50mm -ditto- E 40mm -ditto-		Lm Lm	120 35	
E 40mm -ditto-	ge grey OF VC pipe	Lm	50	
		Lm	15	
32mm -ditto-		Lm	15	
		Lin	13	
Bends		,,		
G 100mm diameter bend with a	access	No.	17	
H 50mm diameter sweep bend		No.	37	
I 40mm diameter sweep bend 32mm diameter sweep bend		No.	20	
J 32mm diameter sweep bend		No.	11	
Tees				
K 100mm diameter sweep tee		No.	10	
L 50mm diameter sweep tee		No.	10	
M 40mm diameter sweep tee		No.	8	
N 32mm diameter sweep tee		No.	15	
Reducing Socket				
O 100 x 50 reducing socket		No.	6	
P 50x40 reducing socket		No.	10	
Q 40 x 32 reducing socket		No.	11	
R 100mm diameter WC connec	etor	No.	10	
Traps				
S 100 x 50mm diameter four w		No.	17	
T Standard 300 x 300 x 450mn 125mm reinforced concrete co	n masonry gully trap complete with	No.	10	
125min remiorced concrete C	OVEI			
Weathering slates and vent				
U 100mm weathering slate and	apron	No.	8	
V 100mm vent cowl		No.	8	
W Inspection channel complete mm)	with heavy duty cover (600 x 450	No.	23	
X Testing and commissioning t	he internal drainage installations	Item	3	
Т				

FIRE FIGHTING INTALLATION Description Unit Qty Rate Amount (Kshs.) FIRE FIGHTING EQUIPMENT Supply, deliver and install the following fire fighting equipment in the position indicated on the contract drawing or as shall be instructed by the Engineer. Supply and install the following fire fighting equipment as described and shown on the drawings. Tenderers should allow for all fittings, joints, couplings including unions and clamps where necessary for the proper functioning of the installation when pricing. Hose reel 20mm diameter 30m long swinging type hose reel complete with delivery valve, mild steel feed pipe, isolation valve, guide and all No. accessories as "Angular Fire Armour" or equal and approved GMS Pipe work, class B 32 В 25mm diameter pipe work Lm C 50mm diameter pipe work 70 Lm D 25mm diameter bends No. 12 Е 50mm diameter bends No. 8 F 50mm Equal Tee No. 8 Valves 25mm diameter approved medium pressure screw down full way non-rising stem wedge gate valve to BS 1952, with wheel and G No. 7 head joints to steel tubing. The gate valve to be as PEGLER or equal and approved 5 Η 50mm diameter -ditto-No. Unions 25mm diameter pipe unions 14 Ι No. 50mm diameter pipe unions 10 J No. Reducers 50 x 25mm diameter reducer K No. 7 Hose reel pump set Hose reel pump set, one duty,, the other stand by mounted on a frame and mild steel base plate. Each pump shall have a duty 5m3/hr. against 10m head as Grundfos mode; CH 4 - 40 or approved equivalent. In addition, there be a 60 litters diaphragm pressure vessel (as Varem or approved equivalent). Pressure switches, a switch to protect dry run, 65mm foot valve and Set strainer, tank connections, gate valves and non - return valves. Control shall be effected via a pressure switch through a prewired control panel which shall give automatic change over from duty to standby pump within 5 seconds should the duty pump fail to deliver for any reason. The pump set shall include all nonreturn valves, timer, isolating valves and pipe connectors. Total C/F to collection page 8

Control Panel Control Panel for the above pumps with contactors, over voltage and under voltage protection relays, MCBs, start/stop push buttons and indicator lights. All this shall be housed in a lockable cabinet (with integral isolator) made from SWG 18 milds steel sheet that is oven powder coated. The control shall also include a float switch or flow switch for prevention against dry running complete with cable. Painting Allow for painting of the hose reel installation with 2 coats of super gloss paint on a primer coat to the approval of the Project Engineer Standard Printing Label C Standard Printing Label Standard printing label for the fire cupboards Portable fire extinguishers Supply, deliver, install, test and commissioning of the following portable fire extinguishers and conforming to BS EN 3/ BS 1449 9 litres water/carbon dioxide gas portable fire extinguisher complete with pressure gauge, initial charge and mounting brackets E 5kg carbon dioxide gas portable fire extinguisher complete with pressure gauge, initial charge and mounting brackets F 9kg chemical powder portable fire extinguisher complete with pressure gauge, initial charge and mounting brackets Manual alarm bell 9 (225mm) manual operated alarm bell (gong) fire blanket made of cloth woven with pre-asbestos yarm or any other fire proof material and to measure 1800 x 1210mm Fire Notices Allow for fire signage for the hose reel system, fire exits, fire instructions and must include fire assembly point as described in the particular specifications and to the Project Engineer's approval		Description	Unit	Qty	Rate	Amount (Kshs.)
Control Panel for the above pumps with contactors, over voltage and under voltage protection relays, MCBs, start/stop push buttons and indicator lights. All this shall be housed in a lockable cabinet (with integral isolator) made from SWG 18 mild steel sheet that is oven powder coated. The control shall also include a float switch or flow switch for prevention against dry running complete with cable. Painting Allow for painting of the hose reel installation with 2 coats of super gloss paint on a primer coat to the approval of the Project Engineer Standard Printing Label Standard Printing Label Standard printing label for the fire cupboards Portable fire extinguishers Supply, deliver, install, test and commissioning of the following portable fire extinguishers and conforming to BS EN 3/ BS 1449 9 litres water/carbon dioxide gas portable fire extinguisher complete with pressure gauge, initial charge and mounting brackets E Skg carbon dioxide gas portable fire extinguisher complete with pressure gauge, initial charge and mounting brackets Manual alarm bell 9" (225mm) manual operated alarm bell (gong) fire blanket made of cloth woven with pre-asbestos yarn or any other fire proof material and to measure 1800 x 1210mm Fire Notices Allow for fire signage for the hose reel system, fire exits, fire instructions and must include fire assembly point as described in the particular specifications and to the Project Engineer's approval						
Allow for painting of the hose reel installation with 2 coats of super gloss paint on a primer coat to the approval of the Project Engineer Standard Printing Label Standard printing label for the fire cupboards Portable fire extinguishers Supply, deliver, install, test and commissioning of the following portable fire extinguishers and conforming to BS EN 3/ BS 1449 9 litres water/carbon dioxide gas portable fire extinguisher complete with pressure gauge, initial charge and mounting brackets E 5kg carbon dioxide gas portable fire extinguisher complete with pressure gauge, initial charge and mounting brackets F 9kg chemical powder portable fire extinguisher complete with pressure gauge, initial charge and mounting brackets Manual alarm bell 9° (225mm) manual operated alarm bell (gong) fire blanket made of cloth woven with pre-asbestos yarn or any other fire proof material and to measure 1800 x 1210mm Fire Notices Allow for fire signage for the hose reel system, fire exits, fire instructions and must include fire assembly point as described in the particular specifications and to the Project Engineer's approval	A	Control Panel for the above pumps with contactors, over voltage and under voltage protection relays, MCBs, start/stop push buttons and indicator lights. All this shall be housed in a lockable cabinet (with integral isolator) made from SWG 18 mild steel sheet that is oven powder coated. The control shall also include a float switch or flow switch for prevention against dry running	Item	1		
Portable fire extinguishers Supply, deliver, install, test and commissioning of the following portable fire extinguishers and conforming to BS EN 3/ BS 1449 9 litres water/carbon dioxide gas portable fire extinguisher complete with pressure gauge, initial charge and mounting brackets E Skg carbon dioxide gas portable fire extinguisher complete with pressure gauge, initial charge and mounting brackets F 9kg chemical powder portable fire extinguisher complete with pressure gauge, initial charge and mounting brackets Manual alarm bell 9" (225mm) manual operated alarm bell (gong) fire blanket made of cloth woven with pre-asbestos yarn or any other fire proof material and to measure 1800 x 1210mm Fire Notices Allow for fire signage for the hose reel system, fire exits, fire instructions and must include fire assembly point as described in the particular specifications and to the Project Engineer's approval	В	Allow for painting of the hose reel installation with 2 coats of super gloss paint on a primer coat to the approval of the Project	Item	7		
Supply, deliver, install, test and commissioning of the following portable fire extinguishers and conforming to BS EN 3/ BS 1449 9 litres water/carbon dioxide gas portable fire extinguisher complete with pressure gauge, initial charge and mounting brackets E 5kg carbon dioxide gas portable fire extinguisher complete with pressure gauge, initial charge and mounting brackets F 9kg chemical powder portable fire extinguisher complete with pressure gauge, initial charge and mounting brackets Manual alarm bell 9" (225mm) manual operated alarm bell (gong) fire blanket made of cloth woven with pre-asbestos yarn or any other fire proof material and to measure 1800 x 1210mm Fire Notices Allow for fire signage for the hose reel system, fire exits, fire instructions and must include fire assembly point as described in the particular specifications and to the Project Engineer's approval	C		No.	7		
portable fire extinguishers and conforming to BS EN 3/ BS 1449 9 litres water/carbon dioxide gas portable fire extinguisher complete with pressure gauge, initial charge and mounting brackets E 5kg carbon dioxide gas portable fire extinguisher complete with pressure gauge, initial charge and mounting brackets F 9kg chemical powder portable fire extinguisher complete with pressure gauge, initial charge and mounting brackets Manual alarm bell 9" (225mm) manual operated alarm bell (gong) fire blanket made of cloth woven with pre-asbestos yarn or any other fire proof material and to measure 1800 x 1210mm Fire Notices Allow for fire signage for the hose reel system, fire exits, fire instructions and must include fire assembly point as described in the particular specifications and to the Project Engineer's approval		Portable fire extinguishers				
Complete with pressure gauge, initial charge and mounting brackets E						
pressure gauge, initial charge and mounting brackets 9kg chemical powder portable fire extinguisher complete with pressure gauge, initial charge and mounting brackets Manual alarm bell 9" (225mm) manual operated alarm bell (gong) fire blanket made of cloth woven with pre-asbestos yarn or any other fire proof material and to measure 1800 x 1210mm Fire Notices Allow for fire signage for the hose reel system, fire exits, fire instructions and must include fire assembly point as described in the particular specifications and to the Project Engineer's approval Item 7	D	complete with pressure gauge, initial charge and mounting	No.	7		
Manual alarm bell 9" (225mm) manual operated alarm bell (gong) fire blanket made of cloth woven with pre-asbestos yarn or any other fire proof material and to measure 1800 x 1210mm Fire Notices Allow for fire signage for the hose reel system, fire exits, fire instructions and must include fire assembly point as described in the particular specifications and to the Project Engineer's approval Item 7	Е		No.	7		
9" (225mm) manual operated alarm bell (gong) fire blanket made of cloth woven with pre-asbestos yarn or any other fire proof material and to measure 1800 x 1210mm Fire Notices Allow for fire signage for the hose reel system, fire exits, fire instructions and must include fire assembly point as described in the particular specifications and to the Project Engineer's approval Item 7	F		No.	7		
Allow for fire signage for the hose reel system, fire exits, fire instructions and must include fire assembly point as described in the particular specifications and to the Project Engineer's approval Tem 7	G	9" (225mm) manual operated alarm bell (gong) fire blanket made of cloth woven with pre-asbestos yarn or any other fire proof	No.	7		
Total C/F to collection page 8	Н	Allow for fire signage for the hose reel system, fire exits, fire instructions and must include fire assembly point as described in the particular specifications and to the Project Engineer's	Item	7		
Total C/F to collection page 8						
		Total C/F to collection page 8				

COLLECTION PAGE FOR SANITARY FITTINGS, PLUMBING, DRAINAGE AND FIRE PROTECTION SERVICES

Item	Description	Amount (Ksh)
1	Total Carried Forward from Page 1	
2	Total Carried Forward from Page 2	
3	Total Carried Forward from Page 3	
4	Total Carried Forward from Page 4	
5	Total Carried Forward from Page 5	
6	Total Carried Forward from Page 6	
7	Total Carried Forward from Page 7	
	Total for Sanitary fittings, Plumbing, Drainage and Fire Protection services Carried forward to Main Summary page	

BILL NO. 1: AIR-HANDLING AIR-CONDITIONING UNIT FOR THEATRES AREA

ITEM No	DESCRIPTION	QTY	UNIT	RATE	AMOUNT
A	Supply and Install Hospital Grade air-conditioning unit conforming to DIN 1946 part 4 Standard Surgical Air-conditioning DX with Heat Recovery 7200 m3/hr hospital grade air-conditioning unit with the following characteristics a) outdoor installations b) display installed inside the unit for protection from sun rays c) Sandwitch type closing panes 50mm d) Electronic regulation by microprocessor survey temperatue and humidity control e) Constant air-flow f) RS485 card for Modbus g) Specialized software for surgical room application h) night stand by i) Complete electrical panel j) Power supply 400/3/50 +N+PE K) Motorized ON/OF damper for fresh air intake l) Dirty alarm for fresh air filter, filter efficiency G4 m) Hvdronic heat recovery system n) safety thermostat for overheating of modulating electric post heater o) Two internal cooling circuits with scroll type compressors p) Electronically commutated motors for supply and exhaust fans q) F7 filters for supply side with dirty filter alarm r) Gravitational shut off damper for exhaust mouth Air-cooled Condenser Unit (To match the capacity of the above unit) a) Air-inlet temperature 32 degrees b) Condensing temperature 45 degrees c) Temperature of hot air gas 80 degrees d) power supply 230V-1 PH-50 HZ e) Sound level not more than 81 db f) 2 Number fans g) Frame material Galvanized steel powder coated	1	No.		
A	Supply and install the following HOSPITAL GRADE STAINLESS STEEL ductworkcomplete with Insulating mateiral to be approved by the Engineer with . Rates to allow for duct support hanger jointings and all other necessary accessories(Provisional) STRAIGHT LENGTHS 400x400 mm straight lengths. This duct to be installed within a raised floor system. BENDS	1	LM		
В	400x400 mm bend.	1	No.		
C	INTERNAL DUCTS				
D	880mm x 200mm duct	11	LM		
Е	800mm x 200mm	20	LM		
F G	700mm x 200mm 600mm x 200mm	15	LM LM		
G H	500mm x 200mm 500mm x 200mm	14 11	LM LM		
П	450mm x 200mm	6	LM		
J	350mm x 200mm	5	LM		
K	300mm x 200mm	12	LM		
L L	250mm x 200mm	22	LM		
M	200mm x 200mm	48	LM		
N	200mm x 150mm	6	LM		
0	175mm x 200mm	24	LM		
P	Insulation for riser duct	48	LM		
	Total C/F to Collection Page				

ITEM No	DESCRIPTION	QTY	UNIT	RATE	AMOUNT
	Total from previous page				-
	EXTERNAL DUCTS				
A	880x 200mm Riser duct	40	LM		
В	800x 200mm ditto	46	LM		
С	880x 880mm ditto	2	LM		
D	450x 450mm ditto	5	LM		
Е	Insulation for riser duct	93	LM		
F	Cladding for riser duct	93	LM		
G	Flex duct to connect diffusers	60	No.		
Н	Extract fans				
	"Dynair FC-ATX638", ductable extract fan with a capacity of 0.8m'Vs against static pressure of 200Pa at a speed of 1380rpm, with a motor rating of 0.5kW (1 phase). The fan is to be complete with anti vibration mountings, speed regulator, DOL starter.	2	No.		
I	Louvered grilles size 200 x 200mm with OBD	5	No.		
J	Flex duct to connect fans	2	No.		
K	Allow for connection of the above ductwork to the Airhandling airconditioning unit		Item		
L	400x400mm sunction filter grilles	31	No.		
M	400x400mm volume control dumper	9	No.		
N	300x300mm volume control dumper	30	No.		
О	Diffential pressor sensors for the dynamic management of room over pressure	4	No.		
P	Vacuuming of the systems	2	No.		
	Total C/F to Collection Page				
	-				

BILL NO.2: SPLIT AIR CONDITIONING SYSTEM FOR NEW BORN UNIT AND XRAY

	SPLIT AIR CONDITIONING SYSTEM			
	The air conditioning system shall be heat pump type.			
	The indoor unit shall be Ceiling Cassette type air-cooling unit of capacity 24,000 Btu/hr (7.1 kW). The air conditioning unit shall be supplied complete with room thermometer, room thermostat controls, wired and wireless remote control device. It shall charged with R410A refrigerant or any other non ozone depleting refrigerant. It shall also have provision for fresh air inlet			
A	connection kit,grille and duct, to the indoor unit. The unit shall be such that if the power supply goes off, it will start automatically after power is restored with three minute delay. The unit shall be inclusive of inverter controlled outdoor unit of matching capacity, 7.1kw, complete with purpose made protective steel angle iron frame support brackets with anti vibration mountings The unit shall be "Samsung" Model or equal and approved.	2	No.	
В	Ditto but high wall mounted unit for server room cooling only function	2	No.	
	Refrigeration Pipework			
C	Refrigeration liquid line pipework including 25mm Amaflex insulation.	60	LM	
ט	Refrigeration gas line pipework including 25mm Amaflex insulation. Refrigerant	60	LM	
Е	Allow R410A refrigerant for charging air conditioning system.	1	Item	
	Drain			
н .	32mm PVC condensate drainage pipework, class D, including bends, clips, joints and tees in the running lengths of the pipe.	30	LM	
	Surge Protector			
G	Power surge protector as Solatek to suite or equal and approved.	10	No.	
Н	Electrical Works Allow for associated electrical works from the local isolator provided by others within one meter to the air conditioning units and wiring from outdoor unit to indoor units. Mounting Bracket	1	Item	
I	Mounting bracket for the outdoor unit complete with a cage and provided with purpose-made protective stainless steel iron angle frame and all other anchoring accessories including rawl bolts and anti-vibration rubber mountings to engineer's approval.	10	Item	
Ţ	Trunking 75x50mm approved trunking for containing the refrigerant pipework.	100	LM	

	AIR CONDITIONING SUMMARY PAGE		AMOUNT
A	BILL NO. 1		
В	BILL NO. 2		
	TOTAL FOR AIR CONDITIONING		

PROPOSED CONSTRUCTION OF BIBIRIONI LEVEL IV HOSPITAL IN KIAMBU COUNTY MEDICAL GAS PIPING SYSTEM

Item	Description	Qty	Unit	Rate (Kshs)	Total
A	MONITORING EOUIPMENT AREA ALARM SYSTEM Medical Gas Area Alarm, complete with pressure switches, LCD panel, high and low-flow/pressure alarms, visual and audio alarms and indicators, and all other accessories necessary for proper functioning. Alarm to be for 2 No. gases and to be as Beacon Medaes Medipoint 26 or an approved equivalent.	2	No		
В	TERMINAL UNITS Oxygen terminal units	100	No		
	DISTRIBUTION SYSTEM Copper Pipes				
C	28 mm diameter grease free copper pipes suitable for medical gases installations	70	LM		
D	22 mm diameter grease free copper pipes suitable for medical gases installations	120	LM		
Е	15 mm diameter grease free copper pipes suitable for medical gases installations	180	LM		
F	12 mm diameter grease free copper pipes suitable for medical gases installations	240	LM		
	BRACKETS/SANDLES				
G	12 mm hospital brackets/sandles	120	No		
Н	15 mm hospital brackets/sandles	100	No		
I	22mm hospital brackets/sanddles	50	No		
J	28mm hospital brackets/sanddles	30	No		
	Total carried to main summary page	5			

Item	Description	Qty	Unit	Rate (Kshs)	Total
	Adaptors/Connectors				
Α	15 x 12mm adaptors/connectors	26	No		
В	22 x 15mm adaptors/connectors	10	No		
C	28 x 22mm adaptors/connectors	5	No		
	Coupling /sockets				
D	15mm degreased socket/coupling	60	No		
Е	22mm –degrease sockets/coupling	25	No		
F	28mm –degrease sockets/coupling	15	No		
	Equal Tees				
G	28mm diameter tee	10	No		
Н	22mm diameter tee	20	No		
I	15mm diameter tee	45	No		
	Bends/Elbows				
J	12 mm diameter bend/elbow	60	No		
K	15 mm diameter bend/elbow	10	No		
L	22 mm diameter bend/elbow	5	No		
M	28 mm diameter bend/elbow	5	No		
	<u>VALVES</u>				
N	28mm ditto	5	No		
O	22mm ditto	7	No		
P	15mm ditto	4	No		
	Copper Sleeves				
0	Allow for copper sleeves for all pipes passing in floors,	6	Item		
Q	walls and partitions.	0	Item		
	Identification of Pipelines				
	Allow for permanent and temporary identification of				
R	pipelines, valves and ends in accordance to particular	6	Item		
	specifications described.				
	Total carried to main summary pag	<u> </u>			

Item	Description	Qty	Unit	Rate (Kshs)	Total	
A	Painting and Marking Allow for painting and marking of all pipes and fittings in accordance to particular specifications described.	6	Item			
В	Purging Allow for flushing the whole system with the medical gases in accordance with HTM 02-01 and to the satisfaction of the Engineer.	6	Item			
С	Testing and Commissioning Allow for testing and commissioning of the entire medical gas pipeline system for the previously installed and the new installations in accordance with the Particular Specifications (Form E-1 to E-17) and to the satisfaction of the Project Engineer.	1	Item			
	Total carried to main summary page 5					

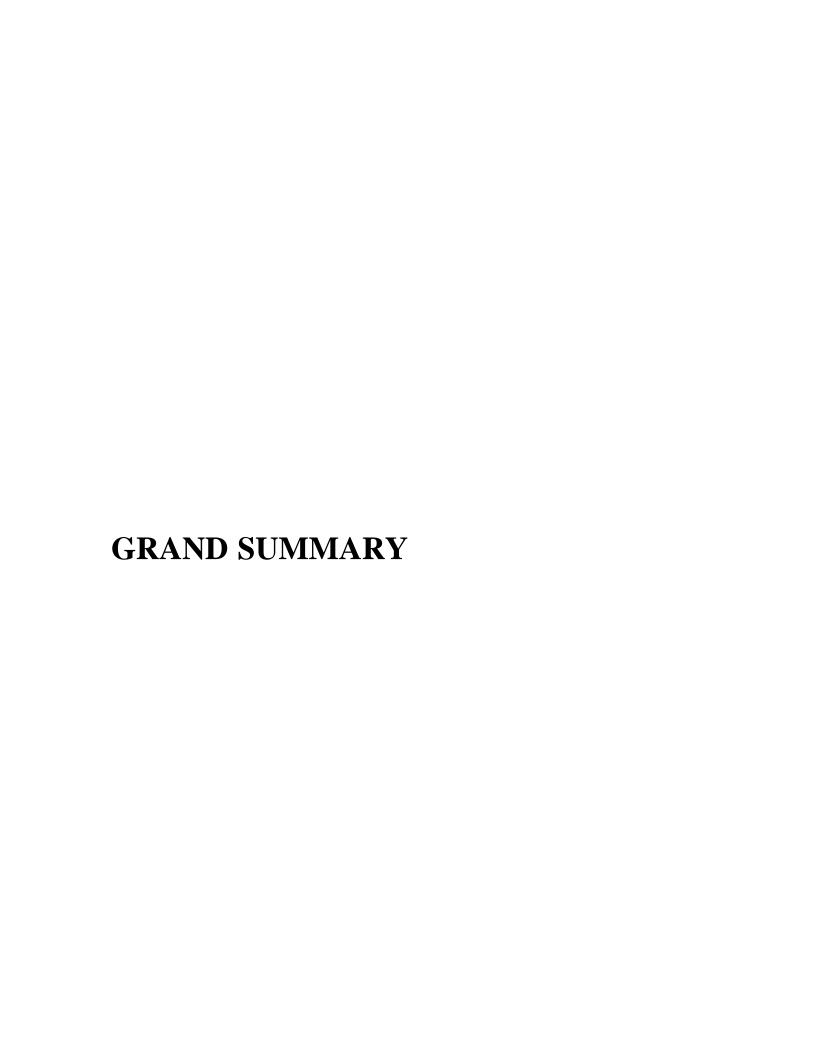
MEDICAL GAS SUMMARY

Item	Description	Amount			
1	Total carried forward from page 1				
2	Total carried forward from page 2				
3	Total carried forward from page 3				
	Total for medical gas piping system				

GRAND SUMMARY

	Description	Amount (Kshs.)
1	Prelimineries	
2	Total for Sanitary Fittings, Plumbing, Drainage and Fire Protection Services	
3	Total for Air Handling/ Air Conditioning Unit	
4	Total for medical gas piping system	
5	Allow for provisional Sum For 6 no. 300L solar Hot Water Heating System	
6	ALLOW TWO MILLION FOR MECHANICAL WORKS CONTINGENCY	
	TOTAL	

Amount in Words:	
Tenderer's Name and Stamp:	
Sub contract period	Weeks
Signature Date:	
PIN NO VAT	CERTIFICATE No.
(Provide copy)	(Provide copy)
Witness Address:	
Signature Date:	



BILL NO.	DESCRIPT ION	PAGE	AMOUNT (KSHS)
	GRAND SUMMARY		
1	Particular Preliminaries	PP/9	
2	General Preliminaries	GP/15	
3	Builders Works:- a). Hospital block	HB/19	
4	External Structures a). Pump House b). Generator House c). Perimeter Wall	PH/11 GEN/12 PW/6	
5	Civil works a). Septic tank b). Parking and driveway	SEP/3 PARK/	
	c). Storm water drainage d). Foul water drainage	1 STM/1 FW/2	
	e). Underground tank	UG/4	
	f). Landscaping	LAND/ 5	
6	Electrical Works Installations		
7	Mechanical Works and Installations		
8	 P. C. and Provisional Sums a). Covered walkways, gatehouse b). Joinery fittings and fixtures c). Additional works at body holding room, kitchen, laundry 	PC/1	
	d). Fluctuations		
	e). Contingencies		
	TOTAL PROJECT COST INCLUSIVE OF V.A.T.CARRIED TO FORM OF TENDER		

Amount in Words:
•••••••••••••••••••••••••••••••••••••••
•••••••••••••••••••••••••••••••••••••••
Tenderer's Signature and stamp:

SECTION VI - SPECIFICATIONS

Notes for preparing Specifications

- 1. Specifications must be drafted to present a clear and precise statement of the required standards of materials, and workmanshipfor tenderers to respond realistically and competitively to the requirements of the Procuring Entity and ensure responsiveness of tenders. The Specifications should require that all materials, plant, and other supplies to be permanently incorporated in the Works be new, unused, of the most recent or current models, and incorporating all recent improvements in design and materials unless provided otherwise in the Contract. Where the Contractor is responsible for the design of any part of the permanent Works, the extent of his obligations must be stated.
- 2. Specifications from previous similar projects are useful and may not be necessary to re-write specifications for every Works Contract.
- 3. There are considerable advantages in standardizing **General Specifications** for repetitive Works in recognized public sectors, such as high ways, urban housing, irrigation and water supply. The General Specifications should cover all classes of workmanship, materials and equipment commonly involved in constructions, although not necessarily to be used in a particular works contract. Deletions or addenda should then adapt the General Specifications to the particular Works.
- 4. Caremust be taken in drafting Specifications to ensure they are not restrictive. In the Specifications of standards for materials, plant and workmanship, existing Kenya Standards should be used as much as possible, otherwise recognized international standards may also be used.
- 5. The Procuring Entity should decide whether technical solutions to specified parts of the Works are to be permitted. Alternatives are appropriate in cases where obvious (and potentially less costly) alternatives are possible to the technical solutions indicated in tender documents for certain elements of the Works, taking into consideration the comparative specialized advantage of potential tenderers.
- 6. The Procuring Entity should provide a description of the selected parts of the Works with appropriate reference to Drawings, Specifications, Bills of Quantities, and Design or Performance criteria, stating that the alternative solutions shall be at least structurally and functionally equivalent to the basic design parameters and Specifications.
- 7. Such alternative solutions shall be accompanied by all information necessary for a complete evaluation by the Procuring Entity, including drawings, design calculations, technical specifications, breakdown of prices, proposed construction methodology, and other relevant details. Technical alternatives permitted in this manner shall be considered by the Procuring Entity each on its own merits and independently of whether the tenderer has priced the item as described in the Procuring Entity's design included with the tender documents.

SECTION VII - DRAWINGS

<u>Note</u> A list of drawings should be inserted here. The actual drawings including Site plans should be annexed in a separate booklet.



SECTION VIII - GENERAL CONDITIONS OF CONTRACT (GCC)

[Name of Procuring Entity]

[Name of Contract]

[Architect Name and Address]

General Conditions of Contract

1. GENERALPROVISIONS

1.1 Definitions

In this Contract, except where context otherwise requires, the following terms shall be interpreted as indicated below. Words indicating persons or parties include corporations and other legal entities, except where the context requires otherwise.

- "Accepted Contract Amount" means the amount accepted in the Letter of Acceptance for the execution and completion of the Works and the remedying of any defects.
- "Base Date" means a date 30 day prior to the submission of tenders.
- "Bill of Quantities" means the priced and completed Bill of Quantities forming part of the tender.
- "Completion Date" meansthedateofcompletionoftheWorksascertifiedbytheEngineer.
- "Contract Price" means the price defined in the contract and there after as adjusted in accordance with the provisions of the Contract.
- "Contract" means the agreement entered into between the Procuring Entity and the Contractor as recorded in the Agreement Form and signed by the parties including all attachments and appendices thereto and all documents incorporated by reference therein to execute, complete, and maintain the Works.
- "Contractor's Documents" means the calculations, computer programs and other software, progress reports, drawings, manuals, models and other documents of a technical nature (if any) supplied by the Contractor under the Contract.
- "Contractor's Equipment" means all apparatus, machinery, vehicles and other things required for the execution and completion of the Works and the remedying of any defects. However, Contractor's Equipment excludes Temporary Works, Procuring Entity's Equipment (if any), Plant, Materials and any other things intended to form or forming part of the Permanent Works.
- "Contractor's Personnel" means the Contractor's Representative and all personnel whom the Contractor utilizes on Site, who may include the staff, labor and other employees of the Contractor and of each Subcontractor; and any other personnel assisting the Contractor in the execution of the Works.
- "Contractor's Representative" means the person named by the Contractor in the Contractor appointed from time to timeby the Contractor who acts on behalf of the Contractor.
- "Contractor" means the person(s) named as contractor in the Form of Tender accepted by the Procuring Entity.
- "Cost" means expenditure reasonably incurred (or to be incurred) by the Contractor, whether on or off the Site, including overhead and similar charges, but does not include profit.
- "Day" means a calendar day and "year" means 365 days.
- "Dayworks" means Work inputs subject to payment on a time basis for labour and the associated materials and plant.

- "Defect" means any part of the Works not completed in accordance with the Contract.
- "Defects Liability Certificate" means the certificate issued by Architect upon correction of defects by the Contractor.
- "Defects Liability Period" means the period named in the Special Conditions of Contract and calculated from the Completion Date, within which the contractor is liable for any defects that may develop in the handed over works.
- "Defects Notification Period" means the period for notifying defects in the Works oraSection(asthecasemaybe) under Sub-Clause 11.1 [Completion of Outstanding Work and Remedying Defects], whichextendsoverthedaysstated intheSpecialConditionsofContract.
- "**Drawings**" means the drawings of the Works, as included in the Contract, and any additional and modified drawings issued by (or on behalf of) the Procuring Entity in accordance with the Contract.
- **"Final Payment Certificate"** means the payment certificate issued under Sub-Clause 14.13 [Issue of Final Payment Certificate].
- "Final Statement" means the statement defined in Sub-Clause 14.11 [ApplicationforFinalPaymentCertificate].
- "Force Majeure" is defined in Clause19 [Force Majeure].
- **"Foreign Currency"** means a currency of another country (not Kenya) in which part (or all) of the Contract Price is payable, but not the Local Currency.
- "Goods" means Contractor's Equipment, Materials, Plant and Temporary Works, or any of them as appropriate.
- "Interim Payment Certificate" means a payment certificate issued under Clause 14 [Contract Price and Payment], other than the Final Payment Certificate.
- "Laws" means all national legislation, statutes, ordinances, and regulations and by-laws of any legally constituted public authority.
- "Letter of Acceptance" means the letter of formal acceptance of a tender, signed by Procuring Entity, including any annexed memoranda comprising agreements between and signed by both Parties.
- "Local Currency" means the currency of Kenya.
- "Materials" means things of all kinds (other than Plant) intended to form or forming part of the Permanent Works, including the supply-only materials (if any) to be supplied by the Contractor under the Contract.
- "Notice of Dissatisfaction" means the notice given by either Party to the other under Sub-Clause 20.3 indicating its dissatisfaction and intention to commence arbitration.
- "Special Conditions of Contract" means the pages completed by the Procuring Entity entitled Special Conditions of Contract which constitute Part A of the Special Conditions.
- "Party" means the Procuring Entity or the Contractor, as the context requires.
- "Payment Certificate" means a payment certificate issued under Clause 14 [Contract Price and Payment].
- "Performance Certificate" means the certificate issued under Sub-Clause 11.9 [Performance Certificate].
- "Performance Security" means the security (or securities, if any) under Sub-Clause 4.2 [Performance Security].
- "Permanent Works" means the permanent works to be executed by the Contractor under the Contract.
- **"Plant"** means the apparatus, machinery and other equipment intended to form or forming part of the Permanent Works, including vehicles purchased for the Procuring Entity and relating to the construction or operation of the Works.
- "Procuring Entity's Equipment" means the apparatus, machinery and vehicles (if any) made available by the

Procuring Entity for the use of the Contract or in the execution of the Works, as stated in the Specification; but does not include Plant which has not been taken over by the Procuring Entity.

- "Procuring Entity's Personnel" means the Engineer, the Engineer, the assistants and all other staff, labor and other employees of the Architect and of the Procuring Entity; and any other personnel notified to the Contractor, by the Procuring Entity or the Engineer, as Procuring Entity's Personnel.
- "Procuring Entity" means the Entity named in the Special Conditions of Contract.
- **"Engineer"** is the person named in the Appendix to Conditions of Contract (or any other competent person appointed by the Procuring Entity and notified to the Contractor, to act in replacement of the Engineer) who is responsible for supervising the execution of the Works and administering the Contract and shall be an "Architect" or a "Quantity Surveyor" registered under the Architects and Quantity Surveyors Act Cap 525 or an "Engineer" registered under Engineers Registration Act Cap 530.
- **"Engineer"** means the person appointed by the Procuring Entity to act as the Architect for the purposes of the Contract and named in the Special Conditions of Contract, or other person appointed from time to time by the Procuring Entity and notified to the Contractor
- **"Provisional Sum"** means a sum (if any) which is specified in the Contract as a provisional sum, for the execution of any part of the Works or for the supply of Plant, Materials or services under Sub-Clause 13.5 [Provisional Sums].
- "Retention Money" means the accumulated retention moneys which the Procuring Entity retains under Sub-Clause 14.3 [Application for Interim Payment Certificates] and pays under Sub-Clause 14.9 [Payment of Retention Money].
- "Schedules" means the document(s) entitled schedules, completed by the Contractor and submitted with the Form of Tender, as included in the Contract.
- "Section" means a part of the Works specified in the Special Conditions of Contract as a Section (if any)
- "Site Investigation Reports" are those reports that may be included in the tendering documents which a ref actual and interpretative about the surface and sub-surface condition sat the Site.
- "Site" means the places where the Permanent Works are to be executed, including storage and working areas, and to which Plant and Materials are to be delivered, and any other places as may be specified in the Contract as forming part of the Site.
- "Specification" means the document entitled specification, as included in the Contract, and any additions and modifications to the specification in accordance with the Contract. Such document specifies the Works.
- "Start Date" or "Commencement Date" is the latest date when the Contractor shall commence execution of the Works. It does not necessarily coincide with the Site possession date(s).
- "Statement" means a statement submitted by the Contractor as part of an application, under Clause 14 [Contract Price and Payment], for a payment certificate.
- "Subcontractor" means any person named in the Contract as a subcontractor, or any person appointed as a subcontractor, for a part of the Works.
- "Taking-Over Certificate" means a certificate issued under Clause 10 [Procuring Entity's Taking Over].
- "Temporary Works" means all temporary works of every kind (other than Contractor's Equipment) required on Site for the execution and completion of the Permanent Works and the remedying of any defects.
- "Temporary works" means works designed, constructed, installed, and removed by the Contractor which are needed for construction or installation of the Works.
- **"Tender"** means the Form of Tender and all other documents which the Contractor submitted with the Form of Tender, as included in the Contract.
- "Tests after Completion" means the tests (if any) which are specified in the Contract and which are carried out in

accordance with the Specification after the Works or a Section (as the case may be) are taken over by the Procuring Entity.

- "Testson Completion" means the tests which are specified in the Contractor agreed by both Parties or instructed as a Variation, and which are carried out under Clause 9 [Tests on Completion] before the Works or a Section (as the case may be) are taken over by the Procuring Entity.
- "Time for Completion" means the time for completing the Works or a Section (as the case may be) as stated in the Special Conditions of Contract (with any extension calculated from the Commencement Date.
- "Unforeseeable" means not reasonably foreseeable by an experienced contractor by the Base Date.
- "Variation" means any change to the Works, which is instructed or approved as a variation under Clause 13 [Variations and Adjustments].
- "Works" means the items the Procuring Entity requires the Contractor to undertake as defined in the Appendix to Conditions of Contract. "Works" may also mean the Permanent Works and the Temporary Works, or either of them as appropriate.

1.2 Interpretation

In the Contract, except where the context requires otherwise:

- a) Words indicating one gender include all genders;
- b) words indicating the singular also include the plural and words indicating the plural also include the singular;
- c) provisions including the word "agree", "agreed" or "agreement" require the agreement to be recorded in writing;
- d) "written" or "in writing" means hand-written, type-written, printed or electronically made, and resulting in a permanent record; and

The marginal words and other headings shall not be taken into consideration in the interpretation of these Conditions.

1.3 Communications

- 1.3.1 Wherever these Conditions provide for the giving or issuing of approvals, certificates, consents, determinations, notices, requests and discharges, these communications shall be:
 - a) In writing and delivered by hand (against receipt), sent by mail or courier, or transmitted using any of the agreed systems of electronic transmission as stated in the Special Conditions of Contract; and
 - b) delivered, sentor transmitted to the addressf or the recipient's communications as stated in the Special Conditions of Contract. However:
 - i) if the recipient gives notice of another address, communications shall thereafter be delivered accordingly; and
 - ii) if the recipient has not stated otherwise when requesting an approval or consent, it may be sent to the addressfromwhichtherequestwasissued.
- 1.32 Approvals, certificates, consents and determinations shall not be unreasonably withheld or delayed. When a certificate is issued to a Party, the certifier shall send a copy to the other Party. When a notice is issued to a Party, by the other Party or the Engineer, a copy shall be sent to the Architect or the other Party, as the case may be.

1.4 Law and Language

- **1.4.1** The Contract shall be governed by the laws of **Kenya**.
- **1.4.2** The ruling language of the Contract shall be **English.**

1.5 Priority of Documents

The documents forming the Contract are to be taken as mutually explanatory of one another. For the purposes of interpretation, the priority of the documents shall be in accordance with the following sequence:

- a) The Contract Agreement,
- b) The Letter of Acceptance,
- c) The Special Conditions Part A,
- d) the Special Conditions Part B
- e) the General Conditions of Contract
- f) the Form of Tender,
- g) the Specifications and Bills of Quantities
- h) the Drawings, and
- i) the Schedules and any other documents forming part of the Contract.

If an ambiguity or discrepancy is found in the documents, the Architect shall issue any necessary clarification or instruction.

1.6 Contract Agreement

The Parties shall enter into a Contract Agreement within 14 days after the Contractor receives the Contract Agreement, unless the Special Conditions establish otherwise. The Contract Agreement shall be based upon the formannexed to the Special Conditions. The costs of stamp duties and similar charges (if any) imposed by law in connection with entry into the Contract Agreement shall be borne by the Procuring Entity.

1.7 Assignment

The Contractor shall not assign the whole or any part of the Contract or any benefit or interest in or under the Contract. However, the contractor:

- a) May as sign the whole or any part with the prior consent of the Procuring Entity, and
- b) may, as security in favor of a bank or financial institution, assign its right to moneys due, or to become due, under the Contract.

1.8 Care and Supply of Documents

- 1.8.1 The Specifications and Drawings shall be in the custody and care of the Procuring Entity. Unless otherwise stated in the Contract, two copies of the Contract and of each subsequent Drawings and Bills of Quantities shall be supplied to the Contractor, who may make or request further copies at the cost of the Contractor.
- 1.8.2 Each of the Contractor's Documents shall be in the custody and care of the Contractor, unless and until taken over bythe Procuring Entity. Unless otherwise stated in the Contract, the Contractor shall supply to the Architect two copies of each of the Contractor's Documents.
- 1.83 The Contractor shall keep, on the Site, a copy of the Contract, publications named in the Specification, the Contractor's Documents (if any), the Drawings and Variations and other communications given under the Contract. The Procuring Entity's Personnel shall have the right of access to all these documents at all reasonable times.
- 1.84 If a Party becomes aware of an error or defect in a document which was prepared for use in executing the Works, the Party shall promptly give notice to the other Party of such error or defect.

1.9 Timely provision of Drawings or Instructions

- 1.9.1 The Contractor shall give notice to the Architect whenever the Works are likely to be delayed or disrupted if any necessary drawing or instruction is not issued to the Contractor within a particular time, which shall be reasonable. The notice shall include details of the necessary drawing or instruction, details of why and by when it should be issued, and the nature and amount of the delay or disruption likely to be suffered if it is late.
- 1.92 If the Contractor suffers delay and/or incurs Cost as a result of a failure of the Architect to issue the notified drawing or instruction within a time which is reasonable and is specified in the notice with supporting details, the Contractor shall give a further notice to the Architect and shall be entitled subject to Sub-Clause 20.1 [Contractor's Claims] to:
 - a) an extension of time for any such delay, if completion is or will be delayed, under Sub-Clause 8.4 [Extension of Time for Completion], and

- b) payment of any other associated costs accrued, which shall be included in the Contract Price.
- 1.93 After receiving this further notice, the Architect shall proceed in accordance with Sub-Clause 3.5 [Determinations] to agree or determine these matters.
- 194 However, if and to the extent that the Architect failure was caused by any error or delay by the Contractor, including an error in, or delay in the submission of, any of the Contractor's Documents, the Contractor shall not be entitled to such extension of time, or costs accrued.

1.10 Procuring Entity's Use of Contractor's Documents

- 1.10.1 Asagreed between the Parties, the Contractor shall retain the copyright and other intellectual property rights in the Contractor's Documents and other design documents made by (or on behalf of) the Contractor.
- 1.10.2 The Contractor shall be deemed (by signing the Contract) to give to the Procuring Entity a non-terminable transferable non-exclusive royalty-free license to copy, use and communicate the Contractor's Documents, including making and using modifications of them. This license shall:
 - a) apply throughout the actual or intended working life (whichever is longer) of the relevant parts of the Works,
 - b) entitle any person in proper possession of the relevant part of the Works to copy, use and communicate the Contractor's Documents for the purposes of completing, operating, maintaining, altering, adjusting, repairing and demolishing the Works, and
 - c) in the case of Contractor's Documents which are in the form of computer programs and other software, permit their use on any computer on the Site and other places as envisaged by the Contract, including replacements of any computers supplied by the Contractor.
- 1.10.3 The Contractor's Documents and other design documents made by (or on behalf of) the Contractor shall not, without the Contractor's consent, be used, copied or communicated to a third party by (or on behalf of) the Procuring Entity or purposes other than those permitted under Sub-Clause 1.10.2.

1.11 Contractor's Use of Procuring Entity's Documents

As agreed between the Parties, the Procuring Entity shall retain the copyright and other intellectual property rights in the Specification, the Drawings and other documents made by (or on behalf of) the Procuring Entity. The Contractor may, at his cost, copy, use, and obtain communication of these documents for the purposes of the Contract. They shall not, without the Procuring Entity's consent, be copied, used or communicated to a third party by the Contractor, except as necessary for the purposes of the Contract.

1.12 Confidential Details

- 1.12.1 The Contractor's and the Procuring Entity's Personnel shall ensure confidentiality at all times. The confidentiality shall survive termination or completion of the contract. They shall disclose all such confidential and other information as may be reasonably required in order to verify compliance with the Contract and allow its proper implementation.
- 1.122 The Contractor's and the Procuring Entity's Personnel shall also treat the details of the Contract as private and confidential, except to the extent necessary to carry out their respective obligations under the Contract or to comply with applicable Laws. Each of them shall not publish or disclose any particulars of the Works prepared by the other Party without the previous agreement of the other Party. However, the Contractor shall be permitted to disclose any publicly available information, or information otherwise required to establish his qualifications to compete for other projects.

1.13 Compliance with Laws

The Contractor shall, in performing the Contract, comply with applicable Laws. Unless otherwise stated in the Special Conditions of Contract:

a) The Procuring Entity shall have obtained (or shall obtain) the planning, zoning, building permitor similar permission for the Permanent Works, and any other permissions described in the Specifications as having been (or to be) obtained by the Procuring Entity; and the Procuring Entity shall indemnify and hold the Contractor harmless against and from the consequences of any failure to do so; and

b) the Contractor shall give all notices, pay all taxes, duties and fees, and obtain all permits, licenses and approvals, as required by the Laws in relation to the execution and completion of the Works and the remedying of any defects; and the Contractor shall indemnify and hold the Procuring Entity harmless against and from the consequences of any failure to do so, unless the Contractor is impeded to accomplish these actions and shows evidence of its diligence.

1.14 Joint and Several Liability

If the Contractor constitutes (under applicable Laws) a joint venture, consortium or other unincorporated grouping of two or more persons:

- a) These persons shall be deemed to be jointly and severally liable to the Procuring Entity for the performance of the Contract;
- b) these persons shall notify the Procuring Entity of their leader who shall have authority to bind the Contractor and each of these persons; and
- c) the Contractor shall not alter its composition or legal status without the prior consent of the Procuring Entity.

1.15 Inspections and Audit by the Procuring Entity

Pursuant to paragraph 2.2(e). of Appendix B to the General Conditions, the Contractor shall permit and shall cause its subcontractors and sub-consultants to permit, the Public Procurement Regulatory Authority, Procuring Entity and/or persons appointed or designated by the Government of Kenya to inspect the Site and/or the accounts and records relating to the procurement process, selection and/or contract execution, and to have such accounts and records audited by auditors appointed by the Procuring Entity if requested by the Procuring Entity. The Contractor's and its Subcontractors' and sub-consultants' attention is drawn to Sub-Clause 15.6 (Fraud and Corruption) which provides, inter alia, that acts intended to materially impede the exercise of the Procuring Entity's inspection and audit rights constitute a prohibited practice subject to contract termination (as well as to a determination of in eligibility pursuant to the Procuring Entity's prevailing sanctions procedures).

2 THE PROCURING ENTITY

21 Right of Access to the Site

- 21.1 The Procuring Entity shall give the Contractor right of access to, and possession of, all parts of the Site within thetime (or times) stated in the **Special Conditions of Contract.** The right and possession may not be exclusive to the Contractor. If, under the Contract, the Procuring Entity is required to give (to the Contractor) possession of any foundation, structure, plant or means of access, the Procuring Entity shall do so in the time and manner stated in the Specification. However, the Procuring Entity may withhold any such right or possession until the Performance Security has been received.
- If no such time is stated in the Special Conditions of Contract, the Procuring Entity shall give the Contractor right of access to, and possession of, the Site within such times as required to enable the Contractor to proceed without disruption in accordance with the programme submitted under Sub-Clause 8.3 [Programme].
- 213 If the Contractor suffers delay and/or incurs Cost as a result of a failure by the Procuring Entity to give any such right or possession within such time, the Contractor shall give notice to the Architect and shall be entitled subject to Sub-Clause 20.1 [Contractor's Claims] to:
 - a) an extension of time for any such delay, if completion is or will be delayed, under Sub-Clause 8.4 [Extension of Time for Completion], and
 - b) payment of any such Cost-plus profit, which shall be included in the Contract Price.
- After receiving this notice, the Architect shall proceed in accordance with Sub-Clause 3.5 [Determinations] to agree or determine these matters.
- 215 However, if and to the extent that the Procuring Entity's failure was caused by any error or delay by the Contractor, including an error in, or delay in the submission of, any of the Contractor's Documents, the Contractor shall not be entitled to such extension of time, Cost or profit.

22 Permits, Licenses or Approvals

- The Procuring Entity shall provide, at the request of the Contractor, such reasonable assistance as to allow the Contractor to obtain properly:
 - a) Copies of the Laws of Kenya which are relevant to the Contract but are not readily available, and
 - b) any permits, licenses or approvals required by the Laws of Kenya:
 - i) which the Contractor is required to obtain under Sub-Clause 1.13 [Compliance with Laws],
 - ii) for the delivery of Goods, including clearance through customs, and
 - iii) for the export of Contractor's Equipment when it is removed from the Site.

23 Procuring Entity's Personnel

The Procuring Entity shall be responsible for ensuring that the Procuring Entity's Personnel and the Procuring Entity's other contractor son the Site:

- a) co-operate with the Contractor's efforts under Sub-Clause 4.6 [Co-operation], and
- b) take action ssimilar to those which the Contractor is required to take under sub-paragraphs (a), (b) and (c) of Sub-Clause 4.8 [Safety Procedures] and under Sub-Clause 4.18 [Protection of the Environment].

24 Procuring Entity's Financial Arrangements

The Procuring Entity shall make and maintain all necessary financial arrangements which will enable the Procuring Entity to pay the Contract Price punctually (as estimated at that time) in accordance with Clause14 [Contract Price and Payment].

3 THE ENGINEER

3.1 Architect Duties and Authority

- 31.1 The Procuring Entity shall appoint the Architect who shall carry out the duties as signed to him in the Contract.

 The Architect staff shall include suitably qualified Assistants and other professionals who are competent to carry out these duties. The Architect Name and Address shall be provided in the **Special Conditions of Contract.**
- 3.12 The Architect shall have no authority to amend the Contract.
- 3.13 The Architect May exercise the authority attributable to the Architect as specified in or necessarily to be implied from the Contract. If the Architectis required to obtain the approval of the Procuring Entity before exercising a specified authority, the requirements shall be as stated in the Special Conditions of Contract. The Procuring Entity shall promptly inform the Contractor of any change to the authority attributed to the Engineer.
- 3.1.4 However, whenever the Architect exercises a specified authority for which the Procuring Entity's approvalis required, then (for the purposes of the Contract) the contractor shall require the Architect toprovideevidence of such approval before complying with the instruction.
- 3.15 Except as otherwise stated in these Conditions:
 - a) Whenever carrying out duties or exercising authority, specified in or implied by the Contract, the Architect shallbedeemedtoactfortheProcuring Entity;
 - b) the Architect has no authority to relieve either Party of any duties, obligations or responsibilities under the Contract;
 - any approval, check, certificate, consent, examination, inspection, instruction, notice, proposal, request, test, or similar act by the Architect (including absence of disapproval) shall not relieve the Contractor from any responsibility he has under the Contract, including responsibility for errors, omissions, discrepancies and non-compliances; and
 - d) anyact by the Architect in response to a Contractor's request shall be notified in writing to the Contractor within 14 days of receipt.

3.1.6 The following provisions shall apply:

The Architect shall obtain the specific approval of the Procuring Entity before taking action under thefollowing Sub-Clauses of these Conditions:

- a) Sub-Clause 4.12: agreeing or determining an extension of time and/or additional cost.
- b) Sub-Clause 13.1: instructing a Variation, except;
 - i) In an emergency situation as determined by the Engineer, or
 - ii) If such a Variation would increase the Accepted Contract Amount by less than the percentage specified in the **Special Conditions of Contract.**
- c) Sub-Clause 13.3: Approving a proposal for Variation submitted by the Contractor in accordance with Sub Clause 13.1 or 13.2.
- d) Sub-Clause 13.4: Specifying the amount payable in each of the applicable three currencies.
- 3.1.7 Not withstanding the obligation, as set out above, to obtain approval, if, in the opinion of the Engineer, an emergency occurs affecting the safety of life or of the Works or of adjoining property, he may, without relieving the Contractor of any of his duties and responsibility under the Contract, instruct the Contractor to execute all such work or to do all such things as may, in the opinion of the Engineer, be necessary to abate or reduce the risk. The Contractor shall forth with comply, despite the absence of approval of the Procuring Entity, with any such instruction of the Engineer. The Architect shall determine an addition to the Contract Price, in respect of such instruction, in accordance with Clause 13 and shall notify the Contractor accordingly, with a copy to the Procuring Entity.

32 Delegation by the Engineer

- 32.1 The Architect may from time to time assign duties and delegate authority to assistants and may also revoke such assignment or delegation. These assistants may include a resident Engineer, and/or independent inspectors appointed to inspect and/ or test items of Plant and/or Materials. The assignment, delegation or revocation shall be in writing and shall not take effect until copies have been received by both Parties. However, unless otherwise agreed by both Parties, the Architect shall not delegate the authority to determine any matter in accordance with Sub-Clause 3.5 [Determinations].
- Each assistant, to whom duties have been assigned or authority has been delegated, shall only be authorized to issue instructions to the Contractor to the extent defined by the delegation. Any approval, check, certificate, consent, examination, inspection, instruction, notice, proposal, request, test, or similar act by an assistant, in accordance with the delegation, shall have the same effect as though the act had been an act of the Engineer. However:
 - a) Any failure to disapprove any work, Plant or Materials shall not constitute approval, and shall therefore not prejudice the right of the Architect to reject the work, Plant or Materials;
 - b) If the Contractor questions any determination or instruction of an assistant, the Contractor may refer the matter to the Engineer, who shall promptly confirm, reverse or vary the determination or instruction.

33 Instructions of the Engineer

- 33.1 The Architect may issue to the Contractor (at anytime) instructions and additional or modified Drawings which may benecessary for the execution of the Works and the remedying of any defects, all in accordance with the Contract. The Contractor shall only take instructions from the Engineer, or from an assistant to whom the appropriate authority has been delegated under Clause 3.2.1.
- The Contractor shall comply with the instructions given by the Architect or delegated assistant, on any matter related to the Contract. Whenever practicable, their instructions shall be given in writing. If the Architec tor a delegated assistant:
 - a) Gives an oral instruction,
 - b) receives a written confirmation of the instruction, from (or on behalf of) the Contractor, within two working days after giving the instruction, and

c) does not reply by issuing a written rejection and/or instruction within two working days after receiving the confirmation,

Then the confirmation shall constitute the written instruction of the Architect or delegated assistant (as the case may be).

3.4 Replacement of the Engineer

If the Procuring Entity intends to replace the Engineer, the Procuring Entity shall, in not less than 21 days before the intended ateo freplacement, give notice to the Contractor of the name, address and relevant experience of the intended person to replace the Engineer.

35 Determinations

- 35.1 Whenever these Conditions provide that the Architect shall proceed in accordance with this Sub-Clause 3.5 to agreeor determine any matter, the Architect shall consult with each Party in an endeavor to reach agreement. If agreement is not achieved, the Architect shall make a fair determination in accordance with the Contract, taking due regard of all relevant circumstances.
- 3.5.1 The Architect shall give notice to both Parties of each agree mentor determination, with supporting particulars, within 30 days from the receipt of the corresponding claim or request except when otherwise specified. Each Party shall give effect to each agreement or determination unless and until revised under Clause 20 [Claims, Disputes and Arbitration].

4. THE CONTRACTOR

4.1 Contractor's General Obligations

- 4.1.1 The Contractor shall design (to the extent specified in the Contract), execute and complete the Works in accordance with the Contract and with the Architect instructions, ands hall remedy any defects in the Works.
- 4.12 The Contractor shall provide the Plant and Contractor's Documents specified in the Contract, and all Contractor's Personnel, Goods, consumables and other things and services, whether of a temporary or permanent nature, required in and for this design, execution, completion and remedying of defects.
- 4.13 All equipment, material, and services to be incorporated in or required for the Works shall have their origin in any eligible source country.
- 4.14 The Contractor shall be responsible for the adequacy, stability and safety of all Site operations and of all methods of construction. Except to the extent specified in the Contract, the Contractor (i) shall be responsible for all Contractor's Documents, Temporary Works, and such design of each item of Plant and Materials as is required for the item to be in accordance with the Contract, and (ii) shall not otherwise be responsible for the designor specification of the Permanent Works.
- 4.15 The Contractor shall, whenever required by the Engineer, submit details of the arrangements and methods which the Contractor proposes to adopt for the execution of the Works. No significant alteration to these arrangements and methods shall be made without this having previously been notified to the Engineer.
- 4.1.6 If the Contract specifies that the Contractor shall design any part of the Permanent Works, then unless otherwise stated in the Special Conditions:
 - a) The Contractor shall submit to the Architect the Contractor's Documents for this part in accordance with the procedures specified in the Contract;
 - b) these Contractor's Documents shall be in accordance with the Specification and Drawings, shall be written in the language for communications defined in Sub-Clause 1.4 [Law and Language], and shall include additional information required by the Architect to add to the Drawings for co-ordination of each Party's designs;
 - c) the Contractor shall be responsible for this part and it shall, when the Works are completed, befit for such purposes for which the part is intended as are specified in the Contract; and
 - d) prior to the commencement of the Tests on Completion, the Contractor shall submit to the Architectthe "as-built" documents and, if applicable, operation and maintenance manuals in accordance with the Specification and in sufficient detail for the Procuring Entity to operate, maintain, dismantle, reassemble, adjust and repair this part of the Works. Such part shall not be considered to be completed for the purposes of taking-over under Sub-Clause 10.1 [Taking Over of the Works and Sections] until these documents and manuals have been submitted to the Engineer.

4.2 Performance Security

- 42.1 The Contractor shall obtain (at his cost) a Performance Security for proper performance, in the amount stated in the **Special Conditions of Contract** and denominated in the currency (ies) of the Contract or in a freely convertible currency acceptable to the Procuring Entity. If an amount is not stated in the Special Conditions of Contract, this Sub-Clause shall not apply.
- The Contractor shall deliver the Performance Security to the Procuring Entity within 30 days after receiving the Notification of Award and shall send a copy to the Engineer. The Performance Security shall be issued by a reputable bank selected by the Contractor and shall be in the form annexed to the Special Conditions, as stipulated by the Procuring Entity in the Special Conditions of Contract, or in another form approved by the Procuring Entity.
- The Contractor shall ensure that the Performance Security is valid and enforceable until the Contractor has executed and completed the Works and remedied any defects. If the terms of the Performance Security specify its expiry date, and the Contractor has not become entitled to receive the Performance Certificate by the date 30 days prior to the expiry date, the Contractor shall extend the validity of the Performance Security until the Works have been completed and any defects have been remedied.
- The Procuring Entity shall not make a claim under the Performance Security, except for amounts to which the Procuring Entity is entitled under the Contract.
- The Procuring Entity shall indemnify and hold the Contractor harmless against and from all damages, losses and expenses (including legal fees and expenses) resulting from a claim under the Performance Security to the extent to which the Procuring Entity was not entitled to make the claim.
- The Procuring Entity shall return the Performance Security to the Contractor within 14 days after receiving a copyof the Taking-Over Certificate.
- Without limitation to the provisions of the rest of this Sub-Clause, whenever the Architect determines an addition or a reduction to the Contract Price as a result of a change in cost and/or legislation, or as a result of a Variation, amounting to more than 25 percent of the portion of the Contract Price payable in a specific currency, the Contractor shall at the Architect request promptly increase, or may decrease, as the case may be, the value of the Performance Security in that currency by an equal percentage.

43 Contractor's Representative

- 43.1 The Contractor shall appoint the Contractor's Representative and shall give him all authority necessary to act on the Contractor's behalf under the Contract. The Contractor's Representative's Name and Address shall be provided in the **Special Conditions of Contract.**
- Unless the Contractor's Representative **is named in the Contract**, the Contractor shall, prior to the Commencement Date, submit to the Architect for consent the name and particulars of the person the Contractor proposes to appoint as Contractor's Representative. If consent is with held or subsequently revoked in terms of Sub-Clause 6.9 [Contractor's Personnel], or if the appointed person fails to act as Contractor's Representative, the Contractor shall similarly submit the name and particulars of an other suitable person for such appointment.
- The Contractor shall not, without the prior consent of the Engineer, revoke the appointment of the Contractor's Representative or appoint are placement.
- 4.3.4 The whole time of the Contractor's Representative shall be given to directing the Contractor's performance of the Contract. If the Contractor's Representative is to be temporarily absent from the Site during the execution of the Works, a suitable replacement person shall be appointed, subject to the Architect prior consent, and the Architect shall be notified accordingly.
- The Contractor's Representative shall, on behalf of the Contractor, receive instructions under Sub-Clause 3.3 [Instructions of the Engineer].
- 43.6 The Contractor's Representative may delegate any powers, functions and authority to any competent person, and may at any time revoke the delegation. Any delegation or revocation shall not take effect until the Architect has received prior notice signed by the Contractor's Representative, naming the person and specifying the powers, functions and authority being delegated or revoked.
- 43.7 The Contractor's Representative shall be fluent in the language for communications defined in Sub-Clause 1.4

[Law and Language]. If the Contractor's Representative's delegates are not fluent in the said language, the Contractor shall make competent interpreter savailable during all working hours in a number deemed sufficient by the Engineer.

4.4 Sub-contractors

- 4.4.1 The Contractor shall not subcontract the whole of the Works. The contractor may however subcontract the works as provided in Clause 34.2.
- The Contractor shall be responsible for the acts or defaults of any Subcontractor, his agents or employees, as if theyweret heacts or defaults of the Contractor. Unless otherwise stated in the Special Conditions:
 - a) The Contractor shall not be required to obtain consent to suppliers solely of Materials, or to a subcontract for which the Subcontractor is named in the Contract;
 - b) The prior consent of the Procuring Entity shall be obtained to other proposed Subcontractors;
 - c) the Contractor shall give the Procuring Entity not less than 14 days' notice of the intended date of the commencement of each Subcontractor's work, and of the commencement of such work on the Site;
 - d) each subcontract shall include provisions which would entitle the Procuring Entity to require the subcontract to be assigned to the Procuring Entity under Sub-Clause 4.5 [Assignment of Benefit of Subcontract] (if or when applicable) or in the event of termination under Sub-Clause 15.2 [Termination by Procuring Entity].
- The Contractor shall ensure that the requirements imposed on the Contractor by Sub-Clause 1.12 [Confidential Details] apply equally to each Subcontractor.
- 4.4.4 Wher epracticable, the Contractor shall give fair and reasonable opportunity for contractors from Kenya to be appointed as Subcontractors.

45 Assignment of Benefit of Subcontract

If a Subcontractor's obligations extend beyond the expiry date of the relevant Defects Notification Period and the Engineer, prior to this date, instructs the Contractor to assign the benefit of such obligations to the Procuring Entity, then the Contractor shall do so. Unless otherwise stated in the assignment, the Contractor shall have no liability to the Procuring Entity for the work carried out by the Subcontractor after the assignment takes effect.

4.6 Co-operation

- 4.6.1 The Contractor shall, as specified in the Contract or as instructed by the Engineer, allow appropriate opportunities for carrying out work to:
 - a) The Procuring Entity's Personnel,
 - b) Any other contractors employed by the Procuring Entity, and
 - c) The personnel of any legally constituted public authorities, who may be employed in the execution on or near the Site of any work not included in the Contract.
- Any such instruction shall constitute a Variation if and to the extent that it cause sthe Contractor to suffer delays and/ortoincur Unforeseeable Cost. Services for these personnel and other contractors may include the use of Contractor's Equipment, Temporary Works or access arrangements which are the responsibility of the Contractor.
- 463 If, under the Contract, the Procuring Entity is required to give to the Contractor possession of any foundation, structure, plant or means of access in accordance with Contractor's Documents, the Contractor shall submit such documents to the Architect in the time and manner stated in the Specification.

4.7 Setting Out of the Works

- 4.7.1 The Contractor shall set out the Works in relation to original points, lines and levels of reference specified in the Contractor notified by the Engineer. The Contractor shall be responsible for the correct positioning of all parts of the Works, and shall rectify any error in the positions, levels, dimensions or alignment of the Works.
- 4.72 The Procuring Entity shall be responsible for any errors in these specified or notified items of reference, but the Contractor shall use reasonable efforts to verify their accuracy before they are used.

- 4.73 If the Contractor suffers delay and/or incurs Cost from executing work which was necessitated by an errorin these items of reference, and an experienced contractor could not reasonably have discovered such error and avoided this delay and/ or Cost, the Contractor shall give notice to the Architect and shall be entitled subject to Sub-Clause 20.1 [Contractor's Claims] to:
 - a) an extension of time for any such delay, if completion is or will be delayed, under Sub-Clause 8.4 [Extension of Time for Completion], and
 - b) payment of any such costs accrued, which shall be included in the Contract Price.
- 4.7.4 After receiving this notice, the Architect shall proceed in accordance with Sub-Clause 3.5 [Determinations] to agree or determine (i) whether and (if so) to what extent the error could not reasonably have been discovered, and (ii) the matters described in sub-paragraphs (a) and (b) above related to thise.

48 Safety Procedures

The Contractor shall:

- a) Comply with all applicable safety regulations,
- b) Takec are for the safety of all persons entitled to be on the Site,
- c) Use reasonable efforts to keep the Site and Works clear of unnecessary obstruction so as to avoid danger to these persons,
- d) provide fencing, lighting, guarding and watching of the Works until completion and taking over under Clause 10 [Procuring Entity's Taking Over], and
- e) provide any Temporary Works (including roadways, footways, guards and fences) which may be necessary, because of the execution of the Works, for the use and protection of the public and of owners and occupiers of adjacent land.

49 Quality Assurance

- 49.1 The Contractor shall institute a quality assurance system to demonstrate compliance with the requirements of the Contract. The system shall be in accordance with the details stated in the Contract. The Architect shall be entitled audit any aspect of the system.
- Details of all procedures and compliance documents shall be submitted to the Architectf or information before each design and execution stage is commenced. When any document of a technical nature is issued to the Engineer, evidence of the prior approval by the Contractor itself shall be apparent on the document itself.

Compliance with the quality assurance system shall not relieve the Contractor of any of his duties, obligations or responsibilities under the Contract.

4.10 Site Data

- 4.10.1 The Procuring Entity shall have made available to the Contractor for his information, prior to the Base Date, all relevant data in the Procuring Entity's possession on sub-surface and hydrological conditions at the Site, including environmental aspects. The Procuring Entity shall similarly make available to the Contractor all such data which come into the Procuring Entity's possession after the Base Date. The Contractor shall be responsible for interpreting all such data.
- 4.102 To the extent which was practicable (taking account of cost and time), the Contractor shall be deemed to have obtained all necessary information as to risks, contingencies and other circumstances which may influence or affect the Tender or Works. To the same extent, the Contractor shall be deemed to have inspected and examined the Site, its surroundings, the above data and other available information, and to have been satisfied before submitting the Tender as to all relevant matters, including (without limitation):
 - a) The form and nature of the Site, including sub-surface conditions,
 - b) the hydrological and climatic conditions,
 - c) the extent and nature of the work and Goods necessary for the execution and completion of the Works and the remedying of any defects,
 - d) the Laws, procedures and labour practices of Kenya, and
 - e) the Contractor's requirements for access, accommodation, facilities, personnel, power, transport, water and other services.

4.11 Sufficiency of the Accepted Contract Amount

- 4.11.1 TheContractor shall be deemed to:
 - a) Have satisfied itself as to the correctness and sufficiency of the Accepted Contract Amount, and
 - b) have based the Accepted Contract Amount on the data, interpretations, necessary information, inspections, examinations and satisfaction as to all relevant matters referred to in Sub-Clause 4.10 [Site Data].
- 4.112 Unless otherwise stated in the Contract, the Accepted Contract Amount covers all the Contractor's obligations under the Contract (including those under Provisional Sums, if any) and all things necessary for the proper execution and completion of the Works and the remedying of any defects.

4.12 Unforeseeable Physical Conditions

- 4.12.1 In this Sub-Clause, "physical conditions" means natural physical conditions and man-made and other physical obstructions and pollutants, which the Contractor encounters at the Site when executing the Works, including sub-surface and hydrological conditions but excluding climatic conditions.
- 4.122 If the Contractor encounters adverse physical conditions which he considers to have been Unforeseeable, the Contractor shall give notice to the Architect as soon as practicable.
- 4.123 This notice shall describe the physical conditions, so that they can be inspected by the Architect and shall set out the reasons why the Contractor considers them to be Unforeseeable. The Contractor shall continue executing the Works, using such proper and reasonable measures as are appropriate for the physical conditions, and shall comply with any instructions which the Architect may give. If an instruction constitutes a Variation, Clause 13 [Variations and Adjustments] shall apply.
- 4.12.4 If and to the extent that the Contractor encounters physical conditions which are Unforeseeable, gives such a notice, and suffers delay and/or incurs Cost due to these conditions, the Contractor shall be entitled subject to notice under Sub-Clause 20.1 [Contractor's Claims] to:
 - a) an extension of time for any such delay, if completion is or will be delayed, under Sub-Clause 8.4 [Extension of Time for Completion], and
 - b) payment of any such Cost, which shall be included in the Contract Price.
- 4.125 Upon receiving such notice and inspecting and/or investigating these physical conditions, the Architect shall proceed in accordance with Sub-Clause 3.5 [Determinations] to agree or determine (i) whether and (if so) to what extent these physical conditions were Unforeseeable, and (ii) the matters described in sub-paragraphs (a) and (b) above related to this extent.
- 4.126 However, before additional Cost is finally agreed or determined under sub-paragraph (ii), the Architect may also review whether other physical conditions in similar parts of the Works (if any) were more favorable than could reasonably have been foreseen when the Contractor submitted the Tender. If and to the extent that these more favorable conditions were encountered, the Architect may proceed in accordance with Sub-Clause 3.5 [Determinations] to agree or determine the reductions in Cost which were due to these conditions, which may be included (as deductions) in the Contract Price and Payment Certificates. However, the net effect of all adjustments under sub-paragraph (b) and all these reductions, for all the physical conditions encountered in similar parts of the Works, shall not result in a net reduction in the Contract Price.
- 4.12.7 The Architect shall take account of any evidence of the physical conditions foreseen by the Contractorwhen submitting the Tender, which shall be made available by the Contractor, but shall not be bound by the Contractor's interpretation of any such evidence.

4.13 Rights of Way and Facilities

Unless otherwise specified in the Contract the Procuring Entity shall provide effective access to and possession of the Site including special and/or temporary rights-of-way which are necessary for the Works. The Contractor shall obtain, at his risk and cost, any additional rights of way or facilities out side the Site

which he may require for the purposes of the Works.

4.14 Avoidance of Interference

- 4.14.1 The Contractor shall not interfere unnecessarily or improperly with:
 - a) The convenience of the public, or
 - b) The access to and use and occupation of all roads and foot paths, irrespective of whether they are public or in the possession of the Procuring Entity or of others.
- 4.14.2 The Contractor shall indemnify and hold the Procuring Entity harmless against and from all damages, losses and expenses (including legal fees and expenses) resulting from any such unnecessary or improper interference.

4.15 Access Route

- 4.15.1 The Contractor shall be deemed to have been satisfied as to the suitability and availability of access routes to the Site at Base Date. The Contractor shall use reasonable efforts to prevent any road or bridge from being damaged by the Contractor's traffic or by the Contractor's Personnel. These efforts shall include the proper use of appropriate vehicles and routes.
- 4.152 Except as otherwise stated in these Conditions:
 - a) The Contractor shall (as be tween the Parties) be responsible for any maintenance which may be required for his use of access routes;
 - b) the Contractor shall provide all necessary signs or directions along access routes, and shall obtain any permission which may be required from the relevant authorities for his use of routes, signs and directions;
 - c) the Procuring Entity shall not be responsible for any claims which may arise from the use or otherwise of any access route;
 - d) the Procuring Entity does not guarantee the suitability or a vailability of particular access routes; and
 - e) Costs due to non-suitability or non-availability, for the use required by the Contractor, of access routes shall be borne by the Contractor.

4.16 Transport of Goods

Unless otherwise stated in the Special Conditions:

- a) the Contractor shall give the Architect not less than 21 days' notice of the date on which any Plant or a major item of other Goods will be delivered to the Site;
- b) the Contractor shall be responsible for packing, loading, transporting, receiving, unloading, storing and protecting all Goods and other things required for the Works; and
- c) the Contractor shall indemnify and hold the Procuring Entity harmless against and from all damages, losses and expenses (including legal fees and expenses) resulting from thetransport of Goods and shall negotiate and pay all claims arising from their transport.

4.17 Contractor's Equipment

The Contractor shall be responsible for all Contractor's Equipment. When brought on to the Site, Contractor's Equipment shall be deemed to be exclusively intended for the execution of the Works. The Contractor shall not remove from the Site any major items of Contractor's Equipment without the consent of the Engineer. However, consent shall not be required for vehicles transporting Goods or Contractor's Personnel off Site.

4.18 Protection of the Environment

- 4.18.1 The contractor shall comply with the applicable environmental laws, regulations and policies.
- 4.182 The Contractor shall take all reasonable steps to protect the environment (both on and off the Site) and to limit damage and nuisance to people and property resulting from pollution, noise and other results of his operations.
- 4.18.3 The Contractors hall ensure that emissions, surfaced is charges and effluent from the Contractor's activities shall not exceed the values stated in the Specification or prescribed by applicable Laws.

4.19 Electricity, Water and Gas

- 4.19.1 The Contractor shall, except as stated below, be responsible for the provision of all power, water and other services he may require for his construction activities and to the extent defined in the Specifications, for the tests.
- 4.192 The Contractor shall be entitled to use for the purposes of the Works such supplies of electricity, water, gas and other services as may be available on the Site and of which details and prices are given in the Specifications. The Contractor shall, at his risk and cost, provide any apparatus necessary for his use of these services and for measuring the quantities consumed.
- 4.193 The quantities consumed and the amounts due (at these prices) for such services shall be agreed or determined by the Architect in accordance with Sub-Clause 2.5 [Procuring Entity's Claims] and Sub-Clause 3.5 [Determinations]. The Contractor shall pay these amounts to the Procuring Entity.

4.20 Procuring Entity's Equipment and Free-Issue Materials

- 420.1 The Procuring Entity shall make the Procuring Entity's Equipment (if any) available for the use of the Contractor in the execution of the Works in accordance with the details, arrangements and prices stated in the Specification. Unless otherwise stated in the Specification:
 - a) The Procuring Entitys hall be responsible for the Procuring Entity's Equipment, except that
 - b) the Contractor shall be responsible for each item of Procuring Entity's Equipment whilst any of the Contractor's Personnel is operating it, driving it, directing it or in possession or control of it.
- 420.1 The appropriate quantities and the amounts due (at such stated prices) for the use of Procuring Entity's Equipment shall be agreed or determined by the Architect in accordance with Sub-Clause 2.5 [Procuring Entity's Claims] and Sub-Clause 3.5 [Determinations]. The Contractor shall pay these amounts to the Procuring Entity.
- 4202 The Procuring Entity shall supply, free of charge, the "free-issue materials" (if any) in accordance with the details stated in the Specification. The Procuring Entity shall, at his risk and cost, provide these materials at the time and place specified in the Contract. The Contractor shall then visually inspect them and shall promptly give notice to the Architect of any shortage, defect or default in these materials. Unless otherwise agreed by both Parties, the Procuring Entity shall immediately rectify the notified shortage, defector default.
- 4203 After this visual inspection, the free-issue materials shall come under the care, custody and control of the Contractor. The Contractor's obligations of inspection, care, custody and control shall not relieve the Procuring Entity of liability for any shortage, defect or default not apparent from a visual inspection.

4.21 Progress Reports

- 4.21.1 Unless otherwise stated in the Special Conditions, monthly progress reports shall be prepared by the Contractor and submitted to the Architect in six copies. The first report shall cover the period up to the end of the first calendar month following the Commencement Date. Reports shall be submitted monthly thereafter, each within 7 days after the last day of the period to which it relates.
- 4212 Reporting shall continue until the Contractor has completed all work which is known to be outstanding at the completion date stated in the Taking-Over Certificate for the Works. Each report shall include:
 - a) charts and detailed descriptions of progress, including each stage of design (if any), Contractor's Documents, procurement, manufacture, delivery to Site, construction, erection and testing; and including these stages for work by each nominated Subcontractor (as defined in Clause 5 [NominatedSubcontractors]),
 - b) photographs showing the status of manufacture and of progress on the Site;
 - c) for the manufacture of each main item of Plant and Materials, the name of the manufacturer, manufacture location, percentage progress, and the actual or expected dates of:
 - i) commencement of manufacture,
 - ii) Contractor's inspections,
 - iii) tests, and

- iv) shipment and arrival at the Site;
- d) the details described in Sub-Clause 6.10 [Records of Contractor's Personnel and Equipment];
- e) copies of quality assurance documents, test results and certificates of Materials;
- f) list of notices given under Sub-Clause 2.5 [Procuring Entity's Claims] and notices given under Sub-Clause 20.1 [Contractor's Claims];
- g) safety statistics, including details of any hazardous incidents and activities relating to environmental aspects and public relations; and
- h) comparison so factual and planned progress, with details of any events or circumstances which may jeopardize the completion in accordance with the Contract, and the measures being (or to be) adopted to overcome delays.

4.22 Security of the Site

Unless otherwise stated in the Special Conditions:

- a) The Contractor shall be responsible for keeping unauthorized persons off the Site, and
- b) authorized persons shall be limited to the Contractor's Personnel and the Procuring Entity's Personnel; and to any other personnel notified to the Contractor, by the Procuring Entity or the Engineer, as authorized personnel of the Procuring Entity's other contractors on the Site.

4.23 Contractor's Operations on Site

- 423.1 The Contractor shall confine his operations to the Site, and to any additional areas which may be obtained by the Contractor and agreed by the Architect as additional working areas. The Contractor shall take all necessary precautions to keep Contractor's Equipment and Contractor's Personnel within the Site and these additional areas, and to keep them off adjacentl and.
- 4232 During the execution of the Works, the Contractor shall keep the Site free from all unnecessary obstruction and shall store or dispose of any Contractor's Equipment or surplus materials. The Contractor shall clear away and remove from the Site any wreckage, rubbish and Temporary Works which are no longer required.
- 4233 Upon the issue of a Taking-Over Certificate, the Contractor shall clear away and remove, from that part of the Site and Works to which the Taking-Over Certificate refers, all Contractor's Equipment, surplus material, wreckage, rubbish and Temporary Works. The Contractor shall leave that part of the Site and the Works in a clean and safe condition. However, the Contractor may retain on Site, during the Defects Notification Period, such Goods as are required for the Contractor to fulfil obligations under the Contract.

4.24 Fossils

- 424.1 All fossils, coins, articles of value or antiquity, and structures and other remains or items of geological or archaeological interest found on the Site shall be placed under the care and authority of the Procuring Entity. The Contractor shall take reasonable precautions to prevent Contractor's Personnel or other persons from removing or damaging any of these findings.
- The Contractor shall, upon discovery of any such finding, promptly give notice to the Engineer, who shall issue instructions for dealing with it. If the Contractor suffers delay and/or incurs Cost from complying with the instructions, the Contractor shall give a further notice to the Architect and shall be entitled subject to Sub-Clause 20.1 [Contractor's Claims] to:
 - a) an extension of time for any such delay, if completion is or will be delayed, under Sub-Clause 8.4 [Extension of Time for Completion], and
 - b) payment of any such Cost, which shall be included in the Contract Price.

 After receiving this further notice, the Architect shall proceed in accordance with Sub-Clause 3.5

 [Determinations] to agree or determine these matters.

5. NOMINATED SUBCONTRACTORS

5.1 Definition of "nominated Subcontractor"

In this Contract, "nominated Subcontractor" means a Subcontractor:

- a) Who is nominated by the Procuring Entity, or
- b) Contractor has nominated as a Subcontractor subject to Sub-Clause 5.2 [Objection to Notification].

52 Objection to Nomination

The Contractor shall not be under any obligation to employ a nominated Subcontractor against whom the Contractor raises reasonable objection by notice to the Procuring Entity as soon as practicable, with supporting particulars. An objection shall be deemed reasonable if it arises from (among other things) any of the following matters, unless the Procuring Entity agrees in writing to indemnify the Contractor against and from the consequences of the matter:

- a) there are reasons to believe that the Subcontractor does not have sufficient competence, resources or financial strength;
- b) the nominated Subcontractor does not accept to indemnify the Contractor against and from any negligence or misuse of Goods by the nominated Subcontractor, his agents and employees; or
- c) the nominated Subcontractor does not accept to enter into a subcontract which specifies that, for the subcontracted work (including design, if any), the nominated Subcontractor shall:
 - i) undertake to the Contractor such obligations and liabilities as will enable the Contractor to discharge hisobligations and liabilities under the Contract;
 - ii) indemnify the Contractor against and from all obligations and liabilities arising under or in connection with the Contract and from the consequences of any failure by the Subcontractor to perform these obligations or to fulfil these liabilities, and
 - iii) be paid only if and when the Contractor has received from the Procuring Entity payments for sums due under the Subcontract referred to under Sub-Clause 5.3 [Payment to nominated Subcontractors].

53 Payments to nominated Subcontractors

The Contractor shall pay to the nominated Subcontractor the amounts shown on the nominated Subcontractor's invoices approved by the Contractor which the Architect certifies to be due in accordance with the subcontract. These amounts plus other charges shall be included in the Contract Price in accordance with sub-paragraph (b) of Sub-Clause 13.5 [Provisional Sums], except as stated in Sub-Clause 5.4 [Evidence of Payments].

54 Evidence of Payments

- 54.1 Before issuing a Payment Certificate which includes an amount payable to a nominated Subcontractor, the Architect may request the Contractor to supply reasonable evidence that the nominated Subcontractor has received all amounts due in accordance with previous Payment Certificates, less applicable deductions for retention or otherwise. Unless the Contractor:
 - (a) Submits this reasonable evidence to the Engineer, or
 - (b) i) Satisfies the Architect in writing that the Contractor is reasonably entitled to withhold or refuse to pay these amounts, and
 - ii) Submits to the Architect reasonable evidence that the nominated Subcontractor has been notified of the Contractor's entitlement, then the Procuring Entity may (at his sole discretion) pay, direct to the nominated Subcontractor, part or all of such amounts previously certified (less applicable deductions) as are due to the nominated Subcontractor and for which the Contractor has failed to submit the evidence described in sub-paragraphs (a) or (b) above. The Contractor shall then repay, to the Procuring Entity, the amount which the nominated Subcontractor was directly paid by the Procuring Entity.

6 STAFF AND LABOR

6.1 Engagement of Staff and Labor

Except as otherwise stated in the Specification, the Contractor shall make arrangements for the engagement of all staff and labor, local or otherwise, and for their payment, feeding, transport, and, when appropriate, housing. The Contractor is encouraged, to the extent practicable and reasonable, to employ staff and labor with appropriate qualifications and experience from sources within Kenya.

Rates of Wages and Conditions of Labor

The Contractor shall pay rates of wages, and observe conditions of labor, which are not lower than those established for the trade or industry where the work is carried out. If no established rates or conditions are applicable, the Contractor shall pay rates of wages and observe conditions which are not lower than the general level of wages and conditions observed locally by Procuring Entity's whose trade or industry is similar

to that of the Contractor.

The Contractor shall inform the Contractor's Personnel about their liability to pay personal income taxes in Kenya in respect of such of their salaries, wages, allowances and any benefits as are subject to tax under the Laws of Kenya for the time being in force, and the Contractor shall perform such duties in regard to such deductions there of as may be imposed on him by such Laws.

63 Persons in the Service of Procuring Entity

The Contractor shall not recruit, or attempt to recruit, staff and labour from amongst the Procuring Entity's Personnel.

6.4 Lab or Laws

The Contractor shall comply with all the relevant labour Laws applicable to the Contractor's Personnel, including Laws relating to their employment, employment of children, health, safety, welfare, immigration and emigration, and shall allow them all their legal rights. The Contractor shall require his employees to obey all applicable Laws, including those concerning safety at work.

6.5 Working Hours

Nowork shall be carried out on the Site on locally recognized days of rest, or outside the normal working hours stated in the **Special Conditions of Contract**, unless:

- a) Otherwise stated in the Contract,
- b) The Architect gives consent, or
- c) The work is unavoidable, or necessary for the protection of life or property or for the safety of the Works, in which case the Contractor shall immediately advise the Engineer, provided that work done outside the normal working hours shall be considered and paid for as overtime.

6.6 Facilities for Staff and Labor

Except as otherwise stated in the Specification, the Contractor shall provide and maintain all necessary accommodation and welfare facilities on site for the Contractor's Personnel. The Contractor shall also provide facilities for the Procuring Entity's Personnel as stated in the Specifications. The Contractor shall not permit any of the Contractor's Personnel to maintain any temporary or permanent living quarters within the structures forming part of the Permanent Works.

6.7 Health and Safety

- 67.1 The Contractor shall at all times take all reasonable precautions to maintain the health and safety of the Contractor's Personnel. In collaboration with loca lhealth authorities, the Contractor shall ensure that medical staff, first aid facilities, sick bay and ambulance service are available at all times at the Site and at any accommodation for Contractor's and Procuring Entity's Personnel, and that suitable arrangements are made for all necessary welfare and hygiene requirements and for the prevention of epidemics.
- The Contractor shall appoint an accident prevention officer at the Site, responsible for maintaining safety and protection against accidents. This person shall be qualified for this responsibility and shall have the authority to issue instructions and take protective measures to prevent accidents. Throughout the execution of the Works, the Contractor shall provide what ever is required by this person to exercise this responsibility and authority.
- The Contractor shall send, to the Engineer, details of any accident as soon as practicable after itsoccurrence. The Contractor shall maintain records and make reports concerning health, safety and welfare of persons, and damage to property, as the Architect may reasonably require.
- 6.7.4 The Contractor shall conduct an awareness programme on HIV and other sexually transmitted diseases via an approved service provider and shall undertake such other measures taken to reduce the risk of the transfer of these diseases between and among the Contractor's Personnel and the local community, to promote early diagnosis and to assist affected individuals.

68 Contractor's Superintendence

68.1 Throughout the execution of the Works, and as long thereafter as is necessary to fulfil the Contractor's obligations, the Contractor shall provide all necessary super intendence to plan, arrange, direct, manage, inspect and test the work.

Superintendence shall be given by a sufficient number of persons having adequate knowledge of the language for communications (defined in Sub-Clause 1.4 [Law and Language]) and of the operations to be carried out (including the methods and techniques required, the hazards likely to be encountered and methods of preventing accidents), for the satisfactory and safe execution of the Works.

69 Contractor's Personnel

- 69.1 The Contractor's Personnel shall be appropriately qualified, skilled and experienced in their respective trades or occupations. The Contractors Key personnel shall be named in the Special Conditions of Contract. The Architect may require the Contractor to remove (or cause to be removed) any person employed on the Site or Works, including the Contractor's Representative if applicable, who:
 - a) Persists in any misconduct or lack of care,
 - b) Carries out duties in competently or negligently,
 - c) fails to conform with any provisions of the Contract,
 - d) persists in any conduct which is prejudicial to safety, health, or the protection of the environment, or
 - e) based on reasonable evidence, is determined to have engaged in Fraud and Corruption during the execution of the Works.
- 692 If appropriate, the Contractor shall then appoint (or cause to be appointed) a suitable replacement person.

6.10 Records of Contractor's Personnel and Equipment

The Contractor shall submit, to the Engineer, details showing the number of each class of Contractor's Personnel and of each type of Contractor's Equipment on the Site. Details shall be submitted each calendar month, in a form approved by the Engineer, until the Contractor has completed all work which is known to be outstanding at the completion date stated in the Taking-Over Certificate for the Works.

6.11 Disorderly Conduct

The Contractor shall at all times take all reasonable precautions to prevent any unlawful, riotous or disorderly conduct by or amongst the Contractor's Personnel, and to preserve peace and protection of persons and property on and near the Site.

6.12 Foreign Personnel

- 6.12.1 The Contractor shall not employ foreign personnel unless the contractor demonstrates that there are no Kenyans with the required skills.
- 6.122 The Contractor shall be responsible for the return of any foreign personnel to the place where they were recruited or to their domicile. In the event of the death in Kenya of any of these personnel or members of their families, the Contractor shall similarly be responsible for making the appropriate arrangements for their return or burial.

6.13 Supply of Water

The Contractor shall, having regard to local conditions, provide on the Sitea n adequate supply of drinking and other water for the use of the Contractor's Personnel.

6.14 Measures against Insect and Pest Nuisance

The Contractor shall a tall times take the necessary precautions to protect the Contractor's Personnel employed on the Site from insect and pest nuisance, and to reduce the danger to their health. The Contractor shall comply with all the regulations of the local health authorities, including use of appropriate insecticide.

6.15 Alcoholic Liquor or Drugs

The Contractor shall not, otherwise than in accordance with the Laws of Kenya, onsite, import, sell, give, barter or otherwise dispose of any alcoholic liquor or drugs, or permit or allow importation, sale, gift, barter or disposal there of by Contractor's Personnel.

6.16 Prohibition of Forced or Compulsory Labour

The Contractor shall not employ forced labor, which consists of any work or service, not voluntarily performed, that is exacted from an individual under threat of force or penalty, and includes any kind of

involuntary or compulsory labor, such as indentured labor, bonded labor or similar labor-contracting arrangements.

6.17 Prohibition of Harmful Child Labor

The Contractor shall not employ children in a manner that is economically exploitative, or is likely to be hazardous, or to interfere with, the child's education, or to be harmful to the child's health or physical, mental, spiritual, moral, or social development. Where the relevant labour laws of Kenya have provisions for employment of minors, the Contractor shall follow those laws applicable to the Contractor. Children below the age of 18 years shall not be employed in dangerous work.

6.18 Employment Records of Workers

The Contractor shall keep complete and accurate records of the employment of labour at the Site. The records shall include the names, ages, genders, hours worked and wages paid to all workers. These records shall be summarized on a monthly basis and submitted to the Engineer. These records shall be included in the details to be submitted by the Contractor under Sub-Clause 6.10 [Records of Contractor's Personnel and Equipment].

619 Workers' Organizations

The Contractor shall comply with the relevant labor laws that recognize workers' rights to form and to join workers' organizations of their choosing without interference.

6.20 Non-Discrimination and Equal Opportunity

The Contractor shall base the labour employment on the principle of equal opportunity and fair treatment and shall not discriminate with respect to aspects of the employment relationship, including recruitment and hiring, compensation (including wages and benefits), working conditions and terms of employment, access to training, promotion, termination of employ mentor retirement, and discipline.

7. PLANT, MATERIALS AND WORKMANSHIP

7.1 Manner of Execution

The Contractor shall carry out the manufacture/assemble of plant, the production and manufacture of Materials, and all other execution of the Works:

- a) In the manner (if any) specified in the Contract,
- b) in a proper workman like and careful manner, in accordance with recognized good practice, and
- c) with properly equipped facilities and non-hazardous Materials, except as otherwise specified in the Contract.

7.2 Samples

The Contractor shall submit the following samples of Materials, and relevant information, to the Architect for consent prior to using the Material sin or for the Works:

- a) manufacturer's standard samples of Materials and samples specified in the Contract, all at the Contractor's cost, and
- b) additional samples instructed by the Architect as a Variation.

Each sample shall be labeled as to origin and intended use in the Works.

7.3 Inspection

- 73.1 The Procuring Entity's Personnel shall at all reasonable times:
 - a) Have full access to all parts of the Site and to all places from which natural Materials are being obtained, and
 - b) during production, manufacture and construction (at the Site and elsewhere), be entitled to examine, inspect, measure and test the materials and workmanship, and to check the progress of manufacture of Plant and production and manufacture of Materials.
- 732 The Contractor shall give the Procuring Entity's Personnel full opportunity to carry out these activities,

including providing access, facilities, permissions and safety equipment. No such activity shall relieve the Contractor from any obligation or responsibility.

733 The Contractor shall give notice to the Architect whenever any work is ready and before it is covered up, put out of sight, or packaged for storage or transport. The Architect shall then either carry out the examination, inspection, measurement or testing without unreasonable delay, or promptly give notice to the Contractor that the Architect does not require to do so. If the Contractor fails to give the notice, he shall, if and when required by the Engineer, uncover the work and there after reinstate and make good, all at the Contractor's cost.

7.4 Testing

- 7.4.1 This Sub-Clause shall apply to all tests specified in the Contract.
- Except as otherwise specified in the Contract, the Contractor shall provide all apparatus, assistance, documents and other information, electricity, equipment, fuel, consumables, instruments, labor, materials, and suitably qualified and experienced staff, as are necessary to carry out the specified tests efficiently. The Contractor shall agree, with the Engineer, the time and placef ort he specified testing of any Plant, Materials and other parts of the Works.
- 7.43 The Architect may, under Clause 13 [Variations and Adjustments], vary the location or details of specified tests, or instruct the Contractor to carry out additional tests. If these varied or additional tests show that the tested Plant, Materials or workmanship is not in accordance with the Contract, the cost of carrying out this Variation shall be borne by the Contractor, not withstanding other provisions of the Contract.
- 7.44 The Architect shall give the Contractor not less than 24 hours' notice of the Architect intention to attend the tests. If the Architect does not attend at the time and place agreed, the Contractor may proceed with the tests, unless otherwise instructed by the Engineer, and the tests shall then be deemed to have been made in the Architect presence.
- 7.45 If the Contractor suffers delay and/ or incurs Cost from complying with these instructions or as a result of a delay for which the Procuring Entity is responsible, the Contractor shall give notice to the Architect and shall be entitled subject to Sub-Clause 20.1 [Contractor's Claims] to:
 - a) an extension of time for any such delay, if completion is or will be delayed, under Sub-Clause 8.4 [Extension of Time for Completion], and
 - b) payment of any such Cost-plus profit, which shall be included in the Contract Price.
- 7.4.6 After receiving this notice, the Architect shall proceed in accordance with Sub-Clause 3.5 [Determinations] to agree or determine these matters.
- 7.4.7 The Contractor shall promptly forward to the Architect duly certified reports of the tests. When thespecified tests have be enpassed, the Architect shall endorse the Contractor's test certificate, or issue a certificate to him, to that effect. If the Architect has not attended the tests, he shall be deemed to have accepted the readings as accurate.

7.5 Rejection

- 75.1 If, as a result of an examination, inspection, measurement or testing, any Plant, Materials or workmanship is found to be defective or otherwise not in accordance with the Contract, the Architect may reject the Plant, Materials or workmanship by giving notice to the Contractor, with reasons. The Contractor shall then promptly make good the defect and ensure that the rejected item complies with the Contract.
- If the Architect requires this Plant, Materials or workmanship to be retested, the tests shall be repeated under the same terms and conditions. If the rejection and retesting cause the Procuring Entity to incur additional costs, the Contractor shall subject to Sub-Clause 2.5 [Procuring Entity's Claims] pay these costs to the Procuring Entity.

7.6 Remedial Work

- 7.6.1 Not withstanding any previous test or certification, the Architect may instruct the Contractorto:
 - a) Remove from the Site and replace any Plant or Materials which is not in accordance with the Contract,
 - b) remove and re-execute any other work which is not in accordance with the Contract, and
 - c) execute any work which is urgently required for the safety of the Works, whether because of an accident, unforeseen able event or otherwise.

- 7.62 The Contractor shall comply with the instruction within a reasonable time, which shall be the time (if any) specified in the instruction, or immediately if urgency is specified under sub-paragraph (c).
- 7.63 If the Contractor fails to comply with the instruction, the Procuring Entity shall be entitled to employ and pay other persons to carry out the work. Except to the extent that the Contractor would have been entitled to payment for the work, the Contractor shall subject to Sub-Clause 2.5 [Procuring Entity's Claims] pay to the Procuring Entity all costs arising from this failure.
- 7.6.4 If the contractor repeatedly delivers defective work, the Procuring Entity may consider termination in accordance with Clause 15.

7.7 Ownership of Plant and Materials

Except as otherwise provided in the Contract, each item of Plant and Materials shall become the property of the Procuring Entity at whichever is the earlier of the following times, free from liens and other encumbrances:

- a) When it is in corporated in the Works;
- b) when the Contractor is paid the corresponding value of the Plant and Materials under Sub-Clause 8.10 [Payment for Plant and Materials in Event of Suspension].

7.8 Royalties

Unless otherwise stated in the Specification, the Contractor shall pay all royalties, rents and other payments for:

- a) Natural materials obtained from outside the Site, and
- b) the disposal of material from demolitions and excavations and of other surplus material (whether natural orman-made), except to the extent that disposal are as within the Site are specified in the Contract.

8 COMMENCEMENT, DELAYS AND SUSPENSION

8.1 Commencement of Works

- 8.1.1 Except as otherwise specified in the Special Conditions of Contract, the Commencement Date shall be the date at which the following precedent condition shave all been fulfilled and the Architect notification recording the agreement of both Parties on such fulfilment and instructing to commence the Work is received by the Contractor:
 - a) Signature of the Contract Agreement by both Parties, and if required, approval of the Contract by relevant authorities of Kenya;
 - b) except if otherwise specified in the Special Conditions of Contract, effective access to and possession of the Site given to the Contractor together with such permission(s) under (a) of Sub-Clause 1.13 [Compliance with Laws] as required for the commencement of the Works.
 - c) Receipt by the Contractor of the Advance Payment under Sub-Clause 14.2 [Advance Payment] provided that the corresponding bank guarantee has been delivered by the Contractor.
- 8.12 If the said Architect instruction is not received by the Contractor within 180 days from his receipt of the Letter of Acceptance, the Contractor shall be entitled to terminate the Contract under Sub-Clause 1 6.2 [Termination by Contractor].
- 8.13 The Contractor shall commence the execution of the Works as soon as is reasonably practicable after the Commencement Date and shall then proceed with the Works with due expedition and without delay.

82 Time for Completion

The Contractor shall complete the whole of the Works, and each Section (if any), within the Time for Completion for the Works or Section (as the case may be), including:

- a) Achieving the passing of the Testson Completion, and
- b) completing all work which is stated in the Contract as being required for the Works or Section to be considered to be completed for the purposes of taking-over under Sub-Clause 10.1 [Taking Over of the Works and Sections].

83 Programme

83.1 The Contractor shall submit a detailed time programme to the Architect within 14 days after receiving the

notice under Sub-Clause 8.1 [Commencement of Works]. The Contractor shall also submit a revised programme whenever the previous programme is inconsistent with actual progress or with the Contractor's obligations. Each programme shall include:

- a) The order in which the Contractor intends to carry out the Works, including the anticipated timing of each stage of design (if any), Contractor's Documents, procurement, manufacture of Plant, delivery to Site, construction, erection and testing,
- b) each of these stages for work by each nominated Subcontractor (as defined in Clause 5 [Nominated Subcontractors]),
- c) the sequence and timing of inspections and tests specified in the Contract, and
- d) a supporting report which includes:
 - i) a general description of the methods which the Contractor intends to adopt, and of the major stages, in the execution of the Works, and
 - details showing the Contractor's reasonable estimate of the number of each class of Contractor's Personnel and of each type of Contractor's Equipment, required on the Site for each major stage.
- 8.32 Unless the Engineer, within 14 days after receiving a programme, gives notice to the Contractor stating the extent to which it does not comply with the Contract, the Contractor shall proceed in accordance with the programme, subject to his other obligations under the Contract. The Procuring Entity's Personnel shall be entitled to rely upon the programme when planning their activities.
- 83.3 The Contractor shall promptly give notice to the Architect of specific probable future events or circumstances which may adversely affect the work, increase the Contract Price or delay the execution of the Works.
- If, at anytime, the Architect gives notice to the Contractor that a programme fails (to the extent stated) to comply with the Contractor to be consistent with actual progress and the Contractor's stated intentions, the Contractor shall submit a revised programme to the Architect in accordance with this Sub-Clause.

8.4 Extension of Time for Completion

- 84.1 The Contractor shall be entitled subject to Sub-Clause 20.1 [Contractor's Claims] to an extension of the Time for Completion if and to the extent that completion for the purposes of Sub-Clause 10.1 [Taking Over of the Works and Sections] is or will be delayed by any of the following causes:
 - a) a Variation (unless an adjustment to the Time for Completion has been agreed under Sub-Clause 13.3 [Variation Procedure]) or other substantial change in the quantity of an item of work included in the Contract,
 - b) a cause of delay giving an entitlement to extension of time under a Sub-Clause of these Conditions,
 - c) exceptionally adverse climatic conditions,
 - d) Unforeseeable shortages in the availability of personnel or Goods caused by epidemic or governmental actions, or
 - e) any delay, impediment or prevention caused by or attributable to the Procuring Entity, the Procuring Entity's Personnel, or the Procuring Entity's other contractors.
- If the Contractor considers itself to be entitled to an extension of the Time for Completion, the Contractor shall give notice to the Architect in accordance with Sub-Clause 20.1 [Contractor's Claims]. When determining each extension of time under Sub-Clause 20.1, the Architect shall review previous determinations and may increase, but shall not decrease, the total extension of time.

8.5 Delays Caused by Authorities

If the following conditions apply, namely:

- a) The Contractor has diligently followed the procedures laid down by the relevant legally constituted public authorities in Kenya,
- b) These authorities delay or disrupt the Contractor's work, and
- c) the delay or disruption was Unforeseeable, then this delay or disruption will be considered as a cause of delay under sub-paragraph (b) of Sub-Clause 8.4 [Extension of Time for Completion].

8.6 Rate of Progress

- 8.6.1 If, at anytime:
 - a) Actual progress is too slow to complete within the Time for Completion, and/or
 - b) Progress has fallen (or will fall) behind the current programme under Sub-Clause 8.3 [Programme], other than as a result of a cause listed in Sub-Clause 8.4 [Extension of Time for Completion], then the Architect may instruct the Contractor to submit, under Sub-Clause 8.3 [Programme], a revised programme and supporting report describing the revised methods which the Contractor proposes to adopt in order to expedite progress and complete within the Time for Completion.
- Unless the Architect notifies otherwise, the Contractor shall adopt these revised methods, which mayrequire increases in the working hours and/or in the numbers of Contractor's Personnel and/or Goods, at the risk and cost of the Contractor. If these revised methods cause the Procuring Entity to incur additional costs, the Contractor shall subject to notice under Sub-Clause 2.5 [Procuring Entity's Claims] pay these costs to the Procuring Entity, in addition to delay damages (if any) under Sub-Clause 8.7 below.
- Additional costs of revised methods including acceleration measures, instructed by the Architect to reduce delays resulting from causes listed under Sub-Clause 8.4 [Extension of Time for Completion] shall be paid by the Procuring Entity, without generating, however, any other additional payment benefit to the Contractor.

8.7 Delay Damages

- 87.1 If the Contractor fails to comply with Sub-Clause 8.2 [Time for Completion], the Contractor shall subject to notice under Sub-Clause 2.5 [Procuring Entity's Claims] pay delay damages to the Procuring Entity for this default. These delay damages shall be the sum stated in the **Special Conditions of Contract**, which shall be paid for everyday which shall elapse between the relevant Time for Completion and the date stated in the taking-Over Certificate. However, the total amount due under this Sub-Clause shall not exceed the maximum amount of delay damages (if any) stated in the Special Conditions of Contract.
- These delay damages shall be the only damages due from the Contractor for such default, other than in the event of termination under Sub-Clause 15.2 [Termination by Procuring Entity] prior to completion of the Works. These damages shall not relieve the Contractor from his obligation to complete the Works, or from any other duties, obligations or responsibilities which he may have under the Contract.

8.8 Suspension of Work

- The Architect may at anytime instruct the Contractor to suspend progress of part or all of the Works. During such suspension, the Contractor shall protect, store and secure such part or the Works a gainst any deterioration, loss or damage.
- The Architect may also notify the cause for the suspension. If and to the extent that the cause is notified and is the responsibility of the Contractor, the following Sub-Clauses 8.9, 8.10 and 8.11 shall not apply.

8.9 Consequences of Suspension

- 89.1 If the Contractor suffers delay and/or incurs Cost from complying with the Architect instructions under Sub-Clause 8.8 [Suspension of Work] and/or from resuming the work, the Contractor shall give notice to the Architect and shall be entitled subject to Sub-Clause 20.1 [Contractor's Claims] to:
 - a) an extension of time for any such delay, if completion is or will be delayed, under Sub-Clause 8.4 [Extension of Time for Completion], and
 - b) Payment of any such Cost, which shall be included in the Contract Price.
- After receiving this notice, the Architect shall proceed in accordance with Sub-Clause 3.5 [Determinations] to agree or determine these matters.
- The Contractor shall not be entitled to an extension of time for, or to payment of the Cost incurred in, making good the consequences of the Contractor's faulty design, workmanship or materials, or of the Contractor's failure to protect, store or secure in accordance with Sub-Clause 8.8 [Suspension of Work].

8.10 Payment for Plant and Materials in Event of Suspension

The Contractor shall be entitled to payment of the value (as at the date of suspension) of Plant and/ or

Materials which have not been delivered to Site, if:

- a) The work on Plant or delivery of Plant and/ or Materials has been suspended for more than 30 days, and
- b) the Contractor has marked the Plant and/or Materials as the Procuring Entity's property in accordance with the Architect instructions.

8.11 ProlongedSuspension

If the suspension under Sub-Clause 8.8 [Suspension of Work] has continued for more than 84 days, the Contractor may request the Architect permission to proceed. If the Architect does not give permission within 30 days after being requested to do so, the Contractor may, by giving notice to the Engineer, treat the suspension as an omission under Clause 13 [Variations and Adjustments] of the affected part of the Works. If the suspension affects the whole of the Works, the Contractor may give notice of termination under Sub-Clause 16.2 [Termination by Contractor].

8.12 Resumption of Work

After the permission or instruction to proceed is given, the Contractor and the Architect shall jointly examine the Works and the Plant and Materials affected by the suspension. The Contractor shall make good any deterioration or defect in or loss of the Works or Plant or Materials, which has occurred during the suspension after receiving from the Architect an instruction to this effect under Clause 13 [Variations and Adjustments].

9. TESTS ON COMPLETION

9.1 Contractor's Obligations

- 9.1.1 The Contractor shall carry out the Tests on Completion in accordance with this Clause and Sub-Clause 7.4 [Testing], after providing the documents in accordance with sub-paragraph (d) of Sub-Clause 4.1 [Contractor's General Obligations].
- 9.12 The Contractor shall give to the Architect not less than 21 days' notice of the date after which the Contractor will be ready to carry out each of the Tests on Completion. Unless otherwise agreed, Tests on Completion shall be carried out within 14 days after this date, on such day or days as the Architect shall instruct.
- 9.13 In considering the results of the Tests on Completion, the Architect shall make allowances for the effect of any use of the Works by the Procuring Entity on the performance or other characteristics of the Works. As soon as the Works, or a Section, have passed any Tests on Completion, the Contractor shall submit a certified report of the resultsof these Tests to the Engineer.

9.2 Delayed Tests

- If the Tests on Completion are being unduly delayed by the Procuring Entity, Sub-Clause 7.4 [Testing] (fifth paragraph) and/ or Sub-Clause 10.3 [Interference with Tests on Completion] shall be applicable.
- 922 If the Tests on Completion are being unduly delayed by the Contractor, the Architect may by notice require the Contractor to carry out the Tests within 21 days after receiving the notice. The Contractor shall carry out the Testson such day or days within that period as the Contractor may fix and of which he shall give notice to the Engineer.
- 923 If the Contractor fails to carryout the Tests on Completion within the period of 21 days, the Procuring Entity's Personnel may proceed with the Test sat the risk and cost of the Contractor. The Tests on Completion shall then be deemed to have been carried out in the presence of the Contractor and the results of the Tests shall be accepted asaccurate.

93 Retesting of related works

If the Works, or a Section, fail to pass the Tests on Completion, Sub-Clause 7.5 [Rejection] shall apply, and the Architect or the Contractor may require the failed Tests, and Tests on Completion on any related work, to be repeated under the same terms and conditions.

9.4 Failure to Pass Tests on Completion

94.1 If the Works, or a Section, fail to pass the Tests on Completion repeated under Sub-Clause 9.3 [Retesting], the Architect shall be entitled to:

- a) Order further repetition of Tests on Completion under Sub-Clause 9.3; or
- b) if the failure deprives the Procuring Entity of substantially the whole benefit of the Works or Section, reject the Works or Section (as the case may be), in which event the Procuring Entity shall have the same remedies as are provided in sub-paragraph (c) of Sub-Clause 1 1.4 [Failure to Remedy Defects].

10. PROCURING ENTITY'S TAKING OVER

10.1 Taking Over of the Works and Sections

- 10.1.1 Except as stated in Sub-Clause 9.4 [Failure to Pass Tests on Completion], the Works shall be taken over by the Procuring Entity when (i) the Works have been completed in accordance with the Contract, including the matters described in Sub-Clause 8.2 [Time for Completion] and except as allowed in sub-paragraph (a) below, and (ii) a Taking-Over Certificate for the Works has been issued, or is deemed to have been issued in accordance with this Sub-Clause.
- 10.12 The Contractor may apply by notice to the Architect for a Taking-Over Certificate not earlier than 14 days before the Works will, in the Contractor's opinion, be complete and ready for taking over. If the Works are divided into Sections, the Contract or may similarly apply for a Taking-Over Certificate for each Section.
- 10.13 The Architect shall, within 30 days after receiving the Contractor's application:
 - a) Issue the Taking-Over Certificate to the Contract or, stating the date on which the Works or Section were completed in accordance with the Contract, except for any minor out standing work and defects which will not substantially affect the use of the Works or Section for their intended purpose (either until or whilst this work is completed and these defects are remedied); or
 - b) reject the application, giving reasons and specifying the work required to be done by the Contractor to enable the Taking-Over Certificate to be issued. The Contractor shall then complete this work before issuing a further notice undert his Sub-Clause.
- 10.14 If the Architect fails either to issue the Taking-Over Certificate or to reject the Contractor's application within the period of 30 days, and if the Works or Section (as the case may be) are substantially in accordance with the Contract, the Taking-Over Certificate shall be deemed to have been issued on thel ast day of that period.

10.2 Taking Over of Parts of the Works

- 102.1 The Architect may, at the sole discretion of the Procuring Entity, issue a Taking-Over Certificate for any part of the Permanent Works.
- 10.22 The Procuring Entity shall not use any part of the Works (other than as a temporary measure which is either specified in the Contract or agreed by both Parties) unless and until the Architect has issued a Taking-Over Certificate for this part. However, if the Procuring Entity does use any part of the Works before the Taking-Over Certificate is issued:
 - a) The part which is used shall be deemed to have been taken over as from the date on which it is used,
 - b) the Contractor shall cease to be liable for the care of such part as from this date, when responsibility shall pass to the Procuring Entity, and
 - c) if requested by the Contractor, the Architect shall issue a Taking-Over Certificate for this part.
- 1023 After the Architect has issued a Taking-Over Certificate for a part of the Works, the Contractor shall be given the earliest opportunity to take such steps as may be necessary to carry out any outstanding Tests on Completion. The Contractor shall carry out these Tests on Completion as soon as practicable before the expiry date of the relevant Defects Notification Period.
- If the Contractor incurs Cost as a result of the Procuring Entity taking over and/or using a part of the Works, other than such use as is specified in the Contractor agreed by the Contractor, the Contractor shall (i) give notice to the Architect and (ii) be entitled subject to Sub-Clause 20.1 [Contractor's Claims] to payment of any such accrued costs, which shall be included in the Contract Price. After receiving this notice, the Architect shall proceed in accordance with Sub-Clause 3.5 [Determinations] to agree or determine this accrued cost.
- If a Taking-Over Certificate has been issued for a part of the Works (other than a Section), the delay damages there after for completion of the remainder of the Works shall be reduced. Similarly, the delay damages for the remainder of the Section (if any) in which this part is included shall also be reduced. For any period of delay after the date stated in this Taking-Over Certificate, the proportional reduction in these delay damages shall be calculated as the proportion which the value of the part so certified bears to the value of the Works or Section (as the case may be) as a whole. The Architect shall proceed in accordance with Sub-Clause 3.5 [Determinations] to agree or determine these proportions. The provisions of this paragraph shall only apply

to the daily rate of delay damages under Sub-Clause 8.7 [Delay Damages] and shall not affect the maximum amount of these damages.

103 Interference with Tests on Completion

- 103.1 If the Contractor is prevented, for more than 14 days, from carrying out the Tests on Completion by a cause for which the Procuring Entity is responsible, the Procuring Entity shall be deemed to have taken over the Works or Section (as the case may be) on the date when the Tests on Completion would otherwise have been completed.
- 1032 The Architect shall then issue a Taking-Over Certificate accordingly, and the Contractor shall carry out the Tests on Completion as soon as practicable, before the expiry date of the Defects Notification Period. The Architect shall require the Tests on Completion to be carried out by giving 14 days' notice and in accordance with the relevant provisions of the Contract.
- 1033 If the Contractor suffers delay and/or incurs Cost as a result of this delay in carrying out the Tests on Completion, the Contractor shall give notice to the Architect and shall be entitled subject to Sub-Clause 20.1 [Contractor's Claims] to:
 - a) an extension of time for any such delay, if completion is or will be delayed, under Sub-Clause 8.4 [Extension of Time for Completion], and
 - b) payment of any such accrued costs, which shall be included in the Contract Price.
- 1034 After receiving this notice, the Architect shall proceed in accordance with Sub-Clause 3.5 [Determinations] to agree or determine these matters.

10.4 Surfaces Requiring Reinstatement

Except as otherwise stated in a Taking-Over Certificate, a certificate for a Section or part of the Works shall not be deemed to certify completion of any ground or other surfaces requiring reinstatement.

11. DEFECTS LIABILITY

11.1 Completion of Outstanding Work and Remedying Defects

- 11.1.1 In order that the Works and Contractor's Documents, and each Section, shall be in the condition required by the Contract (fairwear and tear excepted) by the expiry date of the relevant Defects Notification Period or as soon as practicable there after, the Contractor shall:
 - a) complete any work which is outstanding on the date stated in a Taking-Over Certificate, within such reasonable time as is instructed by the Engineer, and
 - b) execute all work required to remedy defects or damage, as may be notified by (or on behalf of) the Procuring Entity on or before the expiry date of the Defects Notification Period for the Works or Section (as the case may be).
- 11.12 If a defect appears or damage occurs, the Contractor shall be notified accordingly by the Engineer.

11.2 Cost of Remedying Defects

- All work referred to in sub-paragraph (b) of Sub-Clause 11.1 [Completion of Outstanding Work and Remedying Defects] shall be executed at the risk and cost of the Contractor, if and to the extent that the work is attributable to:
 - a) Any design for which the Contractor is responsible,
 - b) Plant, Materials or workmanship not being in accordance with the Contract, or
 - c) Failure by the Contractor to comply with any other obligation.
- If and to the extent that such work is attributable to any other cause, the Contractor shall be notified promptly by (or on behalf of) the Procuring Entity, and Sub-Clause 13.3 [Variation Procedure] shall apply.

11.3 Extension of Defects Notification Period

113.1 The Procuring Entity shall be entitled subject to Sub-Clause 2.5 [Procuring Entity's Claims] to an extension of the Defects Notification Period for the Works or a Section if and to the extent that the Works, Section or a major item of Plant (as the case may be, and after taking over) cannot be used for the purposes for which they

are intended by reason of a defect or by reason of damage attributable to the Contractor. However, a Defects Notification Period shall not be extended by more than two years.

If delivery and/ or erection of Plant and/ or Materials was suspended under Sub-Clause 8.8 [Suspension of Work] or Sub-Clause 16.1 [Contractor's Entitlement to Suspend Work], the Contractor's obligations under this Clause shall not apply to any defectsor damage occurring more than two years after the Defects Notification Period for the Plant and/ or Materials would otherwise have expired.

11.4 Failure to Remedy Defects

- 114.1 If the Contractor fails to remedy any defect or damage within a reasonable time, a date may be fixed by the Engineer, on or by which the defect or damage is to be remedied. The Contractor shall be given reasonable notice of this date.
- 11.42 If the Contractor fails to remedy the defect or damage by this notified date and this remedial work was to be executed at the cost of the Contractor under Sub-Clause 11.2 [Costo f Remedying Defects], the Procuring Entity may (at his option):
 - (a) Carry out the work itself or by others, in a reasonable manner and at the Contractor's cost, but the Contractor shall have no responsibility for this work; and the Contractor shall subject to Sub-Clause 2.5 [Procuring Entity's Claims] pay to the Procuring Entity the costs reasonably incurred by the Procuring Entity in remedying the defect or damage;
 - (b) Require the Architect to agree or determine a reasonable reduction in the Contract Price in accordance with Sub-Clause 3.5 [Determinations]; or
 - (c) if the defect or damage deprives the Procuring Entity of substantially the whole benefit of the Works or any major part of the Works, terminate the Contractas a whole, or in respect of such major part which cannot be put to the intended use. Without prejudice to any other rights, under the Contractor otherwise, the Procuring Entity shall then be entitled to recover all sums paid for the Works or for such part (as the case may be), plus financing costs and the cost of dismantling the same, clearing the Site and returning Plant and Materials to the Contractor.

11.5 Removal of Defective Work

If the defector damage cannot be remedied expeditiously on the Site and the Procuring Entity gives consent, the Contractor may remove from the Site for the purposes of repair such items of Plant as are defective or damaged. This consent may require the Contractor to increase the amount of the Performance Security by the full replacement cost of these items, or to provide other appropriate security.

11.6 Further Tests

- 11.6.1 If the work of remedying of any defector damage may affect the performance of the Works, the Architect may require the repetition of any of the tests described in the Contract. The requirement shall be made by notice within 14 days after the defect or damage is remedied.
- 11.62 These tests shall be carried out in accordance with the terms applicable to the previous tests, except that they shall be carried out at the risk and cost of the Party liable, under Sub-Clause 11.2 [Cost of Remedying Defects], for the cost of the remedial work.

11.7 Right of Access

Unti Ithe Completion Certificate has been issued, the Contractor shall have such right of access to the Works as is reasonably required in order to comply with this Clause, except as may be inconsistent with the Procuring Entity's reasonable security restrictions.

118 Contractor to Search

The Contractor shall, if required by the Engineer, search for the cause of any defecton parts of the works that have already accepted, under the direction of the Engineer. Unless the defect is to be remedied at the cost of the Contractor under Sub-Clause 11.2 [Cost of Remedying Defects], the Cost of the search plus profit shall be agreed or determined by the Architect in accordance with Sub-Clause 3.5 [Determinations] and shall be included in the Contract Price.

119 Completion Certificate

Performance of the Contractor's obligations shall not be considered to have been completed until the Architect has issued the Completion Certificate to the Contractor, stating the date on which the Contractor completed

his obligations under the Contract.

- The Architect shall issue the Completion Certificate within 30days after the latest of the expiry dates of the Defects Liability Period, or as soon there after as the Contractor has supplied all the Contractor's Documents and completed and tested all the Works, including remedying any defects. A copy of the Completionn Certificate shall be issued to the Procuring Entity.
- 1193 Only the Completion Certificate shall be deemed to constitute acceptance of the Works.

11.10 Unfulfilled Obligations

After the Completion Certificate has been issued, each Party shall remain liable for the fulfilment of any obligation which remains unperformed at that time. For the purposes of determining the nature and extent of unperformed obligations, the Contract shall be deemed to remain in force.

11.11 Clearance of Site

- 11.11.1 Upon receiving the Completion Certificate, the Contractor shall remove any remaining Contractor's Equipment, surplus material, wreckage, rubbish and Temporary Works from the Site.
- 11.112 If all these items have not been removed within 30 days after receipt by the Contractor of the Completion Certificate, the Procuring Entity may sell or otherwise dispose of any remaining items. The Procuring Entity shall be entitled to be paid the costs incurred in connection with, or attributable to, such sale or disposal and restoring the Site.
- 11.113 Any balance of the moneys from the sale shall be paid to the Contractor. If these moneys are less than the Procuring Entity's costs, the Contractor shall pay the outstanding balance to the Procuring Entity.

12 MEASUREMENT AN DEVALUATION

12.1 Works to be Measured

- 12.1.1 The Works shall be measured, and valued for payment, in accordance with this Clause. The Contractorshall show in each application under Sub-Clauses 14.3 [Application for Interim Payment Certificates], 14.10 [Statement on Completion] and 14.11 [Application for Final Payment Certificate] the quantities and other particulars detailing the amounts which he considers to be entitled under the Contract.
- Whenever the Architect requires any part of the Works to be measured, reasonable notice shall be given to the Contractor's Representative, who shall:
 - a) promptly either attend or send another qualified representative to assist the Architect in making the measurement, and
 - b) supply any particulars requested by the Engineer.
- 12.13 If the Contractor fails to attend or send a representative, the measurement made by the Architect shall be accepted as accurate.
- 12.14 Except as otherwise stated in the Contract, wherever any Permanent Works are to be measured from records, these shall be prepared by the Engineer. The Contractor shall, as and when requested, attend to examine and agreet her ecords with the Engineer, and shall sign the same when agreed. If the Contractor does not attend, the records shall be accepted as accurate.
- 12.15 If the Contractor examines and disagrees the records, and/ or does not sign them as agreed, then the Contractor shall give notice to the Architect of the respects in which the records are asserted to be inaccurate. After receiving this notice, the Architect shall review the records and either confirm or vary them and certify the paymentofthe undisputed part. If the Contractor does not so give notice to the Architect within 14 days after being requested to examine the records, they shall be accepted as accurate.

12.2 Method of Measurement

Except as otherwise stated in the Contract:

- a) Measurement shall be made of the net actual quantity of each item of the Permanent Works, and
- b) the method of measurement shall be in accordance with the Bill of Quantities or other applicable Schedules.

123 Evaluation

- Except as otherwise stated in the Contract, the Architect shall proceed in accordance with Sub-Clause 3.5 [Determinations] to agree or determine the value of workd one by evaluating each item of work, applying the measurement agreed or determined in accordance with the above Sub-Clauses 12.1 and 12.2 and the appropriate rate or price for the item.
- For each item of work, the appropriate rate or price for the item shall be the rate or price specified for such item in the Contractor, if there is no such item, specified for similar work.
- Any item of work included in the Bill of Quantities for which no rate or price was specified shall be considered as included in other rates and prices in the Bill of Quantities and will not be paid for separately.
- However, for a new item of work, a new rate or price shall be appropriate for such item of work if:
 - a) The work is instructed under Clause 13 [Variations and Adjustments],
 - b) no rate or price is specified in the Contract for this item, and
 - c) no specified rate or price is appropriate because the item of work is not of similar character, or is not executed under similar conditions, as any item in the Contract.
- Each new rate or price shall be derived from any relevant rates or prices in the Contract. If no rates or prices are relevant for the new item of work, it shall be derived from the reasonable Cost of executing such work, prevailing market rates, together with profit, taking account of any other relevant matters.
- 123.6 Until such time as an appropriate rate or price is agreed or determined, the Architect shall determine a provisional rate or price for the purposes of Interim Payment Certificates as soon as the concerned work commences.
- 123.7 Where the contract price is different from the corrected tender price, in order to ensure the contractor is not paid less or more relative to the contract price (*which would be the tender price*), payment valuation certificates and variation orders on omissions and additions valued based on rates in the Bill of Quantities or schedule of rates in the Tender, will be adjusted by a <u>plus or minus</u> percentage. The percentage already worked out during tender evaluation is worked out as follows: (*corrected tender price tender price*)/ *tender price X* 100.

124 Omissions

Whenever the omission of any work forms part (or all) of a Variation, the value of which has not been agreed, if:

- a) The Contractor will incur (or has incurred) cost which, if the work had not been omitted, wouldhavebeen deemed to be covered by a sum forming part of the Accepted Contract Amount;
- b) The omission of the work will result (or has resulted) in this sum not forming part of the Contract Price; and
- c) this cost is not deemed to be included in the evaluation of any substituted work; then the Contractor shall give notice to the Architect accordingly, with supporting particulars. Upon receiving this notice, the Architect shall proceed in accordance with Sub-Clause 3.5 [Determinations] to agree or determine this cost, which shall be included in the Contract Price.

13. VARIATIONS AND ADJUSTMENTS

13.1 Right to Vary

- 13.1.1 Variations may be initiated by the Architect at any time prior to issuing the Taking-Over Certificate for the Works, either by an instruction or by a request for the Contractor to submit a proposal. No Variation instructed by the Architect under this Clause shall in any way vitiate or in validate the Contract.
- 13.12 The Contractor shall execute and be bound by each Variation, unless the Contractor promptly gives notice to the Architect stating (with supporting particulars) that (i) the Contractor cannot readily obtain the Goods required for the Variation, or (ii) such Variation triggers a substantial change in the sequence or progress of the Works. Upon receiving this notice, the Architect shall cancel, confirm or vary the instruction.
- 13.13 Each Variation may include:
 - a) changes to the quantities of any item of work included in the Contract (however, such changes do not necessarily constitute a Variation),
 - b) changes to the quality and otherc haracteristics of any item of work,
 - c) changes to the levels, positions and/ or dimensions of any part of the Works,

- d) omission of any work unless it is to be carried out by others,
- e) any additional work, Plant, Materials or services necessary for the Permanent Works, including any associated Tests on Completion, boreholes and other testing and exploratory work, or
- f) changes to the sequence or timing of the execution of the Works.
- 13.14 The Contractor shall not make any alteration and/or modification of the Permanent Works, unless and until the Architect instructs after obtaining approval of the Procuring Entity.

132. Variation Order Procedure

- Priortoany Variation Order under Sub-Clause 13.1.4 the Architect shall notify the Contractor of the nature and form of such variation. As soon as possible after having received such notice, the Contractor shall submit to the Engineer:
 - a) A description of work, if any, to be performed and a programme for its execution, and
 - b) the Contractor's proposals for any necessary modifications to the Programme according to Sub-Clause 8.3 or to any of the Contractor's obligations under the Contract, and
 - c) the Contractor's proposals for adjustment to the Contract Price.

Following the receipt of the Contractor's submission the Architect shall, after due consultation with the Employer and the Contractor, decide as soon as possible whether or not the variation shall be carried out. If the Architect decides that the variation shall be carried out, he shall issue a Variation Order clearly identified as such in accordance with the Contractor's submission or as modified by agreement.

If the Architect and the Contractor are unable to agree the adjustment of the Contract Price, the provisions of Sub-Clause 13.2.2 shall apply.

1322 Disagreement on Adjustment of the Contract Price

If the Contractor and the Architecture unable to agree on the adjustment of the Contract Price, the adjustment shall be determined in accordance with the rates specified in the Bills of Quantities or Schedule of Daywork Prices. If the rates contained in the Bills of Quantities or Dayworks Prices are not directly applicable to the specific work in question, suitable rates shall be established by the Architect reflecting the level of pricing in the Dayworks Prices. Where rates are not contained in the said Prices, the amount shall be such as is in all the circumstances reasonable, reflecting a market price. Due account shall be taken of any over-or underrecovery of overheads by the Contractor in consequence of the variation. The Contractor shall also be entitled to be paid:

- a) The cost of any partial execution of the Work srendered useless by any such variation,
- b) The cost of making necessary alterations to Plant already manufactured or in the course of manufacture or of any work done that has to be altered in consequence of such a variation,
- c) any additional costs incurred by the Contractor by the disruption of the progress of the Works as detailed in the Programme, and
- d) the net effect of the Contractor's financec osts, including interest, caused by the variation.

The Architect shall on this basis determine the rates or prices to enable on-account payment to be included in certificates of payment.

1323 Contractor to Proceed

On receipt of a Variation Order, the Contractor shall forth with proceed to carry out the variation and be bound to these Conditions in so doing as if such variation was stated in the Contract. The work shall not be delayed pending the granting of an extension of the Time for Completion or an adjustment to the Contract Price under Sub-Clause31.3.

133 Value Engineering

- 13.3.1 TheContractor may, at anytime, submit to the Architect written proposal which (in the Contractor's opinion) will, if adopted, (i) accelerate completion, (ii) reduce the cost to the Procuring Entity of executing, maintaining or operating the Works, (iii) improve the efficiency or value to the Procuring Entity of the completed Works, or
 - (iv) otherwise be of benefit to the Procuring Entity.
- 13.3.2 The proposal shall be prepared at the cost of the Contractor and shall include the items listed in Sub-Clause 13.3 [Variation Procedure].

- 1323 If a proposal, which is approved by the Engineer, includes a change in the design of part of the Permanent Works, then unless otherwise agreed by both Parties:
 - a) The Contractor shall design this part,
 - b) sub-paragraphs (a) to (d) of Sub-Clause 4.1 [Contractor's General Obligations] shall apply, and
 - c) if this change results in a reduction in the contract value of this part, the Architect shall proceed in accordance with Sub-Clause 3.5 [Determinations] to agree or determine a fee, which shall be included in the Contract Price. This fee shall behalf (50%) of the difference between the following amounts:
 - i) such reduction in contract value, resulting from the change, excluding adjustments under Sub-Clause 13.8 [Adjustments for Changes in Legislation] and Sub-Clause 13.8 [Adjustments for Changes in Cost], and
 - ii) the reduction (if any) in the value to the Procuring Entity of the varied works, taking account of any improvement in quality, anticipated life or operational efficiencies.
- 13.3.4 However, if the amount established in item 13.2.3 (c) (i) is less than amount established in item 13.2.3 (c) (ii), there shall not be a fee. However, if the if the amount established in item 13.2.3 (c) (i) is more than amount established in item 13.2.3 (c) (ii), it shall result in a price variation to the Procuring Entity.

134 Variation Procedure for Value Engineering proposal

- 134.1 If the Architect requests a proposal, prior to instructing a Variation, the Contractor shall respond in writinga s soon as practicable, either by giving reasons why he cannot comply (if this is the case) or by submitting:
 - a) A description of the proposed work to be performed and a programme for its execution,
 - b) the Contractor's proposal for any necessary modifications to the programme according to Sub-Clause 8.3 [Programme] and to the Time for Completion, and
 - c) the Contractor's proposal for evaluation of the Variation.
- 13.42 The Architect shall, as soon as practicable after receiving such proposal (under Sub-Clause 13.2 [Value Project Engineering] or otherwise), respond with approval, disapproval or comments. The Contractor shall not delay any work whilst a waiting a response.
- Each instruction to execute a Variation, with any requirements for the recording of Costs, shall be issued by the Architect to the Contractor, who shall acknowledge receipt.
- Each Variation shall be evaluated in accordance with Clause 12 [Measurement and Evaluation], unless the Architect instructs or approves otherwise in accordance with this Clause.

135 Paymentin Applicable Currencies

If the Contract provides for payment of the Contract Price in more than one currency, then whenever an adjustment is agreed, approved or determined as stated above, the amount payable in each of the applicable currencies shall be specified. For this purpose, reference shall be made to the actual or expected currency proportions of the Cost of the varied work, and to the proportions of various currencies specified for payment of the Contract Price.

13.6 Provisional Sums

- 13.6.1 Each Provisional Sum shall only be used, in whole or inpart, in accordance with the Architect instructions, and the Contract Price shall be adjusted accordingly. The total sum paid to the Contractor shall include onlysuch amounts, for the work, supplies or services to which the Provisional Sum relates, as the Architect shall have instructed. For each Provisional Sum, the Architect May instruct:
 - a) Work to be executed (including Plant, Materialso r services to be supplied) by the Contractor and valued under Sub-Clause 13.3 [Variation Procedure]; and/or
 - b) Plant, Materials or services to be purchased by the Contractor, from a nominated Subcontractor (as defined in Clause 5 [Nominated Subcontractors]) or otherwise; and for which there shall be included in the Contract Price:
 - i) The actual amounts paid (or due to be paid) by the Contractor, and
 - ii) a sum for overhead charges and profit, calculated as a percentage of these actual amounts by applying the relevant percentage rate (if any) stated in the appropriate Schedule. If there is no such rate, the percentage rate stated in **the Special Conditions of Contract** shall be applied.
- 13.62 The Contractor shall, when required by the Engineer, produce quotations, invoices, vouchers and accounts or receipts in substantiation.

137 Dayworks

- 13.7.1 For work of a minor or incidental nature, the Architect may instruct that a Variation shall be executed on a daywork basis. The work shall then be valued in accordance with the Daywork Schedule included in the Contract, and the following procedure shall apply. If a Daywork Schedule is not included in the Contract, this Sub-Clause shall not apply.
- 13.72 Before ordering Goods for the work, the Contractor shall submit quotations to the Engineer. When applying for payment, the Contractor shall submit invoices, vouchers and accounts or receipts for any Goods.
- 13.73 Except for any items for which the Daywork Schedule specifies that payment is not due, the Contractor shall delive reach day to the Architect accurate statements induplicate which shall include the following details of the resources used in executing the previous day's work:
 - a) The names, occupations and time of Contractor's Personnel,
 - b) the identification, type and time of Contractor's Equipment and Temporary Works, and
 - c) the quantities and types of Plant and Materials used.
- One copy of each statement will, if correct, or when agreed, be signed by the Architect and returned to the Contractor. The Contractor shall then submit priced statements of these resources to the Engineer, prior to their inclusion in the next Statement under Sub-Clause 14.3 [Application for Interim Payment Certificates].

138 Adjustments for Changes in Legislation

- 138.1 The Contract Price shall be adjusted to take account of any increase or decrease in Cost resulting from a change in the Laws of Kenya (including the introduction of new Laws and the repeal or modification of existing Laws) or in the judicial or official governmental interpretation of such Laws, made after the Base Date, which affect the Contractor in the performance of obligations under the Contract.
- 1382 If the Contractor suffers (or will suffer) delay and/or incurs (or will incur) additional Cost as a result of these changes in the Laws or in such interpretations, made after the Base Date, the Contractor shall give notice to the Architect and shall be entitled subject to Sub-Clause 20.1 [Contractor's Claims] to:
 - a) an extension of time for any such delay, if completion is or will be delayed, under Sub-Clause 8.4 [Extension of Time for Completion], and
 - b) payment of any such Cost, which shall be included in the Contract Price.
- 13.83 After receiving this notice, the Architect shall proceed in accordance with Sub-Clause 3.5 [Determinations] to agree or determine these matters.
- Not withstanding the foregoing, the Contractor shall not be entitled to an extension of time if the relevant delay has already been taken into account in the determination of a previous extension of time and such Cost shall not be separately paid if the same shall already have been taken into account in the indexing of any inputs to the table of adjustment data in accordance with the provisions of Sub-Clause 13.8 [Adjustments for Changes in Cost].

139 Adjustments for Changes in Cost

- 13.9.1 In this Sub-Clause, "table of adjustment data" means the completed table of adjustment data for local and foreign currencies included in the Schedules. If there is no such table of adjustment data, this Sub-Clause shall not apply.
- 13.92 If this Sub-Clause applies, the amounts payable to the Contractor shall be adjusted for rises or falls in the cost of labor, Goods and other inputs to the Works, by the addition or deduction of the amounts determined by the formulae prescribed in this Sub-Clause. To the extent that full compensation for any rise or fall in Costs is not covered by the provisions of this or other Clauses, the Accepted Contract Amount shall be deemed to have included a mounts to cover the contingency of other rises and falls in costs.
- 1393 The adjustment to be applied to the amount otherwise payable to the Contractor, as valued in accordance with the appropriate Schedule and certified in Payment Certificates, shall be determined from formulae for each of the currencies in which the Contract Price is payable. No adjustment is to be applied to work valued on the basis of Cost or current prices. The formulae shall be of the following general type:

Price Adjustment Formula

Prices shall be adjusted for fluctuations in the cost of inputs only if **provided for in the SCC.** If so provided, the amounts certified in each payment certificate, before deducting for Advance Payment, shall be adjusted by applying the respective price adjustment factor to the payment amounts due in each currency. A separate formula of the type specified below applies:

P = A + B Im/Io

where:

P is the adjustment factor for the portion of the Contract Price payable.

A and **B** a recoefficients **specified in the SCC**, representing then on adjustable and adjustable portions, respectively, of the Contract Price payable and

I m is the index prevailing at the end of the month being invoiced and **Io**c is the index prevailing 30 days before Bid opening for inputs payable.

NOTE: The sum of the two coefficients A and B should be 1 (one) in the formula for each currency. Normally, both coefficients shall be the same in the formulae for all currencies, since coefficient A, for the non adjustable portion of the payments, is a very approximate figure (usually 0.15) to take account of fixed cost elements or other nonadjustable components. The sum of the adjustments for each currency are added to the Contract Price.

- 1394 The cost indices or reference prices stated in the table of adjustment data shall be used. If their source is in doubt, itshall be determined by the Engineer. Forth is purpose, reference shall be made to the values of the indices at stated dates (quoted in the fourth and fifth columns respectively of the table) for the purposes of clarification of the source; although these dates (and thus these values) may not correspond to the base cost indices.
- Incases where the "currency of index" is not the relevant currency of payment, each index shall be converted into the relevant currency of payment at the selling rate, established by the Central Bank of Kenya, of this relevant currency on the above date for which the index is required to be applicable.
- Until such time as each current cost index is available, the Architect shall determine a provisional index for the issue of Interim Payment Certificates. When a current cost index is available, the adjustment shall be recalculated accordingly.
- 13.9.7 If the Contractor fails to complete the Works within the Time for Completion, adjustment of prices there after shall be made using either (i) each index or price applicable on the date 49 days prior to the expiry of the Time for Completion of the Works, or (ii) the current index or price, whichever is more favorable to the Procuring Entity.
- The weightings (coefficients) for each of the factors of cost stated in the table(s) of adjustment data shall only be adjusted if they have been rendered unreasonable, unbalanced or in applicable, as a result of Variations.

14. CONTRACT PRICE AND PAYMENT

14.1 The Contract Price

- 14.1.1 Unless otherwise stated in the Special Conditions:
 - a) The value of the payment certificate shall be agreed or determined under Sub-Clause 12.3 [Evaluation] and be subject to adjustments in accordance with the Contract;
 - b) the Contractor shall pay all taxes, duties and fees required to be paid by him under the Contract, and the Contract Price shall not be adjusted for any of these costs except as stated in Sub-Clause 13.7 [Adjustments for Changes in Legislation];
 - c) any quantities which may be set out in the Bill of Quantities or other Schedule are estimated quantities and are not to be taken as the actual and correct quantities:

- i) of the Works which the Contractor is required to execute, or
- ii) for the purposes of Clause 12 [Measurement and Evaluation]; and
- d) the Contractor shall submit to the Engineer, within 30 days after the Commencement Date, a proposed breakdown of each lump sum price in the Schedules. The Architect may take account of the break down when preparing Payment Certificates but shall not be bound by it.
- 14.12 Notwithstanding the provisions of subparagraph (b), Contractor's Equipment, including essential spare parts there for, imported by the Contractor for the sole purpose of executing the Contract shall not be exempt from the payment of import duties and taxes upon importation.

14.2 Advance Payment

- The Procuring Entity shall make an advance payment, as an interest-free loan for mobilization and cashflow support, when the Contractor submits a guarantee in accordance with this Clause. The total advance payment, the number and timing of instalments (if more than one), and the applicable currencies and proportions, shall be as stated in the **Special Conditions of Contract.**
- Unless and until the Procuring Entity receives this guarantee, or if the total advance payment is not stated in the Special Conditions of Contract, this Sub-Clause shall not apply.
- The Architect shall deliver to the Procuring Entity and to the Contractor an Interim Payment Certificate for the advance payment or its first instalment after receiving a Statement (under Sub-Clause 14.3 [Application for Interim Payment Certificates]) and after the Procuring Entity receives (i) the Performance Security in accordance with Sub-Clause 4.2 [Performance Security] and (ii) a guarantee in amounts and currencies equal to the a dvance payment. This guarantee shall be issued by a reputable bank or financial institutions elected by the Contractor and shall be in the form annexed to the Special Conditions or in another form approved by the Procuring Entity.
- The Contractor shall ensure that the guarantee is valid and enforceable until the advance payment has been repaid, but its amount shall be progressively reduced by the amount repaid by the Contractor as indicated in the Payment Certificates. If the terms of the guarantee specify its expiry date, and the advance payment has not been repaid by the date 30 days prior to the expiry date, the Contractor shall extend the validity of the guarantee until the advance payment has been repaid.
- Unless stated otherwise in **the Special Conditions of Contract**, the advance payment shall be repaid through percentage deductions from the interim payments determined by the Architect in accordance with Sub-Clause 14.6 [Issue of Interim Payment Certificates], as follows:
 - a) Deductions shall commence in the next interim Payment Certificate following that in which the total of all certified interim payments (excluding the advance payment and deductions and repayments of retention) exceeds 30 percent (30%) of the Accepted Contract Amount less Provisional Sums; and
 - b) deductions shall be made at the amortization rate stated in the **Special Conditions of Contract** of the amount of each Interim Payment Certificate (excluding the advance payment and deductions for its repayments as well as deductions for retention money) in the currencies and proportions of the advance payment until such time as the advance payment has been repaid; provided that the advance payment shall be completely repaid prior to the time when 90 percent (90%) of the Accepted Contract Amount less Provisional Sums has been certified for payment.
- 1426 If the advance payment has not been repaid prior to the issue of the Taking-Over Certificate for the Works or prior to termination under Clause 15 [Termination by Procuring Entity], Clause 16 [Suspension and Termination by Contractor] or Clause 19 [Force Majeure] (as thec ase may be), the whole of the balance then outstanding shall immediately become due and in case of termination under Clause 15 [Termination by Procuring Entity], except for Sub-Clause 14.2.7 [Procuring Entity's Entitlement to Termination for Convenience], payable by the Contractor to the Procuring Entity.

143 Application for Interim Payment Certificates

143.1 The Contractor shall submit a Statement (in number of copies indicated in the **Special Conditions of Contract**) to the Architect after the end of each month, in aform approved by the Engineer, showing in detail

the amounts to which the Contractor considers itself to be entitled, together with supporting documents which shall include there porton the progress during this month in accordance with Sub-Clause4.21 [Progress Reports].

- 14.32 The Statement shall include the following items, as applicable, which shall be expressed in the various currencies in which the Contract Price is payable, in the sequence listed:
 - a) the estimated contract value of the Works executed and the Contractor's Documents produced up to the end of the month (including Variations but excluding items described in sub-paragraphs (b) to (g) below);
 - b) any amounts to be added and deducted for changes in legislation and changes in cost, in accordance with Sub-Clause 13.7 [Adjustments for Changes in Legislation] and Sub-Clause 13.8 [Adjustments for Changes in Cost];
 - c) any amount to be deducted for retention, calculated by applying the percentage of retention stated in the Special Conditions of Contract to the total of the above amounts, until the amount so retained by the Procuring Entity reaches the limit of Retention Money (if any) stated in the Special Conditions of Contract;
 - d) any amounts to be added for the advance payment and (if more than one instalment) and to be deducted for its repayments in accordance with Sub-Clause 14.2 [Advance Payment];
 - e) any amounts to be added and deducted for Plant and Materials in accordance with Sub-Clause 14.5 [Plant and Materials intended for the Works];
 - f) any other additions or deductions which may have become due under the Contractor otherwise, including those under Clause 20 [Claims, Disputes and Arbitration]; and
 - g) the deduction of amounts certified in all previous Payment Certificates.

144 Schedule of Payments

- I fthe Contract includes a schedule of payments specifying the instalments in which the Contract Price will be paid, then unless otherwise stated in this schedule:
 - a) The instalments quoted in this schedule of payments shall be the estimated contract values for the purposes of sub-paragraph (a) of Sub-Clause 14.3 [Application for Interim Payment Certificates];
 - b) Sub-Clause 14.5 [Plant and Materials intended for the Works] shall not apply; and
 - c) If these instalments are not defined by reference to the actual progress achieved in executing the Works, and if actual progress is found to be less or more than that on which this schedule of payments was based, then the Architect may proceed in accordance with Sub-Clause 3.5 [Determinations] to agree or determine revised instalments, which shall take account of the extent to which progress is less or more than that on which the instalments were previously based.
- 14.42 If the Contract does not include a schedule of payments, the Contractor shall submit non-binding estimates of the payments which he expects to become due during each quarterly period. The first estimate shall be submitted within 42 days after the Commencement Date. Revised estimates shall be submitted at quarterly intervals, until the Taking-Over Certificate has been issued for the Works.

145 Plant and Materials intended for the Works

- 14.5.1 If this Sub-Clause applies, Interim Payment Certificates shall include, under sub-paragraph (e) of Sub-Clause 14.3, (i) an amount for Plant and Materials which have been sent to the Site for incorporation in the Permanent Works, and (ii) a reduction when the contract value of such Plant and Materials is included as part of the Permanent Works under sub-paragraph (a) of Sub-Clause 14.3 [Application for Interim Payment Certificates].
- 1452 If the lists referred to in sub-paragraphs (b)(i) or (c)(i) below are not included in the Schedules, this Sub-Clause shall not apply.
- 1453 The Architect shall determine and certify each addition if the following conditions a resatisfied:
 - a) The Contractor has:
 - i) kept satisfactory records (including the orders, receipts, Costs and use of Plant and Materials) which are available for inspection, and
 - (ii) submitted statement of the Cost of acquiring and delivering the Plant and Materials to the Site, supported by satisfactory evidence;

and either:

- b) the relevant Plant and Materials:
 - i) are those listed in the Schedules for payment when shipped,
 - ii) have been shipped to Kenya, enroute to the Site, in accordance with the Contract; and
 - iii) are described in a clean shipped bill of lading or other evidence of shipment, which has been submitted to the Architect together with evidence of payment of freight and insurance, any other documents reasonably required, and a bank guarantee in a form and issued by an entity approved by the Procuring Entity in amounts and currencies equal to the amount due under this Sub-Clause: this guarantee may be in a similar form to the form referred to in Sub-Clause14.2 [Advance Payment] and shall be valid until the Plant and Materials are properly stored on Site and protected against loss, damage or deterioration; or
- c) the relevant Plant and Materials:
 - i) are those listed in the Schedules for payment when delivered to the Site, and
 - ii) have been delivered to and are properly stored on the Site, are protected against loss, damage or deterioration and appear to be in accordance with the Contract.
- 145.4 The additional amount to be certified shall be the equivalent of eighty percent (80%) of the Architect determination of the cost of the Plant and Materials (including delivery to Site), taking account of the documents mentioned in this Sub-Clause and of the contract value of the Plant and Materials.
- The currencies for this additional amount shall be the same as those in which payment will become due when the contract value is included under sub-paragraph (a) of Sub-Clause 14.3 [Application for Interim Payment Certificates]. At that time, the Payment Certificate shall include the applicable reduction which shall be equivalent to, and in the same currencies and proportions as, this additional amount for the relevant Plant and Materials.

14.6 Issue of Interim Payment Certificates

- No amount will be certified or paid until the Procuring Entity has received and approved the Performance Security. Thereafter, the Architect shall, within 30 days after receiving a Statement and supporting documents, deliver to the Procuring Entity and to the Contractor an Interim Payment Certificate which shall state the amount which the Architect fairly determines to be due, with all supporting particulars for any reduction or withholding made by the Architect on the Statemen tif any.
- However, prior to issuing the Taking-Over Certificate for the Works, the Architect shall not be bound to issue an Interim Payment Certificate in an amount which would (after retention and other deductions) be less than the minimum amount of Interim Payment Certificates (if any) stated in the Special Conditions of Contract. In this event, the Architect shall give notice to the Contractor accordingly.
- 14.63 An Interim Payment Certificate shall not be withheld for any other reason, although:
 - a) if anything supplied or work done by the Contractor is not in accordance with the Contract, the cost of rectification or replacement may be withheld until rectification or replacement has been completed; and/or
 - b) if the Contractor was or is failing to perform any work or obligation in accordance with the Contract, and had been so notified by the Engineer, the value of this work or obligation may be withheld until the work or obligation has been performed.
- 4.6.4 The Architect may in any Payment Certificate make any correction or modification that should properly be made to any previous Payment Certificate. A Payment Certificate shall not be deemed to indicate the Architect acceptance, approval, consent or satisfaction.

14.7 Payment

- 14.7.1 The Procuring Entity shall pay to the Contractor:
 - a) The advance payment shall be paid within 60 days after signing of the contract by both parties or within 60 days after receiving the documents in accordance with Sub-Clause 4.2 [Performance Security] and Sub-Clause 14.2 [Advance Payment], which ever is later;
 - b) The amount certified in each Interim Payment Certificate within 60 days after the Architect Issues Interim Payment Certificate; and
 - c) the amount certified in the Final Payment Certificate within 60 days after the Procuring Entity Issues Interim Payment Certificate; or after determination of any disputed amount shown in the Final Statement

14.72 Payment of the amount due in each currency shall be made into the bank account, nominated by the Contractor, in the payment country (forth is currency) specified in the Contract.

14.8 Delayed Payment

- 14.8.1 If the Contractor does not receive payment in accordance with Sub-Clause 14.7 [Payment], the Contractor shall be entitled to receive financing charges (simple interest) monthly on the amount unpaid during the period of delay. This period shall be deemed to commence on the date for payment specified in Sub-Clause 14.7 [Payment], irrespective (in the case of its sub-paragraph (b) of the date on which any Interim Payment Certificate is is sub-paragraph.
- 14.82 These financing charges shall be calculated at the annual rate of three percentage points above the mean rate of the Central Bank in Kenya of the currency of payment, or if not available, the inter bank offered rate, and shall be paid in such currency.
- 14.8.3 The Contractor shall be entitled to this payment without formal notice and certification, and without prejudice to any other right or remedy.

14.9 Payment of Retention Money

- When the Taking-Over Certificate has been issued for the Works, the first half of the Retention Money shall be certified by the Architect for payment to the Contractor. If a Taking-Over Certificate is issued for a Section or part of the Works, a proportion of the Retention Money shall be certified and paid. This proportion shall behalf (50%) of the proportion calculated by dividing the estimated contract value of the Section or part, by the estimated final Contract Price.
- 14.9.2 Promptly after the latest of the expiry dates of the Defects Liability Periods, the outstanding balance of the Retention Money shall be certified by the Architect for payment to the Contractor. If a Taking-Over Certificate was issued for a Section, a proportion of the second half of the Retention Money shall be certified and paid promptly after the expiry date of the Defects Notification Period for the Section. This proportion shall behalf (50%) of the proportion calculated by dividing the estimated contract value of the Section by the estimated final Contract Price.
- 14.9.3 However, if any work remains to be executed under Clause 11 [Defects Liability], the Architects hall be entitled to withhold certification of the estimated cost of this work until it has been executed.
- 14.9.4 When calculating these proportions, no account shall be taken of any adjustments under Sub-Clause 13.7 [Adjustments for Changes in Legislation] and Sub-Clause 13.8 [Adjustments for Changes in Cost].
- 14.95 Unless otherwise stated in the Special Conditions, when the Taking-Over Certificate has been issued for the Works and the first half of the Retention Money has been certified for payment by the Engineer, the Contractor shall be entitled to substitute a Retention Money Security guarantee, in the form annexed to the Special Conditions or in another form approved by the Procuring Entity and issued by a reputable bank or financial institution selected by the Contractor, for the second half of the Retention Money.
- 14.9.6 The Procuring Entity shall return the Retention Money Security guarantee to the Contractor within 14 days after receiving a copy of the Completion Certificate.

14.10 Statement at Completion

- 14.10.1 Within 84 days after receiving the Taking-Over Certificate for the Works, the Contractor shall submit to the Architect three copies of a Statement at completion with supporting documents, in accordance with Sub-Clause 14.3 [Application for Interim Payment Certificates], showing:
 - a) the value of all work done in accordance with the Contract up to the date stated in the Taking-Over Certificate for the Works,
 - b) any further sums which the Contractor considers to be due, and
 - c) an estimate of any other amounts which the Contractor considers will become due to him under the Contract. Estimated amounts shall be shown separately in this Statement at completion.

14.10.2 The Architect shall then certify in accordance with Sub-Clause 14.6 [Issue of Interim Payment Certificates].

14.11 Application for Final Payment Certificate

- 14.11.1 Within 60 days after receiving the Completion Certificate, the Contractor shall submit, to the Engineer, six copies of a draft final statement with supporting documents showing in detail in a form approved by the Engineer:
 - a) The value of all work done in accordance with the Contract, and
 - b) Any further sums which the Contractor considers to be due to him under the Contractor otherwise.
- 14.11.2 If the Architect disagrees with or cannot verify any part of the draft final statement, the Contractor shall submit such further information as the Architect may reasonably require within 30 days from receipt of said draft and shall make such changes in the draft as may be agreed between them. The Contractor shall then prepare and submit to the Architect the final statement as agreed. This agreed statement is referred to in these Conditions as the "Final Statement".
- 14.11.3 However, if, following discussions between the Architect and the Contractor and any changes to the draft final statement which are agreed, it be comes evident that a dispute exists, the Architect shall deliver to the Procuring Entity (with a copy to the Contractor) an Interim Payment Certificate for the agreed parts of the draft final statement. Thereafter, if the dispute is finally resolved under Sub-Clause 20.4 [Obtaining Dispute Board's Decision] or Sub-Clause 20.5 [Amicable Settlement], the Contractor shall then prepare and submit to the Procuring Entity (with a copy to the Engineer) a Final Statement.

14.12 Discharge

When submitting the Final Statement, the Contractor shall submit a discharge which confirms that the total of the Final Statement represents full and final settlement of all moneys due to the Contractor under or in connection with the Contract. This discharge may state that it becomes effective when the Contractor has received the Performance Security and the out standing balance of this total, in which event the discharge shall be effective on such date.

14.13 Issue of Final Payment Certificate

- 14.13.1 Within 30days after receiving the Final Statement and discharge in accordance with Sub-Clause 14.11 [Application for Final Payment Certificate] and Sub-Clause 14.12 [Discharge], the Architect shall deliver, to the Procuring Entity and to the Contractor, the Final Payment Certificate which shall state:
 - a) The amount which he fairly determines is finally due, and
 - b) After giving credit to the Procuring Entity for all amounts previously paid by the Procuring Entity and for all sums to which the Procuring Entity is entitled, the balance (if any) due from the Procuring Entity to the Contractor or from the Contractor to the Procuring Entity, as the case may be.
- 14.13.2 If the Contractor has not applied for a Final Payment Certificate in accordance with Sub-Clause 14.11 [Application for Final Payment Certificate] and Sub-Clause 14.12 [Discharge], the Architect shall request the Contractor to do so. If the Contractor fails to submit an application within a period of 30 days, the Architect shall issue the Final Payment Certificate for such amount as he fairly determines to be due.

14.14 Cessation of Procuring Entity's Liability

- 14.14.1 The Procuring Entity shall not be liable to the Contractor for any matter or thing under or in connection with the Contract or execution of the Works, except to the extent that the Contractor shall have included an amount expressly for it:
 - a) in the Final Statement and also,
 - b) (except for matters or things arising after the issue of the Taking-Over Certificate for the Works) in the Statement at completion described in Sub-Clause 14.10 [Statement at Completion].
- 14.14.2 However, this Sub-Clause shall not limit the Procuring Entity's liability under his in demnification obligations, or the Procuring Entity's liability in any case of fraud, deliberate default or reckless misconduct by the Procuring Entity.

14.15 Currencies of Payment

The Contract Price shall be paid in the currency or currencies named in the Schedule of Payment Currencies. If more than one currency is so named, payments shall be made as follows:

- a) If the Accepted Contract Amount was expressed in Local Currency only:
 - i) the proportions or amounts of the Local and Foreign Currencies, and the fixed rates of exchange to be used for calculating the payments, shall be as stated in the Schedule of Payment Currencies, except as otherwise agreed by both Parties;
 - ii) payments and deductions under Sub-Clause 13.5 [Provisional Sums] and Sub-Clause 13.7 [Adjustments for Changes in Legislation] shall be made in the applicable currencies and proportions; and
 - iii) otherpaymentsanddeductions under sub-paragraphs (a) to (d) of Sub-Clause 14.3 [Application for Interim Payment Certificates] shall be made in the currencies and proportions specified in sub-paragraph (a) (i) above;
- b) payment of the damages specified in the Special Conditions of Contract, shall be made in the currencies and proportions specified in the Schedule of Payment Currencies;
- c) other payments to the Procuring Entity by the Contractor shall be made in the currency in which the sum was expended by the Procuring Entity, or in such currency as may be agreed by both Parties;
- d) if any amount payable by the Contractor to the Procuring Entity in a particular currency exceeds the sum payable by the Procuring Entity to the Contractor in that currency, the Procuring Entity may recover the balance of this amount from the sums otherwise payable to the Contractor in other currencies; and
- e) if no rates of exchange are stated in the Schedule of Payment Currencies, they shall be those prevailing on the Base Date and determined by the Central Bank of Kenya.

15. TERMINATION BY PROCURING ENTITY

15.1 Notice to correct any defects or failures

If the Contractor fails to carry out any obligation under the Contract, the Architect may by notice require the Contractor to make good the failure and to remedy it within 30 days.

15.2 Termination by Procuring Entity

- 152.1 The Procuring Entity shall be entitled to terminate the Contract if the Contractor breaches the contract based on following circumstances which shall include but not limited to:
 - a) fails to comply with Sub-Clause 4.2 [Performance Security] or with a notice under Sub-Clause 15.1 [Notice to Correct],
 - b) abandons the Works or otherwise plainly demonstrates the intention not to continue performance of his obligations under the Contract,
 - c) without reasonable excuse fails:
 - i) to proceed with the Works in accordance with Clause 8 [Commencement, Delays and Suspension], or
 - ii) to comply with a notice issued under Sub-Clause 7.5 [Rejection] or Sub-Clause 7.6 [Remedial Work], within 30 days after receiving it,
 - d) subcontracts the major part or whole of the Works or assigns the Contract without the consent of the Procuring Entity,
 - e) becomes bankrupt or insolvent, goes into liquidation, has a receiving or administration order made against him, compounds with his creditors, or carries on business under a receiver, trustee or manager for the benefit of his creditors, or if any act is done or event occurs which (under applicable Laws) has a similar effect to any of theseacts or events, or
 - f) gives or offers to give (directly or indirectly) to any person any bribe, gift, gratuity, commission or other thing of value, as an induce mentor reward:
 - i) for doing or for bearing to do any action in relation to the Contract, or
 - ii) for showing or for bearing to show favor or disfavor to any person in relation to the Contract, or
 - iii) if any of the Contractor's Personnel, agents or Subcontractors gives or offers to give (directly or indirectly) to any person any such induce mentor reward as is described in this sub-paragraph (f). However, lawful inducements and rewards to Contractor's Personnel shall not entitle termination, or
 - g) If the contract or repeatedly fails to remedy delivers defective work,

- h) based on reasonable evidence, has engaged in Fraud and Corruption as defined in paragraph 2.2 of the Appendix B to these General Conditions, incompeting for or in executing the Contract.
- In any of these events or circumstances, the Procuring Entity may, upon giving 14 days' notice to the Contractor, terminate the Contract and expel the Contractor from the Site. However, in the case of subparagraph (e) or (f) or (g) or (h), the Procuring Entity may by notice terminate the Contract immediately.
- 1523 The Procuring Entity's election to terminate the Contract shall not prejudice any other rights of the Procuring Entity, under the Contractor otherwise.
- 15.24 The Contractor shall then leave the Site and deliver any required Goods, all Contractor's Documents, and other design documents made by or for him, to the Engineer. However, the Contractor shall use his best efforts to comply immediately with any reasonable instructions included in the notice (i) for the assignment of any subcontract, and (ii) for the protection of life or property or for the safety of the Works.
- After termination, the Procuring Entity may complete the Works and/ or arrange for any other entities to do so. The Procuring Entity and these entities may then use any Goods, Contractor's Documents and other design documents made by or on behalf of the Contractor.
- The Procuring Entity shall then give notice that the Contractor's Equipment and Temporary Works will be released to the Contractor at or near the Site. The Contractor shall promptly arrange their removal, at the risk and cost of the Contractor. However, if by this time the Contractor has failed to make a payment due to the Procuring Entity, these items may be sold by the Procuring Entity in order to recover this payment. Any balance of the proceeds shall then be paid to the Contractor.

153 Valuation at Date of Termination

Assoon as practicable after a notice of termination under Sub-Clause 15.2 [Termination by Procuring Entity] has taken effect, the Architect shall proceed in accordance with Sub-Clause 3.5 [Determinations] to agree or determine the value of the Works, Goods and Contractor's Documents, and any other sums due to the Contractor for work executed in accordance with the Contract.

15.4 Payment after Termination

After a notice of termination under Sub-Clause 15.2 [Termination by Procuring Entity] has taken effect, the Procuring Entity may:

- a) Proceed in accordance with Sub-Clause 2.5 [Procurin Entity's Claims],
- b) withhold further payments to the Contractor until the costs of execution, completion and remedying of any defects, damages for delay in completion (if any), and all other costs incurred by the Procuring Entity, have been established, and/ or
- c) recover from the Contractor any losses and damages incurred by the Procuring Entity and any extra costs of completing the Works, after allowing for any sum due to the Contractor under Sub-Clause 15.3 [Valuation at Date of Termination]. After recovering any such losses, damages and extra costs, the Procuring Entity shall pay any balance to the Contractor.

155 Procuring Entity's Entitlement to Termination for Convenience

The Procuring Entity shall be entitled to terminate the Contract, at any time at the Procuring Entity's convenience, by giving notice of such termination to the Contractor. The termination shall take effect 30 days after the later of the dates on which the Contractor receives this notice or the Procuring Entity returns the Performance Security. The Procuring Entity shall not terminate the Contract under this Sub-Clausein order to execute the Works itself or to arrange for the Works to be executed by another contractor or to avoid a termination of the Contract by the Contractor under Clause 16.2 [Termination by Contractor]. After this termination, the Contractor shall proceed in accordance with Sub-Clause 16.3 [Cessation of Work and Removal of Contractor's Equipment] and shall be paid in accordance with Sub-Clause 16.4 [Payment on Termination].

15.6 Fraud and Corruption

The Contractor shall ensure compliance with the Kenya Government's Anti-Corruption Laws and its prevailing sanctions.

15.7 Corrupt gifts and payments of commission

15.7.1 The Contractor shall not;

- a) Offer or give or agree to give to any person in the service of the Procuring Entity any gift or consideration of any kind as an inducement or reward for doing or for bearing to door for having done or for borne to do any act in relation to the obtaining or execution of this or any other Contract for the Procuring Entity or for showing or for bearing to show favor or disfavor to any person in relation to this or any other contract for the Procuring Entity.
- b) Enter into this or any other contract with the Procuring Entity in connection with which commission has been paid or agreed to be paid by him or on his behalf or to his knowledge, unless before the Contract is made particulars of any such commission and of the terms and conditions of any agreement for the payment there of have been disclosed in writing to the Procuring Entity.
- 15.72 Any breach of this Condition by the Contractor or by anyone employed by him or acting on his behalf (whether with or without the knowledge of the Contractor) shall be an offence under the provisions of the Public Procurement and Asset Disposal Act (2015) and the Anti-Corruption and Economic Crimes Act (2003) of the Laws of Kenya.

16 SUSPENSION AND TERMINATION BY CONTRACTOR

16.1 Contractor's Entitlement to Suspend Work

- 16.1.1 If the Architect fails to certify in accordance with Sub-Clause 14.6 [Issue of Interim Payment Certificates] or Sub-Clause 14.7 [Payment], or not receiving instructions that would enable the contractor to proceed with the works in accordance with the program, the Contractor may, after giving not less than 30 days' notice to the Procuring Entity, suspend work (or reduce the rate of work) unless and until the Contractor has received the Payment Certificate, reasonable evidence or payment, as the case may be and as described in the notice.
- 16.12 The Contractor's action shall not prejudice his entitlements to financing charges under Sub-Clause 14.8 [Delayed Payment] and to termination under Sub-Clause 16.2 [Terminationby Contractor].
- 16.13 If the Contractor subsequently receives such Payment Certificate, evidence or payment (as described in the relevant Sub-Clause and in the above notice) before giving a notice of termination, the Contractor shall resume normal working as soon as is reasonably practicable.
- 16.14 If the Contractor suffers delay and/ori neurs Cost as a result of suspending work (or reducing the rate of work) in accordance with this Sub-Clause, the Contractor shall give notice to the Architect and shall be entitled subject to Sub-Clause 20.1 [Contractor's Claims] to:
 - a) an extension of time for any such delay, if completion is or will be delayed, under Sub-Clause 8.4 [Extension of Time for Completion], and
 - b) payment of any such Cost-plus profit, which shall be included in the Contract Price.
- After receiving this notice, the Architect shall proceed in accordance with Sub-Clause 3.5 [Determinations] to agree or determine these matters.

163 Termination by Contractor

- 163.1 The Contractor shall be entitled to terminate the Contract if:
 - a) the Architect fails, within 60 days after receiving a Statement and supporting documents, to issue the relevant Payment Certificate,
 - the Contractor does not receive the amount due under an Interim Payment Certificate within 90 days after the expiry of the time stated in Sub-Clause 1 4.7 [Payment] within which payment is to be made (except for deductions in accordance with Sub-Clause 2.5 [Procuring Entity's Claims]),
 - c) the Procuring Entity substantially fails to perform his obligations under the Contract in such manner as to materially and adversely affect the economic balance of the Contract and/or the ability of the Contractor to perform the Contract,
 - d) a prolonged suspension affects the whole of the Works as described in Sub-Clause 8.11 [Prolonged Suspension], or
 - e) the Procuring Entity becomes bankrupt or insolvent, goes into liquidation, has a receiving or administration order made against him, compounds with his creditors, or carries on business under a receiver, trustee or manager for the benefit of his creditors, or if any act is done or event occurs which (under applicable Laws) has a similar effect to any of these acts or events.

- f) the Contractor does not receive the Architect instruction recording the agreement of both Parties on the fulfilment of the conditions for the Commencement of Works under Sub-Clause 8.1 [Commencement of Works].
- In any of these events or circumstances, the Contractor may, upon giving 14 days' notice to the Procuring Entity, terminate the Contract. However, in the case of sub-paragraph (f) or (g), the Contractor may by notice terminate the Contract immediately.
- 1633 The Contractor's election to terminate the Contract shall not prejudice any other rights of the Contractor, under the Contractor otherwise.

164 Cessation of Work and Removal of Contractor's Equipment

After a notice of termination under Sub-Clause 15.5 [Procuring Entity's Entitlement to Termination for Convenience], Sub-Clause 16.2 [Termination by Contractor] or Sub-Clause 19.6 [Optional Termination, Payment and Release] has taken effect, the Contractor shall promptly:

- a) cease all further work, except for such work as may have been instructed by the Architect for the protection of life or property or for the safety of the Works,
- b) hand over Contractor's Documents, Plant, Materials and other work, for which the Contractor has received payment, and
- c) remove all other Goods from the Site, except as necessary for safety, and leave the Site.

165 PaymentonTermination

After a notice of termination under Sub-Clause 16.2 [Termination by Contractor] has taken effect, the Procuring Entity shall promptly:

- a) Return the Performance Security to the Contractor,
- b) pay the Contractor in accordance with Sub-Clause 19.6 [Optional Termination, Payment and Release], and
- c) pay to the Contractor the amount of any loss or damage sustained by the Contractor as a result of this termination.

17. RISK AND RESPONSIBILITY

17.1 Indemnities

- 17.1.1 The Contractor shall indemnify and hold harmless the Procuring Entity, the Procuring Entity's Personnel, and their respective agents, against and from all claims, damages, losses and expenses (including legal fees and expenses) in respect of:
 - a) Bodily injury, sickness, disease or death, of any person what so ever arising outo for in the course of or by reason of the Contractor's design (if any), the execution and completion of the Works and the remedying of any defects, unless attributable to any negligence, willful actor breach of the Contract by the Procuring Entity, the Procuring Entity's Personnel, or any of their respective agents, and
 - b) damage to or loss of any property, real or personal (other than the Works), to the extent that such damage or loss arises out of or in the course of or by reason of the Contractor's design (if any), the execution and completion of the Works and the remedying of any defects, unless and to the extent that any such damage or loss is attributable to any negligence, willful act or breach of the Contract by the Procuring Entity, the Procuring Entity's Personnel, their respective agents, or anyone directly or indirectly employed by any of them.
- 17.12 The Procuring Entity shall indemnify and hold harmless the Contractor, the Contractor's Personnel, and their respective agents, against and from all claims, damages, losses and expenses (including legal fees and expenses) in respect of (1) bodily injury, sickness, disease or death, which is attributable to any negligence, willful act or breach of the Contract by the Procuring Entity, the Procuring Entity's Personnel, or any of their respective agents, and (2) the matters for which liability may be excluded from insurance cover, as described in sub-paragraphs (d)(i), (ii) and (iii) of Sub-Clause 18.3 [Insurance Against Injury to Persons and Damage to Property], unless and to the extent that any such damage or loss is attributable to any negligence, willful actor breach of the Contract by the contractor, the contractor's Personnel, their respective agents, or anyone directly or indirectly employed by any of them.

17.2 Contractor's Care of the Works

172.1 The Contractor shall take full responsibility for the care of the Works and Goods from the Commencement

Date until the Taking-Over Certificate is issued (or is deemed to be issued under Sub-Clause 10.1 [Taking Over of the Works and Sections]) for the Works, when responsibility for the care of the Works shall pass to the Procuring Entity. If a Taking-Over Certificate is issued (or is so deemed to be issued) for any Section or part of the Works, responsibility for the care of the Section or part shall then pass to the Procuring Entity.

- After responsibility has accordingly passed to the Procuring Entity, the Contractor shall take responsibility for the care of any work which is outstanding on the date stated in a Taking-Over Certificate, until this outstanding work has been completed.
- If any loss or damage happens to the Works, Goods or Contractor's Documents during the period when the Contractorisresponsible for their care, from any cause not listed in Sub-Clause 17.3 [Procuring Entity's Risks], the Contractor shall rectify the loss or damage at the Contractor's risk and cost, so that the Works, Goods and Contractor's Documents conform with the Contract.
- 1724 The Contractor shall be liable for any loss or damage caused by any actions performed by the Contractor after a Taking-Over Certificate has been issued. The Contractor shall also be liable for any loss or damage which occurs after a Taking-Over Certificate has been issued and which arose from a previous event for which the Contractor was liable.

17.3 Procuring Entity's Risks

The risks referred to in Sub-Clause 17.4 [Consequences of Procuring Entity's Risks] below, in so far as they directly affect the execution of the Works in Kenya, are:

- a) War hostilities (whether war be declared or not),
- b) rebellion, riot, commotion or disorder, terrorism, sabotage by persons other than the Contractor's Personnel,
- c) explosive materials, ionizing gradiation or contamination by radio-activity, except as may be attributable to the Contractor's use of such explosives, radiation or radio-activity,
- d) pressure waves caused by aircraft or other aerial devices traveling at sonic or supersonic speeds,
- e) use or occupation by the Procuring Entity of any part of the Permanent Works, except as may be specified in the Contract,
- f) design of any part of the Works by the Procuring Entity's Personnel or by others for whom the Procuring Entity is responsible, and
- g) any operation of the forces of nature which is Unforeseeable or against which an experienced contractor could not reasonably have been expected to have taken adequate preventive precautions.

17A Consequences of Procuring Entity's Risks

- 17.4.1 If and to the extent that any of the risks listed in Sub-Clause 17.3 above results in loss or damage to the Works, Goods or Contractor's Documents, the Contractor shall promptly give notice to the Architect and shall rectify this loss or damage to the extent required by the Engineer.
- 17.42 If the Contractor suffers delay and/ or incurs Cost from rectifying this loss or damage, the Contractor shall give a further notice to the Architect and shall be entitled subject to Sub-Clause 20.1 [Contractor's Claims] to:
- (a) An extension of time for any such delay, if completion is or will be delayed, under Sub-Clause 8.4 [Extension of TimeforCompletion], and
- (b) paymentofany such Cost, which shall be included in the Contract Price. In the case of sub-paragraphs (e)and (g) of Sub-Clause 17.3 [Procuring Entity's Risks], Accrued Costs shall be payable.
- 17.43 After receiving this further notice, the Architect shall proceed in accordance with Sub-Clause 3.5 [Determinations] to agree or determine these matters.

175 Intellectual and Industrial Property Rights

- 175.1 In this Sub-Clause, "infringement" shall refer to an infringement (or alleged infringement) of any patent, registered design, copyright, trade mark, trade name, trade secret or other intellectual or industrial property right relating to the Works; and "claim" shall refer to a claim (or proceedings pursuing a claim) alleging an infringement.
- Whenever a Party does not give notice to the other Party of any claim within 30 days of receiving the claim, the first Party shall be deemed to have waived any right to indemnity under this Sub-Clause.

- 1753 The Procuring Entity shall indemnify and hold the Contractor harmless against and from any claim alleging an infringement which is or was:
 - a) An un avoidable result of the Contractor's compliance with the Contract, or
 - b) A result of any Works be ingused by the Procuring Entity:
 - i) for a purpose other than that indicated by, or reasonably to be inferred from, the Contract, or
 - ii) in conjunction with anything not supplied by the Contractor, unless such use was disclosed to the Contractor prior to the Base Date or is stated in the Contract.
- 175.4 The Contractor shall indemnify and hold the Procuring Entity harmless again stand from any other claim which arises out of or in relation to (i) the manufacture, use, sale or import of any Goods, or (ii) any design for which the Contractor is responsible.
- IfaPartyisentitledtobeindemnified under this Sub-Clause, the indemnifying Party may (at its cost) conduct negotiations for the settlement of the claim, and any litigation or arbitration which may arise from it. The other Party shall, at the request and cost of the indemnifying Party, assist in contesting the claim. This other Party (and its Personnel) shall not make any admission which might be prejudicial to the indemnifying Party, unless the indemnifying Party failed to take over the conduct of any negotiations, litigation or arbitration upon being requested to do so by such other Party.
- 1756 For operation and maintenance of any plan to requipment installed, the contractor shall grant a non-exclusive and non-transferable license to the Procuring Entity under the patent, utility models ,or other intellectual rights owned by the contractor or a third party from whom the contract or has received the rights to grant sub-licenses and shall also grant to the Procuring Entity a non-exclusive and non-transferable rights (without the rights to sub-license) to use the know how and other technical information disclosed to the contract or under the contract. Nothing contained here-in shall be construed as transferring ownership of any patent, utility model, trademark, design, copy right, know-how or other intellectual rights from the contractor or any other third party to the Procuring Entity.

17.6 Limitation of Liability

- Neither Party shall be liable to the other Party for loss of use of any Works, loss of profit, loss of any contractor for any in director consequential loss or damage which may be suffered by the other Party in connection with the Contract, other than as specifically provided in Sub-Clause 8.7 [Delay Damages]; Sub-Clause 11.2 [Cost of Remedying Defects]; Sub-Clause 15.4 [Payment after Termination]; Sub-Clause 16.4 [Payment on Termination]; Sub-Clause 17.1 [Indemnities]; Sub-Clause 17.4(b) [Consequences of Procuring Entity's Risks] and Sub-Clause 17.5 [Intellectual and Industrial Property Rights].
- The total liability of the Contractor to the Procuring Entity, under or in connection with the Contract other than under Sub-Clause 4.19 [Electricity, Water and Gas], Sub-Clause 4.20 [Procuring Entity's Equipment and Free- Issue Materials], Sub-Clause 17.1 [Indemnities] and Sub-Clause 17.5 [Intellectual and Industrial Property Rights], shall not exceed the sum resulting from the application of a multiplier (less or greater than one) to the Accepted Contract Amount, as stated in **the Special Conditions of Contract**, or (if such multiplier or other sum is not so stated) the Accepted Contract Amount.
- 17.63 This Sub-Clause shall not limit liability in any case of fraud, deliberate default or reckless misconduct by the defaulting Party.

17.7 Use of Procuring Entity's Accommodation/Facilities

- 17.7.1 The Contractor shall take full responsibility for the care of the Procuring Entity provided accommodation and facilities, if any, as detailed in the Specification, from the respective dates of hand-over to the Contractor until cessation of occupation (where hand-over or cessation of occupation may take place after the date stated in the Taking-Over Certificate for the Works).
- 17.72 If any loss or damage happens to any of the above items while the Contractor is responsible for their care arising from any cause whatsoever other than those for which the Procuring Entity is liable, the Contractor shall, at his own cost, rectify the loss or damage to the satisfaction of the Engineer.

18 INSURANCE

18.1 General Requirements for Insurances

18.1.1 In this Clause, "insuring Party" means, for each type of insurance, the Party responsible for effecting and maintaining the insurance specified in the relevant Sub-Clause.

- 18.1.2 Wherever the Contractor is the insuring Party, each insurance shall be effected with insurers and in terms approved by the Procuring Entity. These terms shall be consistent with any terms agreed by both Parties before the date of the Letter of Acceptance. This agreement of terms shall take precedence over the provisions of this Clause.
- 18.13 Wherever the Procuring Entity is the insuring Party, each insurance shall be effected with insurers and in terms acceptable to the Contractor. These terms shall be consistent with any terms agreed by both Parties before the date of the Letter of Acceptance. This agreement of terms shall take precedence over the provisions of this Clause.
- 18.14 If a policy is required to indemnify joint insured, the cover shall apply separately to each insured as though a separate policy had been issued for each of the joint insured. If a policy indemnifies additional joint insured, namely in addition to the insured specified in this Clause, (i) the Contractor shall act under the policy on behalf of these additional joint insured except that the Procuring Entity shall act for Procuring Entity's Personnel, (ii) additional joint insured shall not be entitled to receive payments directly from the insurer or to have any other direct dealings with the insurer, and (iii) the insuring Party shall require all additional joint insured to comply with the conditions stipulated in the policy.
- 18.15 Each policy insuring against loss or damage shall provide for payments to be made in the currencies required to rectify the loss or damage. Payments received from insurers shall be used for the rectification of the loss or damage.
- 18.1.6 The relevant insuring Party shall, within the respective periods stated in **the Special Conditions of Contract** (calculated from the Commencement Date), submit to the other Party:
 - a) Evidence that the insurances described in this Clause have been affected, and
 - b) copies of the policies for the insurances described in Sub-Clause 18.2 [Insurance for Works and Contractor's Equipment] and Sub-Clause 18.3 [Insurance against Injury to Persons and Damage to Property].
- 18.1.7 When each premium is paid, the insuring Party shall submit evidence of payment to the other Party. Whenever evidence or policies are submitted, the insuring Party shall also give notice to the Engineer.
- 18.18 Each Party shall comply with the conditions stipulated in each of the insurance policies. The insuring Party shall keep the insurers informed of any relevant changes to the execution of the Works and ensure that insurance is maintained in accordance with this Clause.
- 18.19 Neither Party shall make any material alteration to the terms of any insurance without the prior approval of the other Party. If an insurer makes (or at tempts to make) any alteration, the Party first notified by the insurer shall promptly give notice to the other Party.
- 18.1.10 If the insuring Party fails to effect and keep in force any of the insurances it is required to effect and maintain under the Contractor fails to provide satisfactory evidence and copies of policies in accordance with this Sub- Clause, the other Party may (at its option and without prejudice to any other right or remedy) effect insurance for the relevant coverage and pay the premiums due. The insuring Party shall pay the amount of these premiums to the other Party, and the Contract Price shall be adjusted accordingly.
- 18.1.11 Nothing in this Clause limits the obligations, liabilities or responsibilities of the Contractor or the Procuring Entity, under the other terms of the Contractor otherwise. Any amounts not insured or not recovered from the insurers shall be borne by the Contractor and/or the Procuring Entity.
- 18.1.12 Procuring Entity in accordance with these obligations, liabilities or responsibilities. However, if the insuring Party fails to effect and keep in force an insurance which is available and which it is required to effect and maintain under the Contract, and the other Party neither approves the omission nor effects insurance for the coverage relevant to this default, any moneys which should have been recoverable under this insurance shall be paid by the insuring Party.
- 18.1.13 Payments by one Party to the other Party shall be subject to Sub-Clause 2.5 [Procuring Entity's Claims] or Sub-Clause 20.1 [Contractor's Claims], as applicable.
- 18.1.14 The Contractor shall be entitled to place all insurance relating to the Contract (including, but not limited to the insurance referred to Clause 18) with insurers from any eligible source country.

182 Insurance for Works and Contractor's Equipment

- 18.2.1 The insuring Party shall insure the Works, Plant, Material sand Contractor's Documents for not less than the full reinstatement cost including the costs of demolition, removal of debris and professional fees and profit. This insurance shall be effective from the date by which the evidence is to be submitted under sub-paragraph (a) of Sub-Clause 18.1 [General Requirements for Insurances], until the date of issue of the Taking-Over Certificate for the Works.
- The insuring Party shall maintain this insurance to provide cover until the date of issue of the Performance Certificate, for loss or damage for which the Contractor is liable arising from a cause occurring prior to the issue of the Taking-Over Certificate, and for loss or damage caused by the Contractor in the course of any other operations (including those under Clause 11 [Defects Liability]).
- The insuring Party shall insure the Contractor's Equipment for not less than the full replacement value, including delivery to Site. For each item of Contractor's Equipment, the insurance shall be effective while it is being transported to the Site and until it is no longer required as Contractor's Equipment.
- 1824 Unless otherwise stated in the Special Conditions, insurances under this Sub-Clause:
 - a) Shal lbe effected and maintained by the Contractor as insuring Party,
 - b) shall be in the joint names of the Parties, who shall be jointly entitled to receive payments from the insurers, payments being held or allocated to the Party actually bearing the costs of rectifying the loss or damage,
 - c) shall cover all loss and damage from any cause not listed in Sub-Clause 17.3 [Procuring Entity's Risks],
 - d) shall also cover, to the extent specifically required in the tendering documents of the Contract, loss or damage to a part of the Works which is attributable to the use or occupation by the Procuring Entity of another part of the Works, and loss or damage from the risks listed in sub-paragraphs (c), (g) and (h)of Sub-Clause 17.3 [Procuring Entity's Risks], excluding (in each case) risks which are not insurable at commercially reasonable terms, with deductibles per occurrence of not more than the amount stated in the Special Conditions of Contract (if an amount is not so stated,t his sub-paragraph (d) shall not apply), and
 - e) may however exclude loss of, damage to, and reinstatement of:
 - a part of the Works which is in a defective condition due to a defect in its design, materials or workmanship (but cover shall include any other parts which are lost or damaged as a direct result of this defective condition and not as described in sub-paragraph (ii) below),
 - ii) apart of the Works which is lost or damaged inorder to reinstate any other part of the Works if this other part is in a defective condition due to a defect in its design, materials or workmanship,
 - iii) apart of the Works which has been taken over by the Procuring Entity, except to the extent that the Contractor is liable for the loss or damage, and
 - iv) Goods while they are not in Kenya, subject to Sub-Clause 14.5 [Plant and Materials intended for the Works].
- If, more than one year after the Base Date, the cover described in sub-paragraph (d) above ceases to be available at commercially reasonable terms, the Contractor shall (as insuring Party) give notice to the Procuring Entity, with supporting particulars. The Procuring Entity shall then (i) be entitled subject to Sub-Clause 2.5 [Procuring Entity's Claims] to payment of an amount equivalent to such commercially reasonable terms asthe Contractor should have expected to have paid for such cover, and (ii) be deemed, unless he obtains the cover at commercially reasonable terms, to have approved the omission under Sub-Clause 18.1 [General Requirements for Insurances].

183 Insurance against Injury to Persons and Damage to Property

- 183.1 The insuring Party shall insure against each Party's liability for any loss, damage, death or bodily injury which may occur to any physical property (except things insured under Sub-Clause 18.2 [Insurance for Works and Contractor's Equipment]) or to any person (except persons insured under Sub-Clause 18.4 [Insurance for Contractor's Personnel]), which may arise out of the Contractor's performance of the Contract and occurring before the issue of the Performance Certificate.
- This insurance shall be for a limit per occurrence of not less than the amount stated in **the Special Conditions of Contract**, with no limit on the number of occurrences. If an amount is not stated in the **Special Conditions of Contract**, this Sub-Clause shall not apply.
- 1833 Unless otherwise stated in the Special Conditions, the insurances specified in this Sub-Clause:
 - a) Shall be effected and maintained by the Contractor as insuring Party,

- b) shall be in the joint names of the Parties,
- c) shall be extended to cover liability for all loss and damage to the Procuring Entity's property (except things insured under Sub-Clause 18.2) arising out of the Contractor's performance of the Contract, and
- d) may however exclude liability to the extent that it arises from:
 - i) the Procuring Entity's right to have the Permanent Works executed on, over, under, in or
 - ii) through any land, and to occupy this land for the Permanent Works,
 - iii) damage which is an unavoidable result of the Contractor's obligations to execute the
 - iv) Works and remedy any defects, and
 - v) a cause listed in Sub-Clause 17.3 [Procuring Entity's Risks], except to the extent that cover is available at commercially reasonable terms.

184 Insurance for Contractor's Personnel

- 184.1 The Contractor shall effect and maintain insurance against liability for claims, damages, losses and expenses (including legal fees and expenses) arising from injury, sickness, disease or death of any person employed by the Contractor or any other of the Contractor's Personnel.
- The insurance shall cover the Procuring Entity and the Architect against liability for claims, damages, losses and expenses (including legal fees and expenses) arising from injury, sickness, disease or death of any person employed by the Contractoror any other of the Contractor's Personnel, except that this insurance may exclude losses and claims to the extent that they arise from any act or neglect of the Procuring Entity or of the Procuring Entity's Personnel.
- 18.4.3 The insurance shall be maintained in full force and effect during the whole time that these personnel are assisting in the execution of the Works. For a Subcontractor's employees, the insurance may be effected by the Subcontractor, but the Contractor shall be responsible for compliance with this Clause.

19. FORCE MAJEURE

19.1 Definition of Force Majeure

- 19.1.1 In this Clause, "Force Majeure" means an exceptional event or circumstance:
 - a) Which is beyond a Party's control,
 - b) Which such Party could not reasonably have provided against before entering into the Contract,
 - c) which, having arisen, such Party could not reasonably have avoided or over come, and
 - d) which is not substantially attributable to the other Party.
- 19.12 Force Majeure may include, but is not limited to, exceptional events or circumstances of the kind listed below, s olong as conditions (a) to (d) above are satisfied:
 - a) war, hostilities (whether war be declared or not), invasion, act of foreign enemies,
 - b) rebellion, terrorism, sabotage by persons other than the Contractor's Personnel, revolution, insurrection, military or usurped power, or civil war,
 - c) riot, commotion, disorder, strike or lock out by persons other than the Contractor's Personnel,
 - d) munitions of war, explosive materials, ionizing radiation or contamination by radio-activity, except as maybeattributabletotheContractor's use of such munitions, explosives, radiation or radio-activity, and
 - e) natural catastrophes such as earthquake, hurricane, typhoon or volcanic activity.

192 Notice of Force Majeure

- If a Party is or will be prevented from performing its substantial obligations under the Contract by Force Majeure, then it shall give notice to the other Party of the event or circumstances constituting the Force Majeure and shall specify the obligations, the performance of which is or will be prevented. The notice shall be given within 14 days after the Party became aware, or should have become aware, of the relevant event or circumstance constituting Force Majeure.
- 1922 The Party shall, having given notice, be excused performance of its obligations for so long as such Force Majeure prevents it from performing them.
- 1923 Not withstanding any other provision of this Clause, Force Majeure shall not apply to obligations of either Party to make payments to the other Party under the Contract.

193 Duty to Minimize Delay

Each Party shall at all times use all reasonable endeavors to minimize any delay in the performance of the Contract as a result of Force Majeure. A Party shall give notice to the other Party when it ceases to be affected

by the Force Majeure.

19.4 Consequences of Force Majeure

- 19.4.1 If the Contractor is prevented from performing his substantial obligations under the Contract by Force Majeure of which notice has been given under Sub-Clause 19.2 [Notice of Force Majeure], and suffers delay and/ or incurs Cost by reason of such Force Majeure, the Contractor shall be entitled subject to Sub-Clause 20.1 [Contractor's Claims] to:
 - a) an extension of time for any such delay, if completion is or will be delayed, under Sub-Clause 8.4 [Extension of Time for Completion], and
 - b) if the event or circumstance is of the kind described in sub-paragraphs (i) to (iv) of Sub-Clause 19.1 [Definition of Force Majeure] and, in sub-paragraphs (ii) to (iv), occurs in Kenya, payment of any such Cost, including the costs of rectifying or replacing the Works and/or Goods damaged or destroyed by Force Majeure, to the extent they are not indemnified through the insurance policy referred to in Sub-Clause18.2 [Insurance for Works and Contractor's Equipment].
- 19.42 After receiving this notice, the Architect shall proceed in a ccordance with Sub-Clause 3.5 [Determinations] to agree or determine these matters.

195 Force Majeure Affecting Subcontractor

If any Subcontractor is entitled under any contract or agreement relating to the Works to relief from force majeure on terms additional to or broader than those specified in this Clause, such additional or broader force majeure events or circumstances shall not excuse the Contractor's non-performance or entitle him to relief under this Clause.

19.6 Optional Termination, Payment and Release

- 196.1 If the execution of substantially all the Works in progress is prevented for a continuous period of 84 days by reason of Force Majeure of which notice has been given under Sub-Clause 19.2 [Notice of Force Majeure], or for multiple periods which total more than 140 days due to the same notified Force Majeure, then either Party may give to the other Party a notice of termination of the Contract. In this event, the termination shall take effect 7 days after the notice is given, and the Contractor shall proceed in accordance with Sub-Clause 16.3 [Cessation of Work and Removal of Contractor's Equipment].
- 19.62 Upon such termination, the Architect shall determine the value of the work done and issue a Payment Certificate which shall include:
 - a) theamountspayableforanyworkcarriedoutforwhichapriceisstatedintheContract;
 - b) the Cost of Plant and Materials ordered for the Works which have been delivered to the Contractor, or of which the Contractor is liable to accept delivery: this Plant and Materials shall become the property of (and be at the risk of) the Procuring Entity when paid for by the Procuring Entity, and the Contractor shall place the same at the Procuring Entity's disposal;
 - c) other Cost or liabilities which in the circumstances were reasonably and necessarily incurred by the Contractor in the expectation of completing the Works;
 - d) the Cost of removal of Temporary Works and Contractor's Equipment from the Site and the return of these items to the Contractor's works in his country (or to any other destination at no greater cost); and
 - e) the Cost of repatriation of the Contractor's staff and lab or employed wholly in connection with the Works at the date of termination.

19.7 Release from Performance

Not withstanding any other provision of this Clause, if any event or circumstance outside the control of the Parties (including, but not limited to, Force Majeure) arises which makes it impossible or unlawful for either or both Parties to fulfil its or their contractual obligations or which, under the law governing the Contract, entitles the Parties to be released from further performance of the Contract, then upon notice by either Party to the other Partyofsucheventorcircumstance:

- a) The Parties shall be discharged from further performance, without prejudice to the rights of either Party in respect of any previous breach of the Contract, and
- b) The sum payable by the Procuring Entity to the Contractor shall be the same as would have been payable under Sub-Clause 19.6 [Optional Termination, Payment and Release] if the Contract had been terminated under Sub-Clause 19.6.

20. SETTLEMENT OF CLAIMS AND DISPUTES

20.1 Contractor's Claims

- 20.1.1 If the Contractor considers itself to be entitled to any extension of the Time for Completion and/or any additional payment, under any Clause of these Conditions or otherwise in connection with the Contract, the Contractor shall give Notice to the Engineer, describing the event or circumstance giving rise to the claim. The notice shall be given as soon as practicable, and not later than 30 days after the Contractor became aware, or should have become aware, of the event or circumstance.
- 20.12 If the Contractor fails to give notice of a claim within such period of 30 days, the Time for Completion shall not be extended, the Contractor shall not be entitled to additional payment, and the Procuring Entity shall be discharged from all liability in connection with the claim. Otherwise, the following provisions of this Sub-Clause shall apply.
- 20.13 The Contractor shall also submit any other notices which are required by the Contract, and supporting particulars for the claim, all as relevant to such event or circumstance.
- 20.1.4 The Contractorshall keepsuch contemporary records as may be necessary to substantiate any claim, either on the Site or at an other location acceptable to the Engineer. Without admitting the Procuring Entity's liability, the Architect may, after receiving any notice under this Sub-Clause, monitor the record-keeping and/ or instruct the Contractor to keep further contemporary records. The Contractor shall permit the Architect to inspect all these records and shall (if instructed) submit copies to the Engineer.
- 20.15 Within 42days after the Contractor became aware (or should have become aware) of the event or circumstance giving rise to the claim, or within such other period as may be proposed by the Contractor and approved by the Engineer, the Contractor shall send to the Architect fully detailed claim which includes full supporting particulars of the basis of the claim and of the extension of time and/ or additional payment claimed. If the event or circumstance giving rise to the claim has a continuing effect:
 - a) This fully detailed claim shall be considered as interim;
 - b) The Contractor shall send further interim claims at monthly intervals, giving the accumulated delay and/ or amount claimed, and such further particulars as the Architect may reasonably require; and
 - c) The Contractor shall send a final claim within 30 days after the end of the effects resulting from the eventor circumstance, or within such other period as may be proposed by the Contractor and approved by the Engineer.
- 20.1.6 Within 42 days after receiving a Notice of a claim or any further particulars supporting a previous claim, or within such other period as may be proposed by the Architect and approved by the Contractor, the Architect shall respond with approval, or with disapproval and detailed comments. He may also request any necessary further particulars but shall nevertheless give his response on the principles of the claim within the above defined time period.
- 20.1.7 Within the above defined period of 42 days, the Architect shall proceed in accordance with Sub-Clause 3.5 [Determinations] to agree or determine (i) the extension (if any) of the Time for Completion (before or after its expiry) in accordance with Sub-Clause 8.4 [Extension of Time for Completion], and/or (ii) the additional payment (if any) to which the Contractor is entitled under the Contract.
- 20.18 Each Payment Certificate shall include such additional payment for any claim as has been reasonably substantiated as due under the relevant provision of the Contract. Unless and until the particulars supplied are sufficient to substantiate the whole of the claim, the Contractor shall only be entitled to payment for such part of the claim as he has been able to substantiate.
- 20.19 If the Architect does not respond within the time frame defined in this Clause, either Party may consider that the claim is rejected by the Architect and any of the Parties may refer the dispute for amicable settlement in accordance with Clause 20.3.
- 20.1.10 The requirements of this Sub-Clause are in addition to those of any other Sub-Clause which may apply to a claim. If the Contractor fails to comply with this or another Sub-Clause in relation to any claim, any extension of time and/ or additional payment shall take account of the extent (if any) to which the failure has prevented or prejudiced proper investigation of the claim, unless the claim is excluded under the second paragraph of this Sub-Clause 20.3.

20.2 Procuring Entity's Claims

- If the Procuring Entity considers itself to be entitled to any payment under any Clause of these Conditionsor otherwise in connection with the Contract, and/or to any extension of the Defects Notification Period, the Procuring Entity or the Architect shall give notice and particulars to the Contractor. However, notice is not required for payments due under Sub-Clause 4.19 [Electricity, Water and Gas], under Sub-Clause 4.20 [Procuring Entity's Equipment and Free-Issue Materials], or for other services requested by the Contractor.
- The notice shall be given as soon as practicable and no longer than 30 days after the Procuring Entity became aware, or should have become aware, of the event or circumstances giving rise to the claim. A notice relating to any extension of the Defects Notification Period shall be given before the expiry of such period.
- The particulars shall specify the Clause or other basis of the claim and shall include substantiation of the amount and/or extension to which the Procuring Entity considers itself to be entitled in connection with the Contract. The Architect shall then proceed in accordance with Sub-Clause 3.5 [Determinations] to agree or determine (i) the amount (if any) which the Procuring Entity is entitled to be paid by the Contractor, and/or (ii) the extension (if any) of the Defects Notification Period in accordance with Sub-Clause 11.3 [Extension of Defects Notification Period].
- This amount may be included as a deduction in the Contract Price and Payment Certificates. The Procuring Entity shall only be entitled to set off against or make any deduction from an amount certified in a Payment Certificate, or to otherwise claim against the Contractor, in accordance with this Sub-Clause.

203 Amicable Settlement

Where a notice of a claim has been given, both Parties shall attempt to settle the dispute amicably before the commencement of arbitration. However, unless both Parties agree otherwise, the Party giving a notice of a claim in accordance with Sub-Clause 20.1 above should move to commence arbitrationa fter 60 days from the day on which a notice of a claim was given, even if no attempt at an amicable settlement has been made.

20.4 Matters that may be referred to arbitration

Notwithstanding anything stated herein the following matters may be referred to arbitration before the practical completion of the Works or abandonment of the Works or termination of the Contract by either party:

- a) Whether or not the issue of an instruction by the Architect is empowered by these Conditions.
- b) Whether or not a certificate has been improperly withheld or is not in accordance with these Conditions.
- c) Any dispute arising in respect risks arising from matters referred to in Clause 17.3 and Clause 19.
- e) All other matters shall only be referred to arbitration after the completion or alleged completion of the Works or termination or alleged termination of the Contract, unless the Procuring Entity and the Contractor agree otherwise in writing.

205 Arbitration

- 205.1 Any claim or dispute between the Parties arising out of or in connection with the Contract not settled amicably in accordance with Sub-Clause 20.3 shall be finally settled by arbitration.
- No arbitration proceedings shall be commenced on any claim or dispute where notice of a claim or dispute has not been given by the applying party within ninety days of the occurrence or discovery of the matter or issue giving rise to the dispute.
- Not withstanding the issue of a notice as stated above, the arbitration of such a claim or dispute shall not commence unless an attempt has in the first instance been made by the parties to settle such claim or dispute amicably with or without the assistance of third parties. Proof of such attempt shall be required.
- 2054 The Arbitrator shall, without prejudice to the generality of his powers, have powers to direct such measurements, computations, tests or valuations as may in his opinion be desirable in order to determine the rights of the parties and assess and a ward any sums which ought to have been the subject of or included in any certificate.

- The Arbitrator shall, without prejudice to the generality of his powers, have powers to open up, review and revise any certificate, opinion, decision, requirement or notice and to determine all matters in dispute which shall be submitted to him in the same manner as if no such certificate, opinion, decision require mentor notice had been given.
- The arbitrators shall have full power to open up, review and revise any certificate, determination, instruction, opinion or valuation of the Engineer, relevant to the dispute. Nothing shall disqualify representatives of the Parties and the Architect from being called as a witness and giving evidence before the arbitrators on any matter whatsoever relevant to the dispute.
- Neither Party shall be limited in the proceedings before the arbitrators to the evidence, or to the reasons for dissatisfaction given in its Notice of Dissatisfaction.
- 205.7 Arbitration may be commenced prior to or after completion of the Works. The obligations of the Parties, and the Architect shall not be altered by reason of any arbitration being conducted during the progress of the Works.
- The terms of the remuneration of each or all the members of Arbitration shall be mutually agreed upon by the Parties when agreeing the terms of appointment. Each Party shall be responsible for paying one-half of this remuneration.

20.6 Arbitration with National Contractors

- 20.6.1 If the Contractis with national contractors, arbitration proceedings will be conducted in accordance with the Arbitration Laws of Kenya. In case of any claim or dispute, such claim or dispute shall be notified in writing by either party to the other with a request to submit it to arbitration and to concur in the appointment of an Arbitrator within thirty days of the notice. The dispute shall be referred to the arbitration and final decision of a person to be agreed between the parties. Failing agreement to concur in the appointment of an Arbitrator, the Arbitrator shall be appointed, on the request of the applying party, by the Chairman or Vice Chairman of any of the following professional institutions;
 - i) Architectural Association of Kenya
 - ii) Institute of Quantity Surveyors of Kenya
 - iii) Association of Consulting Engineers of Kenya
 - iv) Chartered Institute of Arbitrators (Kenya Branch)
 - v) Institution of Engineers of Kenya
- 20.62 The institution written to first by the aggrieved party shall take precedence over all other institutions.

20.7 Arbitration with Foreign Contractors

- 207.1 Arbitration with foreign contractors shall be conducted in accordance with the arbitration rules of the United Nations Commission on International Trade Law (UNCITRAL); or with proceedings administered by the International Chamber of Commerce (ICC) and conducted under the ICC Rules of Arbitration; by one or more arbitrators appointed in accordance with said arbitration rules.
- The place of arbitration shall be a location specified in the SCC; and the arbitration shall be conducted in the language for communications defined in Sub-Clause 1.4 [Law and Language].

20.8 Alternative Arbitration Proceedings

Alternatively, the Parties may refer the matter to the Nairobi Centre for International Arbitration (NCIA) which offers a neutral venue for the conduct of national and international arbitration with commitment to providing institutional support to the arbitral process.

20.9 Failureto Comply with Arbitrator's Decision

- 209.1 The award of such Arbitrator shall be final and binding up on the parties.
- In the even that a Party fails to comply with a final and binding Arbitrator's decision, then the other Party may, without prejudice to any other rights it may have, refer the matter to a competent court of law.

20.10 Contract operations to continue

Notwithstanding any reference to arbitration herein,

- 1.1.1 the parties shall continue to perform their respective obligations under the Contract unless they otherwise agree; and
- 1.12 the Procuring Entity shall pay the Contractor any monies due the Contractor.

Section IX - Special Conditions of Contract

The following Special Conditions shall supplement the GCC. Whenever there is a conflict, the provisions here in shall prevail over those in the GCC.

Conditions	Sub- Clause	Data
		Contract Data
Procuring Entity's name and address	Heading	Insert
Name and Reference No. of the Contract	Heading and 1.1	Insert
Engineers Name and address	Heading and 3.1.1	Insert
Contractor's Representative's name	4.3.1	[insert the name of the Contractor's Representative agreed by the Procuring Entity prior to Contract signature]
Key Personnel names Time for Completion	16.9.1	[insert the name of each Key Personnel agreed by the Procuring Entity prior to Contract signature] days If Sections are to be used, refer to Table: Summary of Sections below
Defects Notification Period	1.1	days
Sections	1.1	If Sections are to be used, refer to Table: Summary of Sections below
Electronic transmission systems Time for the Parties entering into a Contract Agreement	1.3 1.6	Within 30days
Commencement Date	8.1.1	
Time for access to the Site Architect Duties and Authority	2.1.1 3.1.6 (b) (ii)	No later than the Commencement Date, and not later thandays after Commencement Date Variations resulting in an increase of the Accepted Contract Amount in excess of% shall require approval of the Procuring Entity
Performance Security	4.2.1	The performance security will be in the form of a [insert either one of "demand guarantee" or "performance bond"] in the amount(s) of [insert related figure(s)] percent of the Accepted Contract Amount and in the same currency(ies) of the Accepted Contract Amount.
Normal working hours Delay damages for the Works	6.5 8.7 & 14.15(b)	Specify % of the Contract Price per day. If Sections are to be used, refer to Table: Summary of Sections below
Maximum amount of delay damages	8.7.1	% of the final Contract Price.
Provisional Sums	13.6. (b)(ii)	[If there are Provisional Sums, insert a percentage for adjustment of Provisional Sums]%
Adjustments for Changes in Cost	13.9	Period "n" applicable to the adjustment multiplier "Pn": [Insert the period if different from one (1) month; if period "n" is one (1) month, insert "not applicable"]

Conditions	Sub-	Data
	Clause	
Total advance payment	14.2.1	% Percentage of the Accepted Contract Amount
		payable in the currencies and proportions in which
		the Accepted Contract Amount is payable
		[Insert number and timing of installments if
		applicable]
Repayment amortization rate of	14.2.5 (b)	%
advance payment		
Percentage of Retention	14.3.2 (c)	%
Limit of Retention Money	14.3.2 (c)	% of the Accepted Contract Amount
Plant and Materials		If Sub-Clause 14.5 applies:
	14.5.3(b)(i)	Plant and Materials for payment Free on Board
		[list].
	14.5.3(c)(i)	Plant and Materials for payment when delivered to
		the Site[<i>list</i>].
Minimum Amount of Interim	14.6.2	% of the Accepted Contract
Payment Certificates		Amount.
Publishing source of commercial	14.8	Specify% rate per month of delayed
interest rates for financial charges		payment.
in case of delayed payment		
Maximum total liability of the	17.6.2	[Select one of the two options below as appropriate]
Contractor to the Procuring Entity		The product of [insert a multiplier
		less or greater than one] times the Accepted
		Contract Amount,
		or
		[insert amount of the maximum total
		liability]
Periods for submission of	18.1.6	[Insert period for submission of evidence of
insurance:		insurance and policy. Period may be from 14 days to
		30days.]
a. evidence of insurance.		days
b. relevant policies		days
Maximum amount of deductibles	18.2.4 (d)	[Insert maximum amount of deductibles]
for insurance of the Procuring		
Entity's risks		
Minimum amount of third-party	18.3.2	[Insert amount of third-party insurance]
insurance		
The place of arbitration	20.7.2	Insert city and Country

SECTION X - CONTRACT FORMS

FORM No. 1 - NOTIFICATION OF INTENTION TO AWARD

FORM NO. 2 – REQUEST FOR REVIEW

FORM No. 3-LETTEROF AWARD

FORM No. 4 - CONTRACT AGREEMENT

FORM No. 5 - PERFORMANCE SECURITY [Option 1 - Unconditional Demand Bank Guarantee]

FORM No. 6- PERFORMANCE SECURITY [Option 2– Performance Bond]

FORM No. 7 - ADVANCE PAYMENT SECURITY

FORM No. 8 - RETENTION MONEY SECURITY

FORM No 1: NOTIFICATION OF INTENTION TOAWARD OF CONTRACT

This Notification of Award shall be sent to each Tenderer that submitted a Tender and was not successful. Send this Notification to the Tenderer's Authorized Representative named in the Tender Information Form on the format below.

FORMAT

1.	For	For the attention of Tenderer's Authorized Representative				
	i)	Name: [insert Authorized Representative's name]				
	ii)	Address: [insert Authorized Representative's Address]				
	iii)	Telephone: [insert Authorized Representative's telephone/fax numbers]				
	iv)	Email Address: [insert Authorized Representative's email address]				
		PORTANT: insert the date that this Notification is transmitted to Tenderers. The Notification must be sent [I Tenderers simultaneously. This means on the same date and as close to the same time as possible.]				
2.	Date	e of transmission: [email] on [date] (local time)				
	This	Notification is sent by (Name and designation)				
3.	Noti	fication of Award				
	i)	Procuring Entity: [insert the name of the ProcuringEntity]				
	ii)	Project: [insert name ofproject]				
	iii)	Contract title: [insert the name of thecontract]				
	iv)	ITT No: [insert ITT reference number from ProcurementPlan]				
		This Notification of Intention to Award (Notification) notifies you of our decision to award the above contract. The transmission of this Notification begins the Standstill Period. During the Standstill Period, you may:				
4.		uest a debriefing in relation to the evaluation of your tender by submitting a Procurement-related aplaint in relation to the decision to award the contracts.				
	a)	The successful tenderers				
	i)	Name of successful Tender				
	ii)	Address of the successful Tender				
	iii)	Contract price of the successful Tender Kenya Shillings				
	(in words					
		b) The reasons for your tender being unsuccessful are as follows:				
		c) OtherTenderers				
		nes of all Tenderers that submitted a Tender. If the Tender's price was evaluated include the evaluated price as as the Tender price as read out.				

SNo	Name of Tender	Tender Price	Tender's evaluated	One Reason Why Not Evaluated
		as read out	price (Note a)	
1				
2				
3				
4				
5				

(Note a) State NE if not evaluated

5. How to request a debriefing

- a) DEADLINE: The dead line to request a debriefing expires at midnight on [insert date] (local time).
- b) You may request a debriefing in relation to the results of the evaluation of your Tender. If you decide to request a debriefing your written request must be made within three (5) Business Days of receipt of this Notification of Intention to Award.
- c) Provide the contract name, reference number, name of the Tenderer, contact details; and address the request for debriefing as follows:
 - i) Attention: [insert full name of person, if applicable]
 - ii) Title/position: [insert title/position]
 - iii) Agency: [insert name of Procuring Entity]
 - iv) Email address: [insert email address]
- d) If your request for a debriefing is received within the 3 Days deadline, we will provide the debriefing within five (3) Business Days of receip tof your request. If we are unable to provide the debriefing within this period, the Standstill Period shall be extended by five (3) Days after the date that the debriefing is provided. If this happens, we will notify you and confirm the date that the extended Standstill Period will end.
- e) The debriefing may be in writing, by phone, video conference call or in person. We shall promptly advise you in writing how the debriefing will take place and confirm the date and time.
- f) If the deadline to request a debriefing has expired, you may still request a debriefing. In this case, we will provide the debriefing as soon as practicable, and normally no later than fifteen (15) Days from the date of publication of the Contract Award Notice.

6. How to make a complaint

- a) Period: Procurement-related Complaint challenging the decision to award shall be submitted by midnight, [insert date] (local time).
- b) Provide the contract name, reference number, name of the Tenderer, contact details; and address the Procurement-related Complaint as follows:
 - i) Attention: [insert full name of person, if applicable]
 - ii) Title/position: [insert title/position]
 - iii) Agency: [insert name of Procuring Entity]
 - iv) Email address: [insert email address]
- c) At this point in the procurement process, you may submit a Procurement-related Complaint challenging the decision to award the contract. You do not need to have requested, or received, a debriefing before making this complaint. Your complaint must be submitted within the Standstill Period and received by us before the Standstill Period ends.
- d) Further information: For more information refer to the Public Procurement and Disposals Act 2015 and its Regulations a vailable from the Website www.ppra.go.ke.

You should read these documents before preparing and submitting your complaint.

- e) There are four essential requirements:
 - i) You must be an 'interested party'. In this case, that means a Tenderer who submitted a Tender in this tendering process and is the recipient of a Notification of Intention to Award.
 - ii) The complaint can only challenge the decision to award the contract.
 - iii) You must submit the complaint within the period stated above.
 - iv) You must include, in your complaint, all of the information required to support your complaint.

7. Standstill Period

- i) DEADLINE: The Standstill Period is due to end at midnight on [insert date] (local time).
- ii) The Standstill Period lasts ten (14) Days after the date of transmission of this Notification of Intention to Award.
- iii) The Standstill Period may be extended as stated in paragraph Section 5(d) above.

If you have any questions regarding this Notification please do not hesitate to contact us. On behalf of the Procuring Entity:

Signature:				
Name:				
Title/position:				
Telephone:				

FORM NO. 2- REQUEST FOR REVIEW

FORM FOR REVIEW (r.203(1))

PUBLIC PROCUREMENT ADMINISTRATIVE REVIEW BOARD
APPLICATION NOOF20
BETWEEN
APPLICANT
AND
RESPONDENT (Procuring Entity)
Request for review of the decision of the
REQUEST FOR REVIEW
I/We,the above named Applicant(s), of address: Physical address
1.
2.
By this memorandum, the Applicant requests the Board for an order/orders that:
1.
2.
SIGNED(Applicant) Dated onday of/20
FOR OFFICIAL USE ONLY Lodged with the Secretary Public Procurement Administrative Review Board onday of20
SIGNED

Board Secretary

FORM NO 3: LETTER OF AWARD

letterhead paper of the Procuring Entity]	
[date]	
To: [name and address of the Contractor]	
This is to notify you that your Tender dated [date] for execution of the [name of the Contract number, as given in the Contract Data] for the Accepted Contract Amount [amoun tin numbers a of currency], as corrected and modified in accordance with the Instructions to Tenderers, is by (name of Procuring Entity).	and words] [name
You are requested to furnish the Performance Security within in accordance with the Conditions of for that purpose, one of the Performance Security Forms included in Section VIII, Contract Forn Document.	_
Authorized Signature:	
Name and Title of Signatory:	
Name of Procuring Entity:	
Attachment: Contract Agreement:	

FORM NO 4: CONTRACT AGREEMENT

тн	TS AC	GREEMENT made the day of	20	hetw	een
)A CI.	of		, betwo	. (hereinafter "the Procuring
Ent	tity"),	of the one part, and		of	(hereinafter
"th	e Con	tractor"), of the other part:			
		AS the Procuring Entity desires that the Work by the Contractor, and has accepted a Tende d the remedying of any defects there in,	ksknownas r by the Contractor	for the execu	should be ution and completion of these
The	e Proc	curing Entity and the Contractor agree as follo	ws:		
1.		nis Agreement words and expressions shall ha Contract documents referred to.	ave the same meaning	igs as are res	spectively assigned to them in
2. The following documents shall be deemed to form and be read and construed as part of this Agreement shall prevail over all other Contract documents.				part of this Agreement. This	
	a)	theNotification of Award			
	b)	the Form of Tender			
	c)	the addenda Nos(if any)			
	d)	the Special Conditions of Contract			
	e)	the General Conditions of Contract;			
	f)	the Specifications			
	g)	the Drawings; and			
	h)	the completed Schedules and any other doc	uments forming par	t of the conti	ract.
3.	In consideration of the payments to be made by the Procuring Entity to the Contractor as specified in thi Agreement, the Contractor here by covenants with the Procuring Entity to execute the Works and to remed defects therein in conformity in all respects with the provisions of the Contract.				
4.	The Procuring Entity here by covenants to pay the Contractor in consideration of the execution and completion of the Works and the remedying of defects there in, the Contract Price or such other sum as may become payable under the provisions of the Contract at the times and in the manner prescribed by the Contract.				
		VITNESS where of the parties here to have ca ys of Kenya on the day, month and year specif		t to be execu	ated in accordance with the
	Sign	neda nd sealed by		((for the Procuring Entity)
	Sigr	ned and sealed by			_(for the Contractor).

FORM NO. 5 - PERFORMANCE SECURITY

[0]	ption 1 - Unconditional Demand Bank Guarantee]	
[Gı	uarantor letterhead]	
Ber	neficiary: [insert name and Address of Procuring Entity]	
Dat	te:[Insert date of issue]	
Gu	parantor: [Insert name and address of place of issue, unless indicated in the letterhead]	
1.	We have been informedthat (hereinafter or	called "the
	We have been informedthat (hereinafter of Contractor") has entered into Contract No dated wit	th (name of
	Procuring Entity) (the Procuring Entity as the Beneficiary), for the exe (hereinafter called "the Contract").	
2.	Furthermore, we understand that, according to the conditions of the Contract, a performance guarante	ee is required.
3.	Atthe request of the Contractor, we as Guarantor, here by irrevocably undertake to pay the Benefician or sums not exceeding in total an amount of (in words), such sum being payable in the proportions of currencies in which the Contract Price is payable, upon receipt by us of the Be complying demand supported by the Beneficiary's statement, whether in the demand it self or in a separate document accompanying or identifying the demand, stating that the Applicant is in breach of its obtained the Contract, without the Beneficiary needing to prove or to show grounds for your demand a specified therein.	e types and eneficiary's rate signed oligation(s)
4.	This guarantee shall expire, no later than the	nd for
5.	The Guarantor agrees to a one-time extension of this guarantee for a period not to exceed [six mo year], inresponse to the Beneficiary's written request for such extension, such request to be present Guarantor before the expiry of the guarantee."	
	[Name of Authorized Official, signature(s) and seals/stamps]	
	Note: All italicized text (including footnotes) is for use in preparing this form and shall be deleted from product.	om the final

¹The Guarantor shall insert an amount representing the percentage of the Accepted Contract Amount specified in the Letter of Acceptance, less provisional sums, if any, and denominated either in the currency of the Contract or a freely convertible currency acceptable to the Beneficiary.

²Insert the date twenty-eight days after the expected completion date as described in GC Clause 11.9. The Procuring Entity should note that in the event of an extension of this date for completion of the Contract, the Procuring Entity would need to request an extension of this guarantee from the Guarantor. Such request must be in writing and must be made prior to the expiration date established in the guarantee.

FORM No. 6- PERFORMANCE SECURITY

[Option 2– Performance Bond]

[Note: Procuring Entities a readvised to use Performance Security – Unconditiona lDemand Bank Guarantee in stead of Performance Bond due to difficulties involved in calling Bond holder to action]

[G	uara	ntor letterhed	ad or SWIFT identifier code	
Be	nefic	eiary: [inse	ertnameandAddressofProcu	ringEntity]
Da	te:		[Insert date of issu	e]
PE	RFC	DRMANCE I	BONDNo.:	
Gu	ıarar	ntor: [Insert	name and address of place	of issue, unless indicated in the letterhead]
1.	Ву	this Bond		as Principal (hereinafter called "the Contractor") and a Surety (hereinafter called
	type the	ount of es and propos	rtions of currencies in which] as Surety (hereinafter called o_] as Obligee (hereinafter called "the Procuring Entity") in the for the payment of which sum well and truly to be made in the ch the Contract Price is payable, the Contractor and the Surety bind rators, successors and assigns, jointly and severally, firmly by these
2.	of_ spe	cifications, ar	,20, for	a written Agreement with the Procuring Entity dated thedayin accordance with the documents, plans, iich to the extent here in provided for, are by reference made part here entract.
3.	per oth Ent	form the said erwise, it shal ity to be, in	d Contract (including any Il remain in full force and ef default under the Contra	Obligation is such that, if the Contractor shall promptly and faithfully amendments thereto), then this obligation shall be null and void; fect. Whenever the Contractor shall be, and declared by the Procuring ct, the Procuring Entity having performed the Procuring Entity's mptly remedy the default, or shall promptly:
	a)	Complete th	ne Contract in accordance v	vith its terms and conditions; or
	b)	the Contract and the Sur Procuring Esuccession sufficient fur including of first paragratotal amount	t in accordance with its ter rety of the lowest response Entity and make a vailable of defaults under the Counds to pay the cost of con- ther costs and damages for uph hereof. The term "Bala	ied tenderers for submission to the Procuring Entity for completing ms and conditions, and upon determination by the Procuring Entity ive Tenderers, arrange for a Contract between such Tenderer, and as work progresses (even though there should be a default or a nitract or Contracts of completion arranged under this paragraph) impletion less the Balance of the Contract Price; but not exceeding, which the Surety may be liable hereunder, the amount set forth in the nice of the Contract Price," as used in this paragraph, shall mean the tity to Contractor under the Contract, less the amount properly paid
	c)	•	•	equired by Procuring Entity to complete the Contract in accordance al not exceeding the amount of this Bond.
4.	The	Surety shall	not be liable for a greater s	oum than the specified penalty of this Bond.
5.	Tak oth	ing-Over Ce	rtificate. No right of action s ocuring Entity named here	before the expiration of one year from the date of the issuing of the shall accrue on this Bond to or for the use of any person or corporation in or the heirs, executors, administrators, successors, and assigns of
6.		se presents to		ere unto set his hand and affixed his seal, and the Surety has caused te seal duly at tested by the signature of his legal representative, this20

SIGNED ON	on behalf of	
By	in the capacity of	
Inthepresenceof		
SIGNED ON	on behalf of	
Ву	in the capacity of	
Inthepresence of		

FORM NO. 7 - ADVANCE PAYMENT SECURITY

_	emand Bank Guarantee] uarantor letterhead]
_	neficiary:[Insert name and Address of ProcuringEntity]
Da	te:[Insert date of issue]
AD	OVANCE PAYMENT GUARANTEE No.: [Insert guarantee reference number]
Gu	arantor: [Insert name and address of place of issue, unless indicated in the letterhead]
1.	We have been informed that (hereinafter called "the Contractor") has entered into Contract No dated with the Beneficiary, for the execution of (hereinafter called" the Contract").
2.	Furthermore, we understand that, according to the conditions of the Contract, an advance payment in the sum(in words) is to be made against an advance payment guarantee
3.	At the request of the Contractor, we as Guarantor, here by irrevocably undertake to pay the Beneficiary any sum or sums not exceeding in total an amount of
	b) Has failed to repay the advance payment in accordance with the Contract conditions, specifying the amount which the Applicant has failed to repay.
4.	A demand under this guarantee may be presented as from the presentation to the Guarantor of a certificate from the Beneficiary's bank stating that the advance payment referred to above has been credited to the Contractor on its account numberat
5.	The maximum amount of this guarantee shall be progressively reduced by the amount of the advance payment repaid by the Contractor as specified in copies of interim statements or payment certificates which shall be presented to us. This guarantee shall expire, at the latest, upon our receipt of a copy of the interim payment certificate indicating that ninety (90) percent of the Accepted Contract Amount, less provisional sums, has been certified for payment, oronthe
6.	The Guarantor agrees to a one-time extension of this guarantee for a period not to exceed [six months] [one year], in response to the Beneficiary's written request for such extension, such request to be presented to the Guarantor before the expiry of the guarantee.
	[Name of Authorized Official, signature(s) and seals/stamps]
	Note: All italicized text (including footnotes) is for use in preparing this form and shall be deleted from the final product.

¹The Guarantor shall insert an amount representing the amount of the advance payment and denominated either in the currency of the advance paymen tas specified in the Contract.

²Insert the expected expiration date of the Time for Completion. The Procuring Entity should note that in the event of an extension of the time for completion of the Contract, the Procuring Entity would need to request an extension of this guarantee from the Guarantor. Such request must be in writing and must be made prior to the expiration date established in the guarantee.

FORM NO. 8 - RETENTION MONEY SECURITY

[D	emand Bank Guarantee]
[G	Guarantor letterhead]
Be	eneficiary:[Insert name and Address of Procuring Entity]
Da	nte:[Insert date of issue]
Ad	lvance payment guarantee no. [Insert guarantee reference number]
Gı	parantor: [Insert name and address of place of issue, unless indicated in the letterhead]
1.	We have been informed that
2.	Furthermore, we understand that, according to the conditions of the Contract, the Beneficiary retains moneys upto the limit set forth in the Contract ("the Retention Money"), and that when the Taking-Over Certificate has been issued under the Contract and the first half of the Retention Money has been certified for payment, and payment of [insert the second half of the Retention Money] is to be made against a Retention Money guarantee.
3.	At the request of the Contractor, we, as Guarantor, hereby irrevocably undertake to pay the Beneficiary any sum or sums not exceeding in total an amount of <code>[insert amount in figures] ([insert amount in words])^l upon receipt by us of the Beneficiary's complying demands upported by the Beneficiary's statement, whether in the demand itself or in a separate signed document accompanying or identifyingthedemand, stating that the Contractor is in breach of its obligation(s) under the Contract, without your needing to prove or showgrounds for your demand or the sum specified there in.</code>
4.	A demand under this guarantee may be presented as from the presentation to the Guarantor of a certificate from the Beneficiary's bank stating that the second half of the Retention Money as referred to above has been credited to the Contractor on its account numberat [insert name and address of Applicant's bank].
5.	This guarantee shall expire no later than the
6.	The Guarantor agrees to a one-time extension of this guarantee for a period not to exceed [six months] [one year], in response to the Beneficiary's written request for such extension, such request to be presented to the Guarantor before the expiry of the guarantee.
	[Name of Authorized Official, signature(s) and seals/stamps]
	Note: All italicized text (including footnotes) is for use in preparing this form and shall be deleted from the final product.

¹The Guarantor shall insert an amount representing the amount of the second half of the Retention Money.

²Insert a date that is twenty-eight days after the expiry of retention period after the actua lcompletion date of the contract. The Procuring Entity should note that in the event of an extension of this date for completion of the Contract, the Procuring Entity would need to request an extension of this guarantee from the Guarantor. Such request must be in writing and must be made prior to the expiration date established in the guarantee.

FORM NO. 9 BENEFICIAL OWNERSHIP DISCLOSURE FORM

(Amended and issued pursuant to PPRA CIRCULAR No. 02/2022)

INSTRUCTIONS TO TENDERERS: DELETE THIS BOX ONCE YOU HAVE COMPLETED THE FORM

This Beneficial Ownership Disclosure Form ("Form") is to be completed by the successful tenderer pursuant to Regulation 13 (2A) and 13 (6) of the Companies (Beneficial Ownership Information) Regulations, 2020. In case of joint venture, the tenderer must submit a separate Form for each member. The beneficial ownership information to be submitted in this Form shall be current as of the date of its submission.

For the purposes of this Form, a Beneficial Owner of a Tenderer is any natural person who ultimately owns or controls the legal person (tenderer) or arrangements or a natural person on whose behalf a transaction is conducted, and includes those persons who exercise ultimate effective control over a legal person (Tenderer) or arrangement.

Tender Reference No.:	[insert identification no]			
Name of the Tender Title/Description:	[insert name of the assignment] to:			
[insert comp	plete name of Procuring Entity]			
In response to the requirement in your notification additional information on beneficial ownership:options that are not applicable]	of award dated[insert date of notification of award] to furnish[select one option as applicable and delete the			

I) We here by provide the following beneficial ownership information.

Details of Beneficial ownership

	Details of all Beneficial Owners	% of shares a person holds in the company Directly or indirectly	% of voting rights a person holds in the company	Whether a person directly or indirectly holds a right to appoint or remove a member of the board of directors of the company or an equivalent governing body of the Tenderer (Yes / No)	Whether a person directly or indirectly exercises significant influence or control over the Company (tenderer) (Yes / No)
	Full Name	Directly % of shares Indirectly % of shares	% of voting rights Indirectly	1. Having the right to appoint a majority of	1. Exercises significant influence or control
1.	National identity card number or Passport number			the board of the directors or an equivalent governing	over the Company body of the Company (tenderer)
	Personal Identification Number (where applicable)				
	Nationality				directly or
	Date of birth [dd/mm/yyyy]			Direct	indirectly? Direct
	Postal address			Indirect	
	Residential address			indirect	Indirect
	Telephone number				
	Email address				
	Occupation or profession				

	Details of all Beneficial Owners	% of shares a person holds in the company Directly or indirectly	% of voting rights a person holds in the company	Whether a person directly or indirectly holds a right to appoint or remove a member of the board of directors of the company or an equivalent governing body of the Tenderer (Yes / No)	Whether a person directly or indirectly exercises significant influence or control over the Company (tenderer) (Yes / No)
2.	Full Name National identity card number or Passport number Personal Identification Number (where applicable) Nationality(ies) Date of birth [dd/mm/yyyy] Postal address Residential address Telephone number Email address	Directly % of shares Indirectly % of shares	Directly % of voting rights Indirectly % of voting rights	1. Having the right to appoint a majority of the board of the directors or an equivalent governing body of the Tenderer: YesNo 2. Is this right held directly or indirectly?: Direct	1. Exercises significant influence or control over the Company body of the Company (tenderer) YesNo 2. Is this influence or control exercised directly or indirectly? Direct
	Occupation or profession				
			Ī		
3.					
e.t .c					

- II) Am fully aware that beneficial ownership information above shall be reported to the Public Procurement Regulatory Authority together with other details in relation to contract awards and shall be maintained in the Government Portal, published and made publicly available pursuant to Regulation 13(5) of the Companies (Beneficial Ownership Information) Regulations, 2020.(Notwithstanding this paragraph Personally Identifiable Information in line with the Data Protection Act shall not be published or made public). Note that Personally Identifiable Information (PII) is defined as any information that can be used to distinguish one person from another and can be used to deanonymize previously anonymous data. This information includes National identity card number or Passport number, Personal Identification Number, Date of birth, Residential address, email address and Telephone number.
- III) In determining who meets the threshold of who a beneficial owner is, the Tenderer must consider a natural person who in relation to the company:
 - (a) holds at least ten percent of the issued shares in the company either directly or indirectly;
 - (b) exercises at least ten percent of the voting rights in the company either directly or indirectly;
 - (c) holds a right, directly or indirectly, to appoint or remove a director of the company; or
 - (d) exercises significant influence or control, directly or indirectly, over the company.
- IV) What is stated to herein above is true to the best of my knowledge, information and belief.

Name of the Tenderer:*[insert complete name of the Tenderer]
Name of the person duly authorized to sign the Tender on behalf of the Tenderer: ** [insert complete name of person
duly authorized to sign the Tender]
Designation of the person signing the Tender: [insert complete title of the person signing the Tender]
Signature of the person named above:[insert signature of person whose name and capacity are shown
above]
Date this[insert date of signing] day of[Insert month], [insert year]

Bidder Official Stamp

